



PHONICS FOR LENGTH STATES IN THE PHONICS FOR LENGTH STATES FOR LEN









Brighter Child® Carson Dellosa Education Greensboro, North Carolina

Brighter Child® Carson Dellosa Education PO Box 35665 Greensboro, NC 27425 USA

© 2019 Carson Dellosa Education. Except as permitted under the United States Copyright Act, no part of this publication may be reproduced, stored, or distributed in any form or by any means (mechanically, electronically, recording, etc.) without the prior written consent of Carson Dellosa Education. Brighter Child® is an imprint of Carson Dellosa Education.


The Sound of b

B makes the sound you hear in boy. Circle each picture that begins with the sound of b.




The Sound of c

The sound of c can be hard as in car, or soft as in cent. Circle each word that begins with the hard c sound. Underline each word that begins with the soft c sound.



The Sound of d

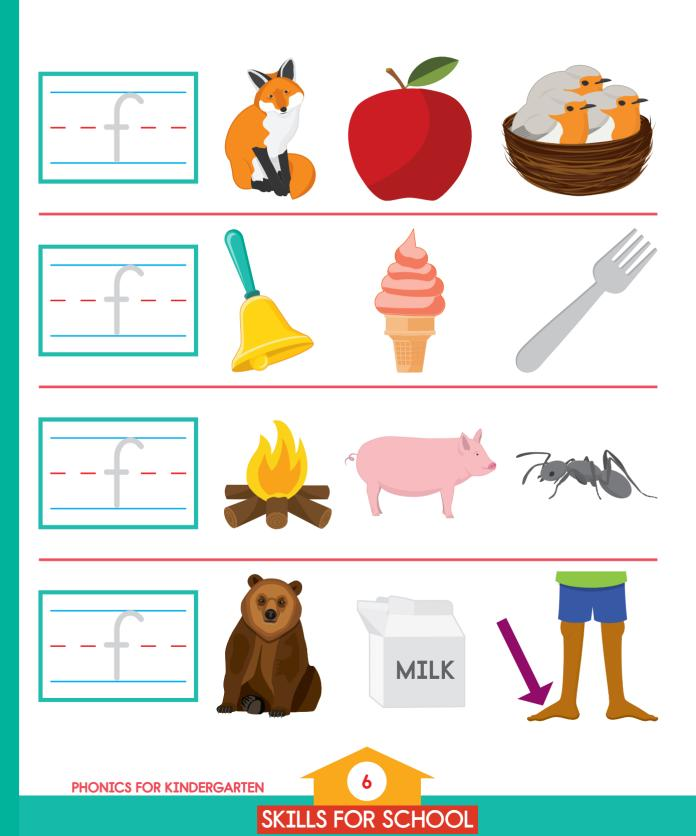
D makes the sound you hear in deer. Color the pictures that begin with the sound of d.



SKILLS FOR SCHOOL


The Sound of f

F makes the sound you hear in fan. Trace each letter f. Circle the picture in each row that begins with the sound of f.




The Sound of g

The sound of g can be hard like in goose, or soft like in gym. Circle each word that begins with the hard g sound. Underline each word that begins with the soft g sound.




The Sound of h

H makes the sound you hear in horse.
Write the letter h to complete each word.



The Sound of j


J makes the sound you hear in juice.
Color the pictures that begin with the sound of j.



SKILLS FOR SCHOOL


The Sound of k

K makes the sound you hear in koala. Circle each picture that begins with the sound of k.



The Sound of I

L makes the sound you hear in luck. Trace each letter I. Circle the picture in each row that begins with the sound of I.



The Sound of m

M makes the sound you hear in mouse. Write the letter m to complete each word with the sound of m.



The Sound of n

N makes the sound you hear in nest. Draw a line from the nest to each picture that begins with the sound of n.



The Sound of p

P makes the sound you hear in pig.
Color the pictures that begin with the sound of p.



The Sound of q

Qu makes the sound you hear in question. Draw a line from the question mark to each picture that begins with the sound of qu.



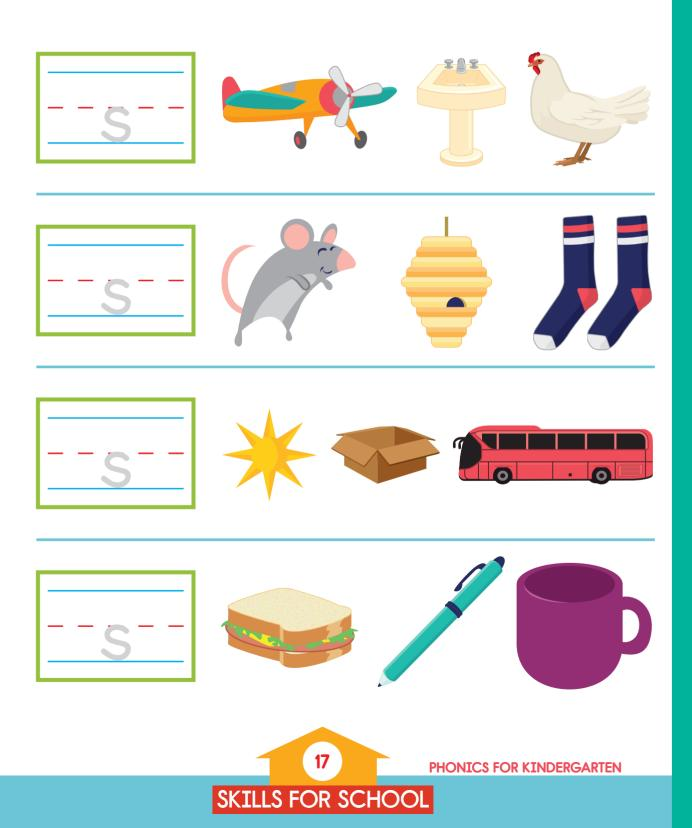
The Sound of r

R makes the sound you hear in ruler. Write the letter r to complete each word with the sound of r.



The Sound of s

S makes the sound you hear in sail. Trace each letter s. Circle the picture in each row that begins with the sound of s.



The Sound of t

T makes the sound you hear in tooth. Circle each picture that begins with the sound of t.




The Sound of v

V makes the sound you hear in van. Draw a line from the van to each picture that begins with the sound of v.



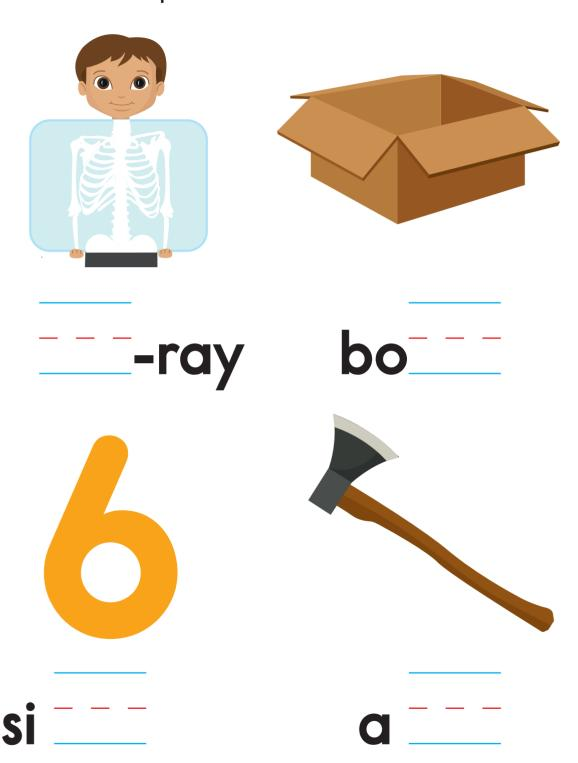
The Sound of w

W makes the sound you hear in walk. Circle each picture that begins with the sound of w.



The Sound of x

X makes the sound you hear in x-ray. Write the letter x to complete each word with the sound of x.



The Sound of y

Y makes the sound you hear in yes. Circle each picture that begins with the sound of y.



The Sound of z


Z makes the sound you hear in zoo. Write the letter z to complete each word with the sound of z.





___ipper







ero

____00

Consonant Review

Draw a line to match the pictures with the same beginning sound.





The Sound of Long a

The long a sound is the sound you hear at the beginning of acorn and in the middle of rake. Circle the pictures that have the long a sound.



25 PHONICS FOR KINDERGARTEN
SKILLS FOR SCHOOL

The Sound of Short a

The short a sound is the sound you hear at the beginning of apple and in the middle of ham. Circle each picture that has a short a sound.



The Sound of Long e

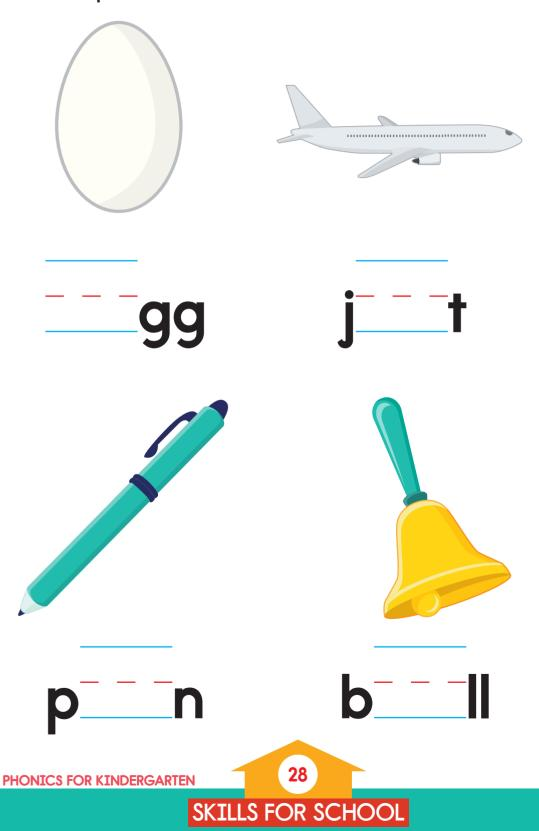
The long e sound is the sound you hear at the beginning of eraser and in the middle of sea. Draw a line from the e to each picture that has the long e sound.



SKILLS FOR SCHOOL


The Sound of Short e

The short e sound is the sound you hear at the beginning of elephant and in the middle of get. Write the letter e to complete each word with the short e sound.



The Sound of Long i

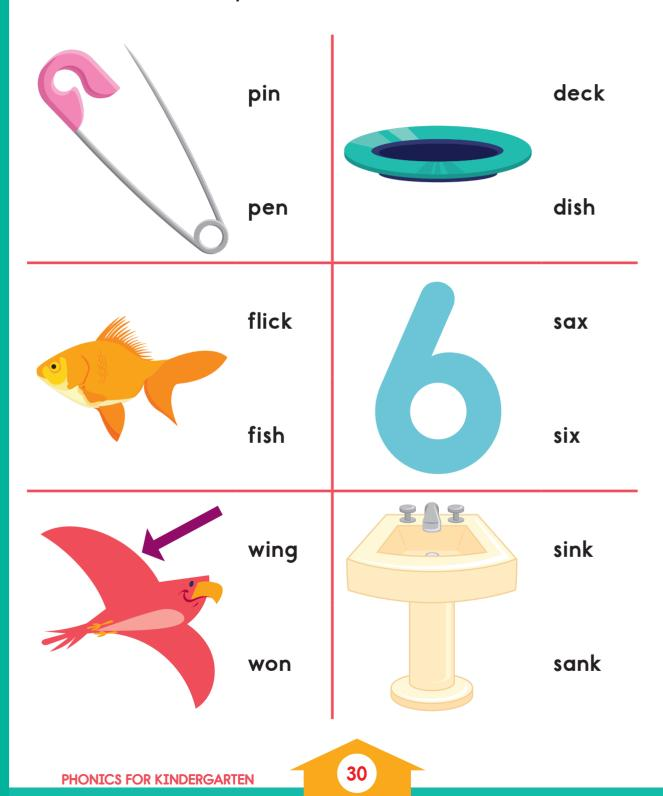
The long i sound is the sound you hear at the beginning of idea and in the middle of pie. Draw a line from the i to each picture that has the long i sound.



PHONICS FOR KINDERGARTEN
SKILLS FOR SCHOOL

The Sound of Short i

The short i sound is the sound you hear at the beginning of igloo and in the middle of fit. Circle the word that correctly names the picture with the short i sound.




SKILLS FOR SCHOOL

The Sound of Long o

The long o sound is the sound you hear at the beginning of oatmeal and in the middle of road. Write the letter o to complete each word with the long o sound.



b___at



g__at




c at



b___ne

The Sound of Short o

The short o sound is the sound you hear at the beginning of otter and in the middle of jog. Circle each picture that has a short o sound.



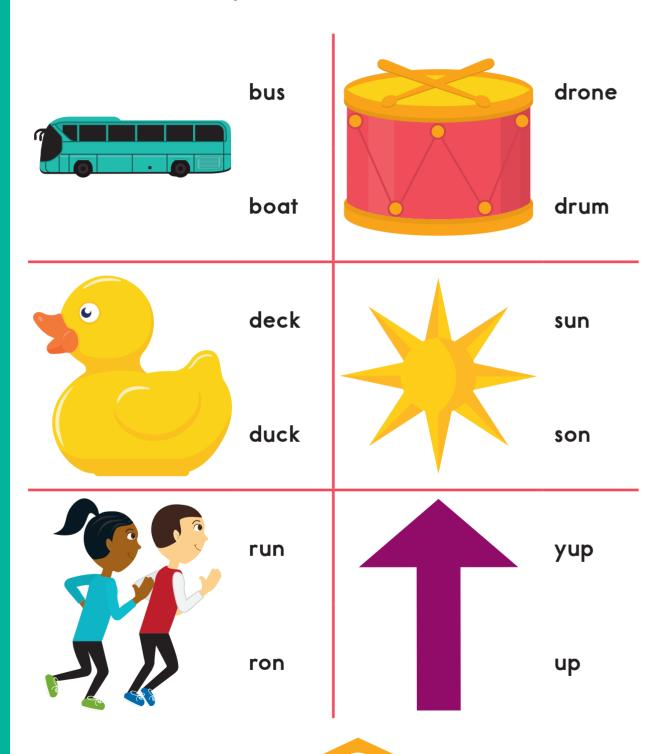
The Sound of Long u

The long u sound is the sound you hear at the beginning of ukulele and in the middle of blue. Draw a line from the u to each picture that has the long u sound.



The Sound of Short u

The short u sound is the sound you hear at the beginning of under and in the middle of cup. Circle the word that correctly names the picture with the short u sound.



Vowel Review

Circle the picture that has the same vowel sound as the first picture in each row.



The bl Blend

The bl blend makes the sound you hear in blow.
Underline the bl blend in each word.






block







blue


blanket

The br Blend

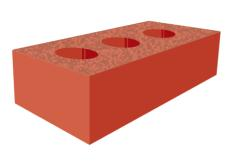
The br blend makes the sound you hear in broke.
Write the br blend to complete each word.



oom



ead



___ick



own

The cl Blend

The cl blend makes the sound you hear in clap. Circle each picture that begins with the cl blend.



The cr Blend

The cr blend makes the sound you hear in crawl.

Draw a line from the cr to each picture that has the cr blend.



The dr Blend

The dr blend makes the sound you hear in dry.
Underline the dr blend in each word.





dragon

drum





dress


draw

PHONICS FOR KINDERGARTEN



The fr Blend

The fr blend makes the sound you hear in free.
Write the fr blend to complete each word.




41

PHONICS FOR KINDERGARTEN

The fl Blend

The fl blend makes the sound you hear in flip. Circle each picture that begins with the fl blend.



The gl Blend

The gl blend makes the sound you hear in glow.

Draw a line from the gl to each picture that has the gl blend.



The gr Blend

The gr blend makes the sound you hear in grow.
Underline the gr blend in each word.





grape







green

grill

PHONICS FOR KINDERGARTEN



SKILLS FOR SCHOOL

The sl Blend

The sl blend makes the sound you hear in slow.
Underline the sl blend in each word.



SKILLS FOR SCHOOL

The sn Blend

The sn blend makes the sound you hear in snap. Write the sn blend to complete each word.



The sp Blend

The sp blend makes the sound you hear in speak.
Write the sp blend to complete each word.



oon



- - -**i**




___ider



ace

The st Blend

The st blend makes the sound you hear in start. Circle the word that correctly names the picture with the st blend.



The sw Blend

The sw blend makes the sound you hear in sweep. Circle each picture that begins with the sw blend.



The tr Blend

The tr blend makes the sound you hear in trip. Draw a line from the tr to each picture that has the tr blend.




The ch Digraph

The ch digraph makes the sound you hear in chill. Write the ch digraph to complete each word.



___air



___ild




eese



___icken


The sh Digraph

The sh digraph makes the sound you hear in share.
Underline the sh digraph in each word.



fish

shell



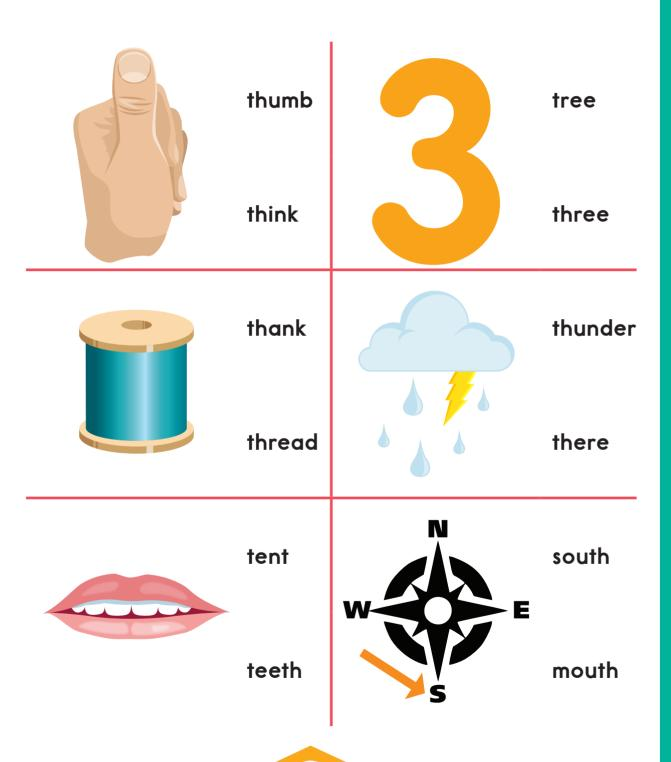
sheep



ship

The th Digraph

The th digraph makes the sound you hear in the. Circle the word that correctly names the picture with the th digraph.



The wh Digraph

The wh digraph makes the sound you hear in why. Draw a line from the wh to each picture that has the wh digraph.





Blends and Digraph Review

Say the name of each picture. Circle the blend or digraph you hear.

cl	cr	kl
fl	fr	fa
gr	gl	ge
sh	sl	st
kh	ch	cl
wa	wi	wh









Page 3

Page 4

Page 5










Page 6

Page 7

Page 8







Page 9

Page 10


Page 11









Page 13



Page 14







Page 15

Page 16

The Sound of v


Page 17








Page 19 Page 20










Page 21

Page 22

Page 23








Page 24

Page 25

Page 26








Page 28



Page 29




Page 30




Page 31



Page 32







Page 33

Page 34

Page 35









Page 36

Page 37

Page 38







Page 39

Page 40


Page 41







Page 43



Page 44








Page 45

Page 46

Page 47







Page 48

Page 49

Page 50








Page 51

Page 52

Page 53



Page 54



Page 55



Phonics for Kindergarten focuses on giving kids the tools essential for beginning readers. Your child will learn:

- Beginning consonant sounds
- Long and short vowel sounds
- Beginning blends and digraphs

Learning Skills for School has never been simpler with this colorful and easy-to-follow series. Each book focuses on different early learning skills, allowing you to choose the book that best fits your child's needs. These extra practice pages feature bright and fun activities that ensure your child will gain confidence as they excel in school.

This series also includes fun stickers help you motivate and reward your child!



carsondellosa.com