INCREDIBLE ENGLISH

Activity Book





Peter Redpath
Sarah Phillips

OXFORD

OXFORD

UNIVERSITY PRESS

Great Clarendon Street, Oxford 0x2 6pp

Oxford University Press is a department of the University of Oxford. It furthers the University's objective of excellence in research, scholarship, and education by publishing worldwide in

Oxford New York

Auckland Cape Town Dar es Salaam Hong Kong Karachi Kuala Lumpur Madrid Melbourne Mexico City Nairobi New Delhi Shanghai Taipei Toronto

With offices in

Argentina Austria Brazil Chile Czech Republic France Greece Guatemala Hungary Italy Japan Poland Portugal Singapore South Korea Switzerland Thailand Turkey Ukraine Vietnam

OXFORD and OXFORD ENGLISH are registered trade marks of Oxford University Press in the UK and in certain other countries

© Oxford University Press 2007

The moral rights of the author have been asserted Database right Oxford University Press (maker) First published 2007 2012 2011 2010 2009 2008 10 9 8 7 6 5 4 3 2

No unauthorized photocopying

All rights reserved. No part of this publication may be reproduced, stored in a retrieval system, or transmitted, in any form or by any means, without the prior permission in writing of Oxford University Press, or as expressly permitted by law, or under terms agreed with the appropriate reprographics rights organization. Enquiries concerning reproduction outside the scope of the above should be sent to the ELT Rights Department, Oxford University Press, at the address above

You must not circulate this book in any other binding or cover and you must impose this same condition on any acquirer

Any websites referred to in this publication are in the public domain and their addresses are provided by Oxford University Press for information only. Oxford University Press disclaims any responsibility for the content

ISBN: 978 0 19 444016 5

Printed in China

ACKNOWLEDGEMENTS

Illustrations by: Kathy Baxendale pp 20, 21, 75, 80, 94; Adrian Barclay pp 10, 11, 30, 33, 40, 41, 71, 81, 90, 91; Garry Parsons (songs) pp 10, 20, 30, 40, 50, 60, 70, 80, 90; Mark Ruffle p 96; Jo Taylor/Sylvie Poggio pp 13, 15, 16, 17, 24, 25, 26, 27, 29, 31, 33, 35, 36, 37, 43, 55, 56, 57, 60, 65, 73, 76, 87, 95; Matt Ward/Beehive Illustration pp 4, 6, 7, 8, 9, 14, 17, 18, 23, 24, 26, 27, 34, 38, 39, 44, 46, 47, 48, 53, 54, 55, 58, 63, 64, 66, 67, 68, 69, 74, 75, 77, 78, 79, 83, 84, 85, 86, 88, 89; Dave Whammond/Three in a Box pp 12, 22, 32, 42, 45, 50, 51, 52, 59, 62, 72, 82, 92.

Commissioned photography by: Gareth Boden pp 30, 31.

The Publishers would like to thank the following for their permission to reproduce photographs and other copyright material: Ardea pp 61 (peregrine falcon/John Daniels), 81 (Atlantic cod/Pat Morris), (pike/Brian Bevan), (stingray/Valerie Taylor), (brown trout/Pat Morris); Alamy pp 41 (Venus flytrap/Renee Morris). (edelweiss/Paroli Galperti), (fungus/John Martin), 48 (tiger/Imagebroker), (panda/Robert Pickett), 61 (Maglev train/Kevin Foy), (fighter plane/Transtock Inc), 70 (pyramid/Rolf Richardson), (pharaoh/Bygonetimes), (mummy/ EddyButtarellie/CuboImages srl), 95 (snowmobile Alaska/Brian and Cherry Alexander), 96 (boy Turkey/Rebecca Erol), (girl Thailand/Cris Haigh); Corbis pp 70 (A god Khnum/Sandro Vannini), (Goddess Nephthys/Dallas and John Heaton/Free Agents Ltd): 91 (man making semaphore/Bettmann), (mirrors used to signal/Hulton Deutsch); Getty Images pp 61 (man running/Brad Wilson), 91 (Morse code operator/Meyer Pfund/Hulton Archive), 96 (boy Alaska/Frank Herholdt), (girl New Zealand/Seth Joel); Lonely Planet Images p 95 (NZ School bus/Jon Davison); Mary Evans Picture Library p 91 (Native Americans and smoke signals); Oxford Scientific Films pp 41 (strawberries/ Botanica), 61 (mouse/Ifa Bilder team Gmbh), (bee/Paulo De Oliveira); OUP p 61 (cat).

INCREDIBLE ENGLISH

Activity Book

4

	Playing outdoors	4
2	Art	14
3	Health	24
4	On the farm	34
5	Animal life	44
6	Safety	54
7	At school	64
8	Underwater life	74
9	Technology	84
	Children around the world	94

Peter Redpath Sarah Phillips



1 Playing outdoors

1 climb	2 row	3 skateboo	ard 4 f
5 waterski	6 sail	7 rollerblade	8 play hide and se
	Activities with water	Activities without water	
en and mate	ch. →)) 1.3	-1	
What	can you do?		
	20		
	3		3 60

3 Read and correct Archie's notes.

My week

Monday: go waterskiing or play tenris

Tuesday: go rollerblading or play football

Wednesday: go rowing or go climbing

Thursday: play basketball or play temis

Friday: go skateboarding or go swimming

Saturday: go fishing or go sailing

Sunday: play basketball or go rowing

THE INCREDIBLE ADVENTURE CAMP

Hello kids,

Welcome to the Incredible Adventure camp!
There are lots of things to do.
You can play football on Monday or you can

You can play football on Monday or you can go waterskiing. You can go swimming on Tuesday and Friday. On Tuesday you can also go rollerblading. You can go sailing and climbing on Wednesday, and on Thursday you can play tennis or football. Friday is a big day! We have a swimming competition! On Saturday you can go fishing or skateboarding. On Sunday you can go rowing on the lake.

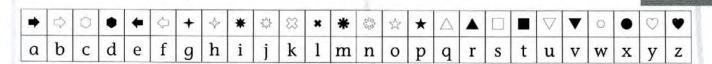
Have a good time!

Mr B Busy

The Activities Director

4 Write.

spelling



Go

swimming

▲☆ ← ▲ ◇ * → ● * ◎ +**

Play

■ **←** ₹% ₹% ***** □

D + [8 + [D + * *



I want to

play tennis

go swimming

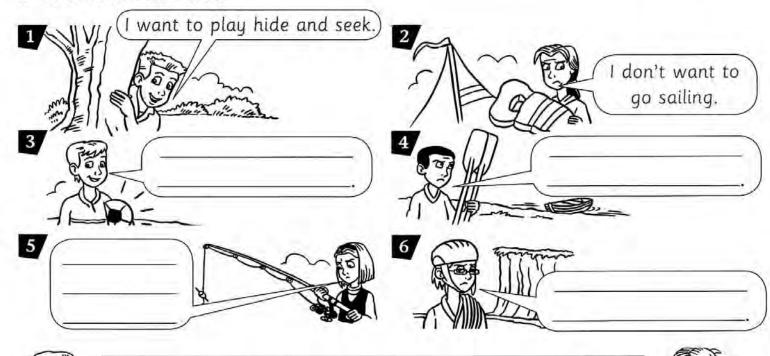
I don't want to

go fishing

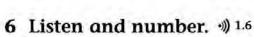
play basketball




5 Write the sentences.



Let's



Let's



7 Look and write.


Let's go sailing! Let's go waterskiing! Great idea! Let's go rollerblading! No thanks, I don't want to go ... Let's go climbing! Let's go sailing! Great idea! 3 8 You're at the Incredible Adventure Camp! Write a dialogue.

9 Listen to the story again. 1) 1.4


10 Write the words in groups.

play hide a	nd seek	six o'clock	brilliant!
go fishing	fantastic!	play tennis	nine o'clock
Great!	five o	'clock	go swimming

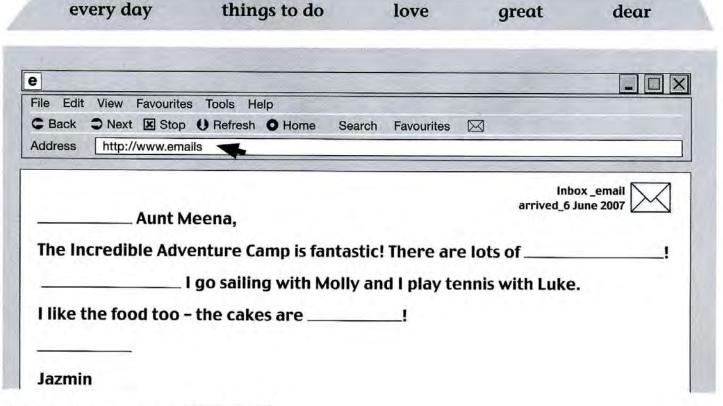
11 Choose words and complete the playscript. Act.



12 Read and order the sentences.

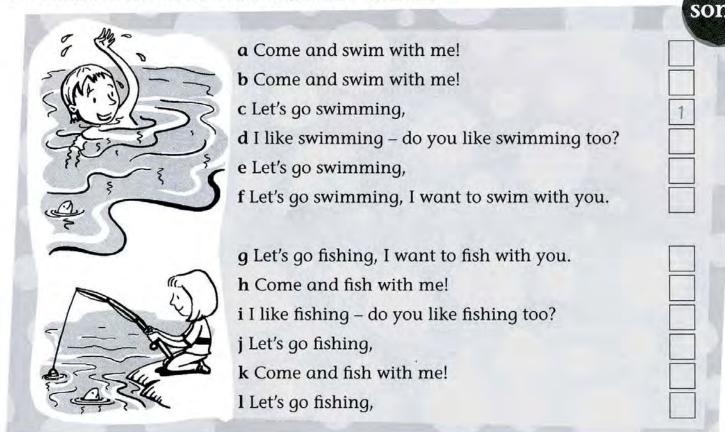


13 Read and complete.



14 Write an email. PMB page 7


15 Number the lines. Then listen and check. 1) 1.7



The water cycle __

16 Label the picture.

rain clouds the sun the sea water vapour river snow



. The weather _

17 Write the words.

It's sunny.

It's cloudy.

It's windy.

It's raining.

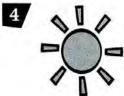
It's snowing.

It's foggy.

It's stormy.







FOG






18 Read and write.



It's	in Belfast.
In	it's cloudy.
It's	in Manchester
and in Cardiff it	.'s
The weather isn	't very nice in
Edinburgh. It's _	<u> </u>
But in	it's a beautiful
day and it's	

19 Say. Write the words in the correct box.



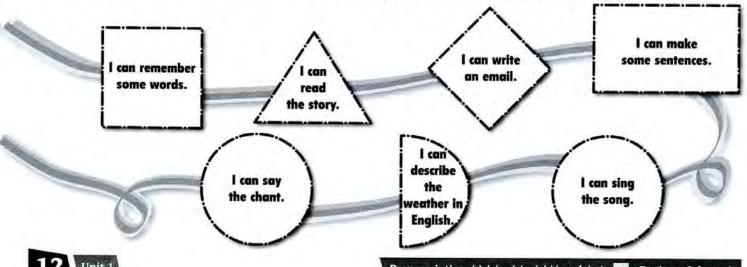
20 Find the words.

snow slide swimming swing sleep scooter sticker snake stand skiing

S	p	d	1	j	e	v	С	a	s
c	n	f	a	v	s	q	z	n	t
s	1	a	0	s	w	i	n	9	i
S	t	m	P	9	i	х	i	s	С
n	k	a	t	(e)	m	r	у	С	k
o	s	i	n	f	m	t	s	0	e
W	j	f	i	d	i	u	1	0	r
m	a	t	k	n	n	h	e	t	k
S	1	i	d	е	9	1	e	e	h
l	p	х	f	d	С	b	p	r	a

snake	-
	-
	1

21 Look at the unit again. What can you do? Think and colour.



Show what you know!

1 Write. Find the letters and find the mystery word.

cake run mouse fish pen sail banana kite climb parrot

The fifth letter is in



and in



_cl(i)mb __f(i)sh

The second letter is in



and in



The sixth letter is in



and in



The first letter is in



and in



The third and fourth letters are in



and in



Tony

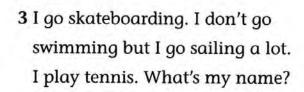
What's the word? ____ __ __ __ __ _ _ _ i__ ___

2 Look and read. Write the names.

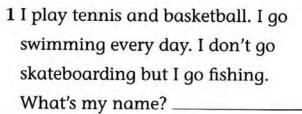




Nick



Nadia




- 2 I play tennis and I go swimming.
 I go climbing a lot but I don't go
 skateboarding. I go sailing a lot.
 What's my name?
- 4 I go skateboarding and swimming a lot. I don't play tennis. I go fishing a lot. What's my name?

2 Art

1 Number the pictures. Then write.

1 pirate	2 astronaut	3 policeman	4 scientist	5 actor
6 pilot	7 doctor	8 artist	9 fire	fighter
	Wears a uniform	Doesn't wear a uniform		
			_ 71A	
(1)		-		

2 Listen and draw the route. 1) 1.15



3 Look and write.

1 He's in front of the doctor.

astronaut

2 She's next to the policeman.

3 She's behind the astronaut.

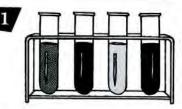
4 He's next to the door.

5 He's between the astronaut and the pirate.

6 He's behind the firefighter and next to the actor.

4 Make the words.





setciistn



tireap



stairt



nsatrutao



efirhtgfier



mpnlieaco




get up at six o'clock

She

goes to bed at eight o'clock




5 True or false? Read and tick ✓ or cross X.



Jake gets up at seven o'clock. At eight o'clock he has breakfast and then he goes to school at nine o'clock. He has lunch at two o'clock and then he goes home at four o'clock. He goes to bed at 9.30.

6 Write and draw the times.

They have dinner at six o'clock get up at eight o'clock We have breakfast at nine o'clock go rowing at eleven o'clock



0
All 7
gara a
WI ST
VIV.

She always goes to school at nine o'clock .

He usually gets up early .

late

goes to bed



7 Listen and tick ✓. → 1.18

He

never



•))) 1.18	always	usually	never
Get up at 6 o'clock	1		
Have breakfast at seven o'clock			
Go to work at eight o'clock			
Have lunch at one o'clock			
Go to bed at ten o'clock			

Read and tick ✓.

I never get up early. I never have breakfast, I don't like breakfast. I usually go to work at 10 o'clock. I always have lunch at 3 o'clock.



	always	usually	never
Get up early			
Have breakfast			
Go to work at ten o'clock			
Have lunch at three o'clock			

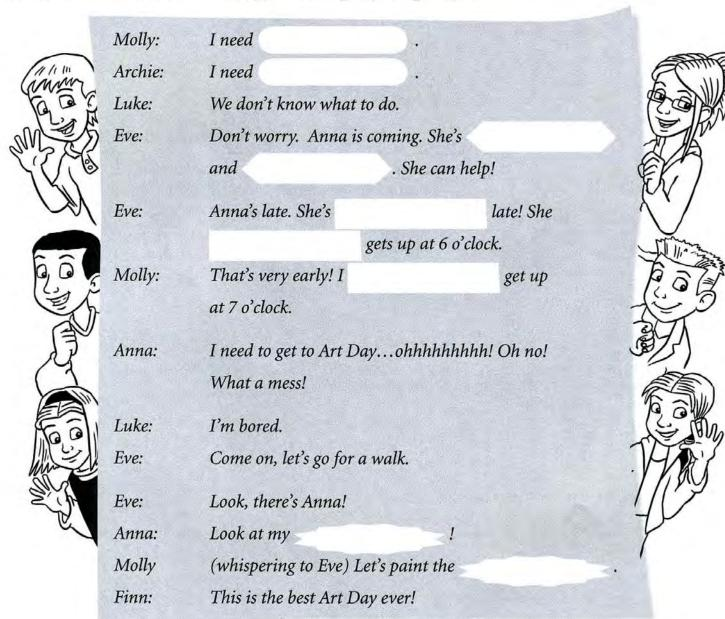
8 Write your daily routine.

9 Listen to the story again. 1) 1.16

10 Write the words in groups.

a teacher never van a brush an actor some paint an artist always bike	usually	a pencil	a dancer	a pe	en car
some paint an artist always bike	a teacher	never	van	a brush	an actor
	some paint	an artist	alway	S	bike

11 Choose words and complete the playscript. Act.





What?	Basketball Club	
What day?		
What time?		
What should you bring?		

13 Write 2 notices. PMB page 12

14 Read and correct. Then listen and check. 1) 1.19





pictures

- 1 We love painting houses,
- 2 Red, yellow, pink and green,
- 3 We're good at drawing pictures,
- 4 But not so good at staying green!
- 5 Andy's got blue feathers,
- 6 Jenny's nose is green,
- 7 Let's tidy up and wash our feet,
- 8 Then we can have our breakfast!







Drawing with a grid -

15 Write the words.

533m high stairs restaurant lift tower

Drawing with a grid _

16 Look and write.

It's in Italy.

It's 98m high.


It's in France.

It's in Poland.

It's 55m high.

It's 329m high. It's in England.




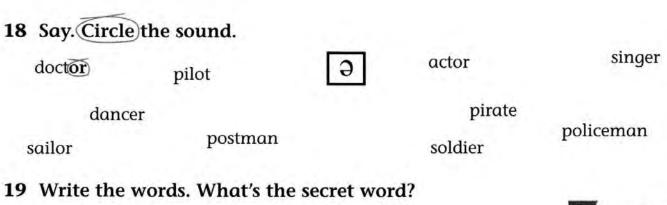


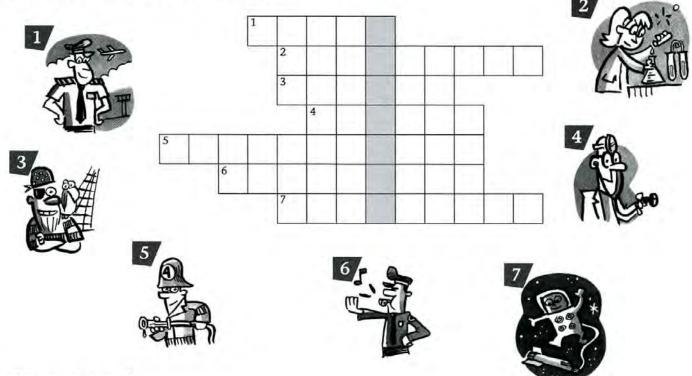




17 Copy the grid. Then draw.

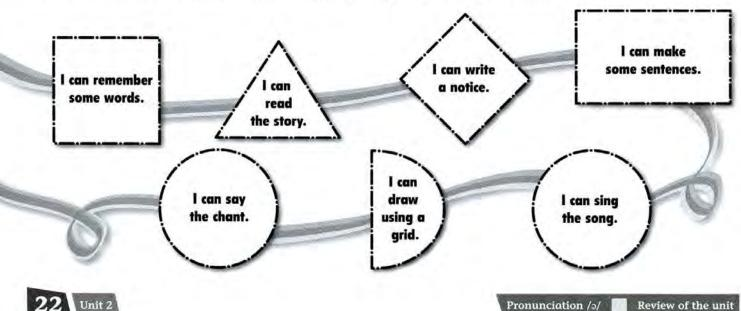






The secret word is _

20 Look at the unit again. What can you do? Think and colour.




Show what you know!

1 Find the words. Write sentences.









1 ehdnbi

behind

Coco's behind the tree.

2 ni rofnt fo

3 nxte ot

4 beeewnt

2 Write the jobs.

firefighter		policeman	footballer		teacher	
dancer	actor	doctor	scientist	pilot	astronaut	
I wear a uniform.	I play a sport.	I work at a school.	I work in a theatre.	I wear a white coat	I fly in a machine.	

3 Make sentences.

			L.
get up	I	early	never

- 2 always I for breakfast have toast
- 3 I on Saturday morning go swimming Jusually
- to school my teacher on the bus always goes

3 Health

1 Number the pictures. Then write.

1 dizzy

2 an earache

3 a headache

4 a cold

5 a sore throat

6 a toothache

7 sick

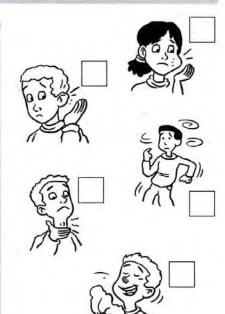
8 a stomach ache







I feel	I've got



2 Listen and tick ✓. → 1.27

	Tommy	Jess	George
sick			
a cough			
a sore throat	1		
a headache			
an earache			
a stomach ache			

3 Read and write.

Dear Mrs Murphy, I'm afraid that Tommy can't come to school today. He isn't well. He's

Best wishes, Mrs Smith (Tommy's mum) Dear Mrs Murphy, I'm afraid that Jess can't come to school today. She isn't well. She's _____

Best wishes, Mrs Salter (Jess's mum) Dear Mr Owen,

I'm afraid that George can't

come to the match today.

He isn't well.

He's____

Best wishes,

Mr Wood

(George's dad)

4 Complete the words. Find the secret word.

spelling

1h ada_h_

2__oo_h c__

3 s __ e ___ro_t

4___om ch __ch__

5 __ld

6 _ o _ g

70h d ___!





You should

sit still

You shouldn't

eat sweets



5 What should they do? Read and tick ✓ or cross X. Write.

watch TV go to bed run

eat sweets eat a sandwich

drink some water



I'm sleepy.











You shouldn't watch TV.

You should go to bed.







Can you help

me

I can help

you




6 Listen and number. 1) 1.30












7 Listen again and write the questions. 3) 1.30

/	us	me	them	him	her	
1 Can you help	us ?		4 Ca	n you help	?	
2 Can you help	?		5 Ca	n you help _	?	
3 Can you help_	?					

8 Write the questions.

have a pizza play basketball go to the cinema play play on the computer

with us with them with me



Do you want to have a pizza with me?







9 Listen to the story again. 3) 1.28

10 Write the words in groups.

		cakes	be quiet
sick	bana	nas	headache
sit	still	dizzy	stomach ache
		sick bana sit still	dizzu

11 Choose words and complete the playscript. Act.



Jazmin: Suzy Silver is singing today!

Archie: I can't wait!

Molly: Are we nearly there?

Eve: You should all

Eve: Oh no! We're late!

Archie: I've got a

Molly: And I feel

Eve: You shouldn't eat so many

Archie: Look! It's Suzy Silver!

Suzy: Can you help me? I'm late!

Suzy: Come with me – I can get you seats at the front!

Molly and Jazmin: Hurray!

Molly: What's the matter, Eve?

Eve: I feel

Everyone: You should

and , Eve!

LOOKING AFTER YOUR CAT...



- 1. You should feed it every day.
- 2. You should give it water every day.
 - 3. You shouldn't give it sweets.
 - **4.** You should stroke your cat every day.





13 Read and correct the sentences.



Looking after your teeth.





should
You shouldn't go
to the dentist
every six months.

You should clean your teeth after breakfast. You should eat lots of sweets.



You shouldn't clean your teeth every day. You should clean them before you go to bed.





14 Make a poster.

PMB page 17

15 Read and write. Then listen and check. **) 1.31

song

bright basketball apples fruit swimming climb bananas exercise



- 1 ______ in the morning,
- 2 _____ all the time.
- 3 ______ will give you energy,
- 4 It helps you run and _____.
- 5 ______ in the morning,
- 6 _____ at night.
- 7 _____ will make you fit,
- 8 It keeps you strong and _____!

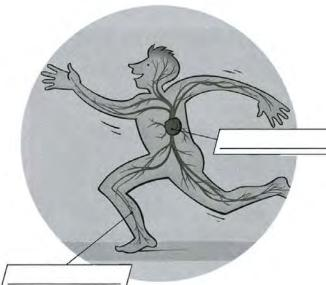


Pulse rates

16 Write.

heart fingers thumb wrist blood





Pulse rates _

17 Read and write.

walking fast

sleeping running

walking

I wake up at seven o'clock. After ______ my pulse rate is 90. Then I get up and have breakfast. At 8.30 I walk to school with my friends. We don't want to be late so we walk quickly. After _____ my pulse rate is 120. Our first lesson is P.E. and we run on the track. After ____ my pulse rate is 140. At four o'clock I go home.

I walk and chat with my friends.

After ____ my pulse rate is 102.

18 Read and complete.

	www swimming w	walking www	www jumping www
Pulse rate before	95	95	95
Pulse rate after	130	120	140
Pulse rate after resting for 2 minutes	110	110	110

Before ______ my pulse
is _____. After _____
for 1 minute my pulse is _____.
After resting for 2 minutes, my
pulse is _____.





is _____. After _____

for 1 minute my pulse is _____.


After resting for 2 minutes, my

pulse is _____.

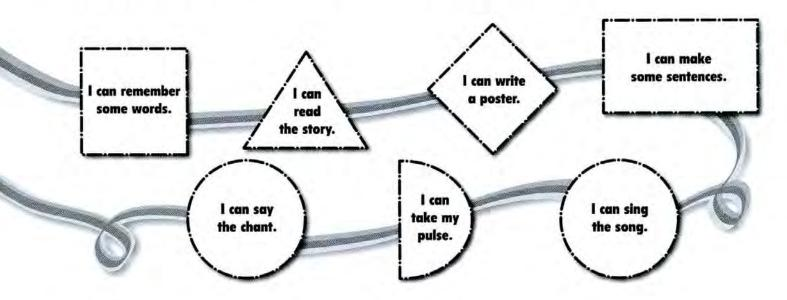
19 Find the words.

chicken chipsfish choose chocolate cheese chairs hoes children kitchen was h

20 Say. Write the words in the correct box.

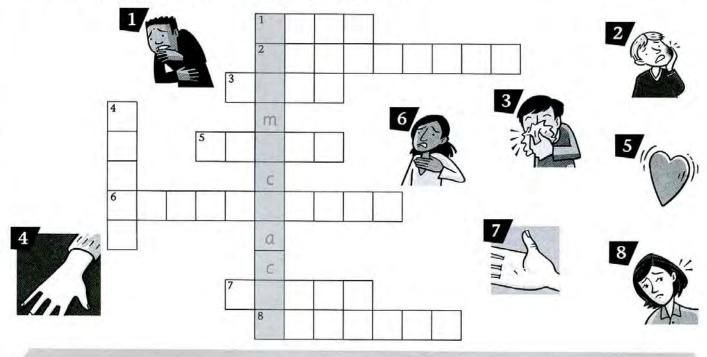


21 Look at the unit again. What can you do? Think and colour.



Show what you know!

1 Write the words. What's the mystery word?



sore throat earache sick toothache cold heart thumb wrist

2 Write sentences.

put drinks on the computer wear a jumper in winter eat lots of sweets close the window in winter work hard at school



1.	You should wear a jumper in winter.
2.	
3 .	
4	
5 .	

On the farm

Number the pictures. Then write.

2 True or false? Listen and tick ✓ or cross X . → 1.39



3 Match and write.

he's eating she's talking he's drinking they're watering it's sleeping it's eating

grass water <u>strawberries</u>
on the phone tomatoes in the sun



2
4

4 Put the words in the correct box. Write the plurals.

cherry	pepper auliflower	blackberry goa	tomato	spe
	After consona	nt + y: change to <i>ies</i>	s \	
straw	berry	straw	berries	_
pota		er o: add es	toos	_
poru		pota	roes	- 1
	100	-		
	After co	onsonant: add s		



There's some


water

There isn't any

cheese



5 Write questions. Then ask and answer.



1	There's some milk on this picnic table. There's some cheese and some bread.
	There isn't any water.
2	
3	
4	



There are some

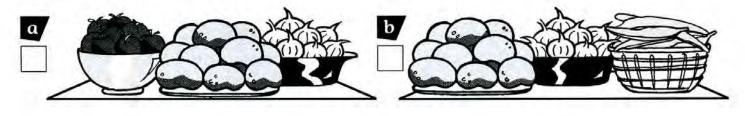
tomatoes

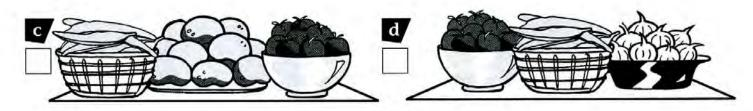
There aren't any

beans



6 Listen and number. 1) 1.42






7 Add more words.

milk potatoes bread trees sugar tomatoes water onions strawberries grass Uncountable Countable There's some... There are some... There isn't any... There aren't any... cheese peppers

8 Write.



- 1 There are some _____
- 2 There's some _____
- 3 There aren't any _____
- 4 There isn't any _____

В		
200	332	
FIN		
3	De many Marin	m2

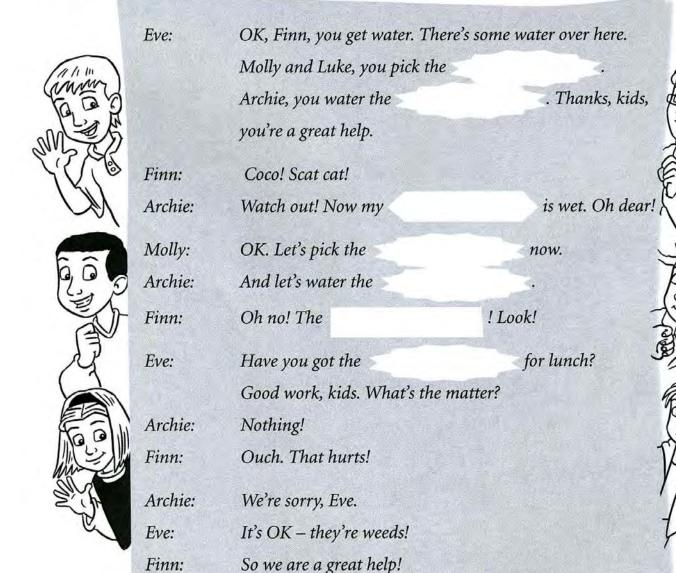
- 1 _____
- 2_____
- 3_____
- 4 _____

9 Listen to the story again. 3) 1.40

10 Write the words in groups.

cow	onions	tomatoes	jumper	shoe	strawberri	es donkey	peppers
bean	ıs			T-shirt		goat	

11 Choose words and complete the playscript. Act.



Molly:

(to the

). And so are you!

12 Read and complete.

for a walk

please


the onions

the windows

give some water

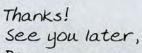
the tomatoes

please



- · Please clean the windows in the kitchen.
- water the onions in the

field.



Pam





Luke. can you help me with some jobs?

- · Please _
- to the dog. · Please take the dog _
- · Please water _ greenhouse.

Thanks! See you later,



Jazmin, can you help me with some jobs?

clean the kitchen.

_ in the garden · Please pick _ and put them in the kitchen cupboard.

Thanks! see you later, Mum



13 Write a note. PMB page 22

14 Match. Then listen and check. 1) 1.43





1 We plant the

2 We plant the

3 We plant them all

4 But watch out for

a pepper seeds,

b the weeds!

c beans and onions,

d and let them grow,

5 We water them

6 We need both

7 We pick them when

8 Then eat them -

e they're ready,

f yum, yum, yum!


g in summer,

h rain and sun,

How plants grow

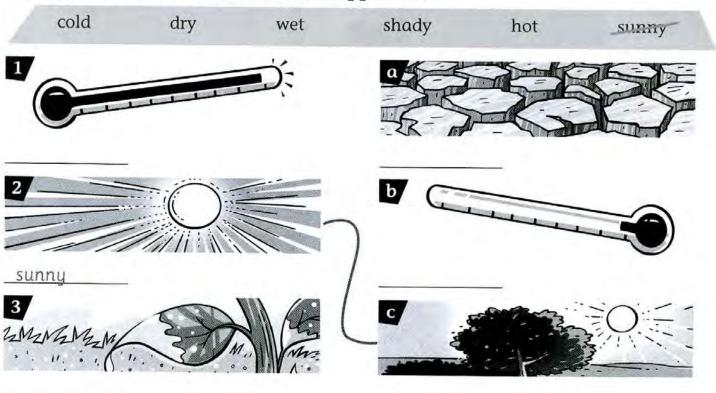
15 Write the words.

stem oxygen leaf sap sunlight air carbon dioxide water

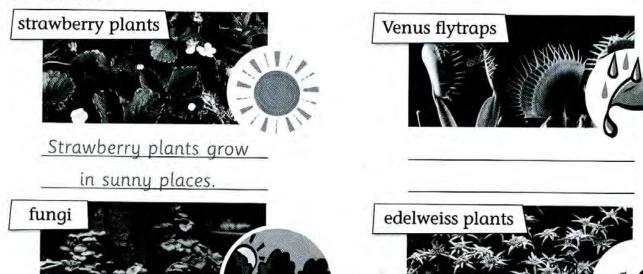


How plants grow _


16 Write the words and match the opposites.



17 Write.



18 Say. Write the words in the correct box.

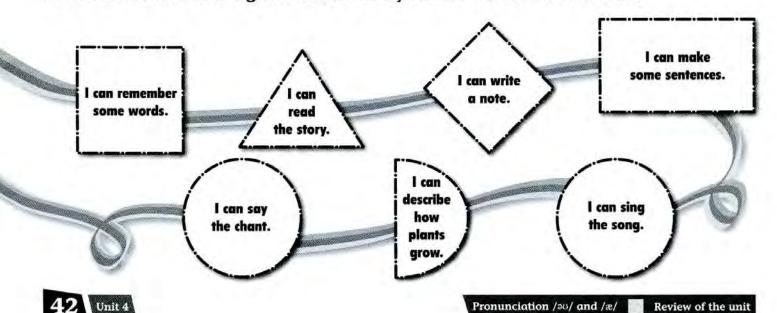


19 Find the words.

hat	boat	van
9	oat	rat
thr	oat	coat
cat	float	bat

r	k	i	Z	w	9	0	a	P	W
f	а	h	m	r	f	k	9	х	i
1	d	С	x	а	v	g	m	0	e
0	a	9	r	t	h	С	a	t	j
a	f	e	h	0	у	e	j	p	v
t	a	s	a	f	b	n	u	j	n
d	v	g	t	u	у	a	d	х	C
e	t	h	r	o	a	t	t	v	o
s	j	e	q	1	k	f	у	a	a
b	0	a	t	Z	у	e	j	n	t

20 Look at the unit again. What can you do? Think and colour.



Show what you know!


1 Write. Find the mystery word.

























The mystery word is _____

2 Read and number.




In my fridge there's some milk and there's some orange juice. There aren't any tomatoes but there are some peppers. There are some onions but there isn't any cheese.





In my fridge there's some orange juice and there's some milk. There aren't any peppers but there are some tomatoes. There's some cheese but there aren't any onions.



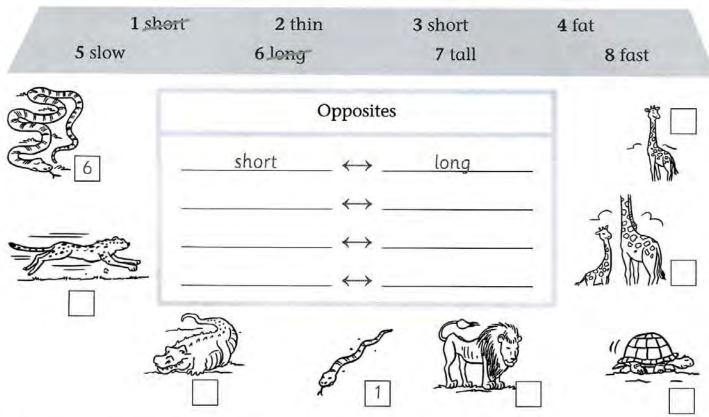


In my fridge there's some milk and there's some cheese. There aren't any tomatoes but there are some peppers and some orange juice. There aren't any onions.

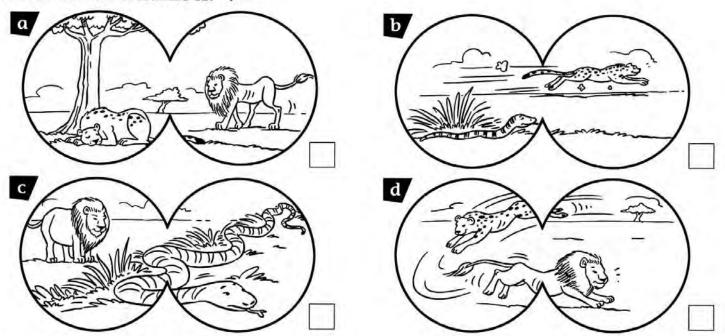


5 Animal life

1 Number the pictures. Then write.



2 Listen and number. 1) 2.3



3 Write.

strong thin fast small hungry fat slow big









1	It's a hungry crocodile and a strong snake.
2	
3	
4	

4 Make the words. Then find the words.

1 storng	strong
2 slwo	
3 fta	
4 tihn	
5 fsta	6-
6 shrot	***
7 lgno	
8 hguynr	
9 tlal	

b	q	a	p	v	S	t	w	n	С
x	S	h	0	r	t	d	k	е	j
f	d	h	У	e	r	f	i	f	1
a	r	b	w	Z	0	g	a	q	v
t	m	u	у	s	n	b	9	s	m
p	t	С	r	х	9	i	h	1	t
0	Z	h	u	n	9	r	у	0	С
k	b	С	i	1	m	n	p	w	х
Z	r	t	d	n	w	t	a	1	1
h	1	0	n	9	i	e	j	k	s

spelling



Billy's

faster than Coco .

Luke's stronger than Molly



5 Look and write.









Luke's faster than Finn.

Now write 3 sentences about you.

6 Write the words in the correct box.

sadder hungrier slower

hotter

fatter colder

thinner thirstier shorter smaller

+ er

+ double letter + er

yi + er



Billy's

the biggest

Coco's

the best



7 Listen and circle. 1) 2.6



(Jazmin's) / Luke's / Finn's the tallest.





Archie's / Finn's / Molly's the happiest.



Henry's / Billy's / Coco's the fattest.



Eve's / Luke's / Jazmin's the strongest.



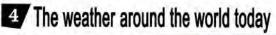
Jazmin / Luke / Molly is the fastest.

8 Write sentences.

hot tall fast long

Matt's taller than Josh, but Sophie's
the tallest.

The Mississippi = 6,270 km.
The Nile = 6,690
The Amazon 6,452 km



Manchester 22°C Mexico City 37°C Munich 28°C

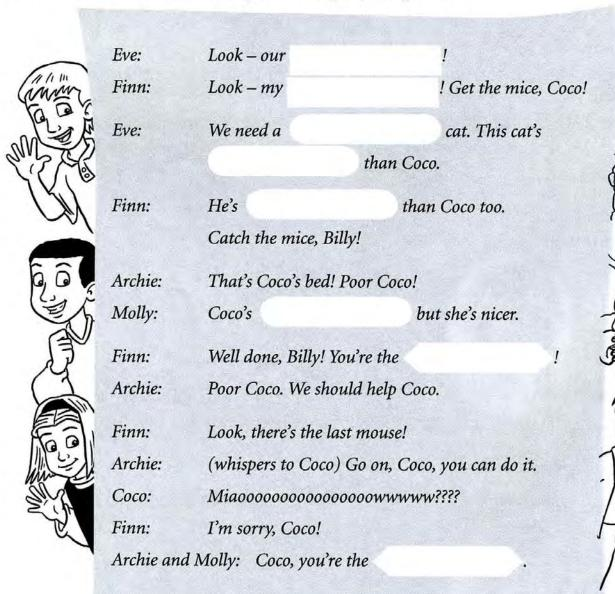


9 Listen to the story again. 3) 2.4

10 Write the words in groups.

stronger	strongest biggest	bigger smaller	crisps pizza	smallest fastest	cake
faster		best		biscuits	

11 Choose words and complete the playscript. Act.



12 Read and complete.

1 - (c) (+) 6



Lives: China.

Habitat: cold, wet, bamboo forests

Eats: 14 kilos of bamboo every day

Colour: black and white

Number: 1,600

In danger: People live and work in the

forests. There is not enough bamboo.

Save the pandal

The giant panda is	and white. It
lives in	It likes
places or damp and rai	y bamboo forests. It eats 14
of	amboo every day. It is in danger
because people are livi	g and working in the forests.
There is not enough	
gia	nt pandas in the world.

900 4 + | 6 | + | 0

HELP US TO SAVE THE TIGER!

The tiger has ______, black and white stripes. It lives in______, China and ______. Some tigers like cold, ______ places. Some tigers like hot and ______ places. Tigers eat _____and deer. They eat once or twice a week. They are in danger because people hunt them. There are only ______ in the world.



Lives: India, China, Russia

Habitat: cold, snowy places or hot,

dry places.

Eats: pigs and deer once or twice a week Colour: orange, black and white stripes

Number: 2,500

In danger: People hunt them.

13 Make a wildlife website. PMB page 27

14 Read and order. Then listen and check. +1) 2.7

song



- a But we're taking all of their water,
- b The crocodile lives in the river,
- c The monkey lives in the trees,
- d And chopping down all of the trees.
- e Let's stop wasting all of our water,
- f So let's work together to save them,
- g Let's save all the animals, please!
- h Let's go and plant hundreds of trees,



Bees

15 Write the words.

honey

drone

beehive

queen

comb

worker













Bees

16 Match. Find the picture. Write.

2 clean

1 make -

the hive

honey

3 make


eggs food

4 lay


5 collect


the comb





make the comb







17 Complete the sentences.

lays eggs	very big	eyes	queen	work	clean
	flowers	honey	the c	lueen	

1 The

is

the biggest bee in the colony.

2 The queen is the only bee

that_

3 Workers give food to

4 Workers

the hive.

5 Workers collect the food


from

6 Workers make

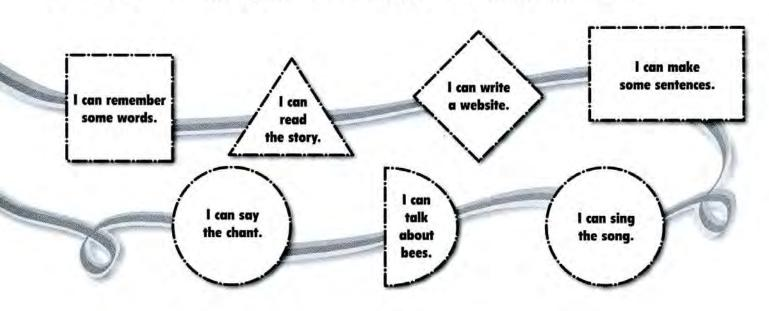
7 Drones have

8 Drones don't

18 Look and say. Then write the words. What's the secret word?

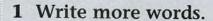


19 Look at the unit again. What can you do? Think and colour.



feel sick

Health

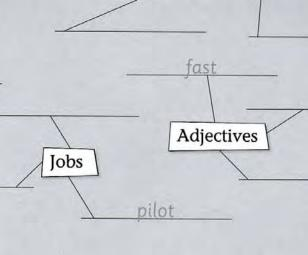


Playing outdoors

go swimming

onions


On the farm



2 Read and write.




1 I'm taller than Molly but I'm shorter than Finn.
Who am I?



2 It's faster than a bee but it's slower than a lion.
What is it?



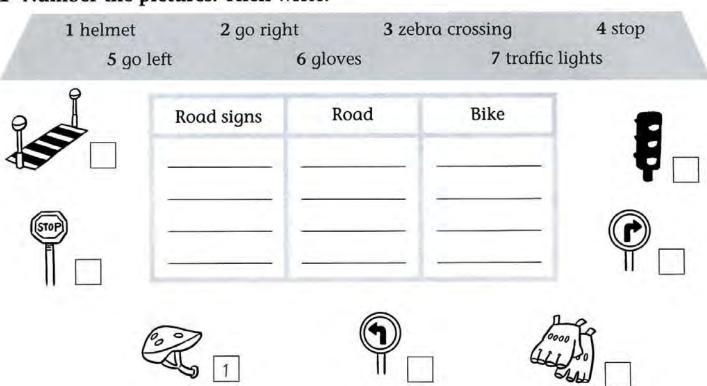
3 It's younger than Big Ben but it's older than the CN Tower.
What is it?




4 I'm smaller than Billy and
I'm thinner than Coco.
Who am I?

6 Safety


1 Number the pictures. Then write.




2 Listen and find. Then number. **) 2.15



3 Read and follow the directions.



- 1 Cross the zebra crossing. Go left. Turn right at the traffic lights and then right again past the car. Where are you? _____
- 2 Start again. Turn left. Then cross the zebra crossing and walk past the café. Turn right across the zebra crossing and then turn left. Stop before the car. Where are you? ______
- 3 Start again. Cross the zebra crossing. Go right. Turn left and then right across the zebra crossing. Can you see the traffic lights? Where are you? _____





You must wear a helmet

You mustn't

run across the road



5 Write.

wear a helmet

go left

look both ways

stop


go right

wear gloves




You must stop.

2









6 Look and write.

eat in the pool jump in the pool run push people into the pool drink in the pool

Ey _	
2	3
4	
3	

1	You mustn't push people into the pool!
2	
3	
4	
5	



Can I

go and play ? Yes, you can






No, you can't




7 Listen and tick ✓ or cross X. → 2.19











8 Match. Write dialogues. Say with a friend.



Dad, can I cross the road go swimming go out on my bike watch TV

Yes, but you must go to bed at 9 o'clock listen to the lifequards wear a helmet cross at the zebra crossing

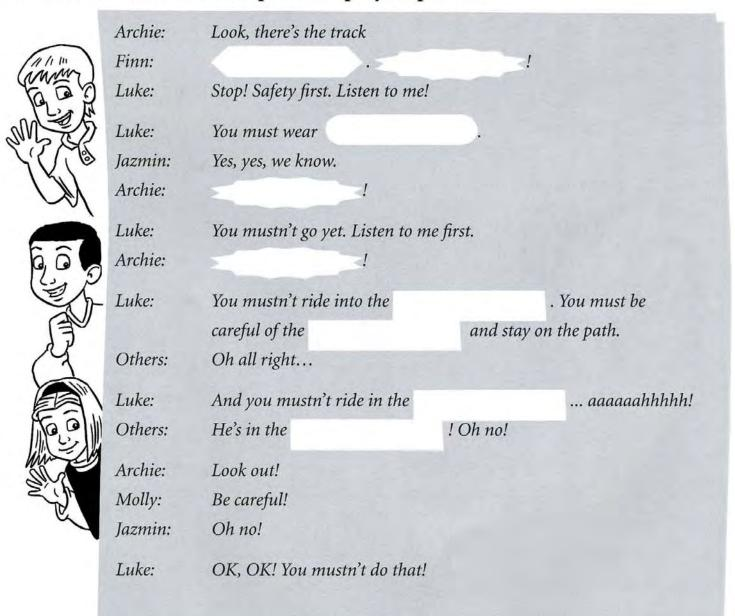
1	_Dad, can I go out on my bike?	
	Yes, but you must wear a helmet.	
2		
3		
4		

9 Listen to the story again. 3) 2.17

10 Write the words in groups.

bushes	let's go	fant	astic	gloves	flowers
	brilliant	grass	a jacket	•	water
ees	gro	eat	come	on	a helmet
		The same			

11 Choose words and complete the playscript. Act.









Shout.



Speak quietly.



Fight.



Listen to the teacher.



Throw things.



Eat sweets.

13	W	rite	3	ru	les.

14 Make a sign for your school or playground. PMB page 32

Signs

14 Read and change the words. Then listen and check. 4) 2.20



left

Look up, look right,

Cross at the rice,

Pink light, red,

Use your bed!

Have a great time on your kite,

Fly fast or slow, as you like,

Wear your tracksuit, use your light,

Enjoy the climb, but hold on tight!



Speed

15 Match and write.



1 100 2 200

3 300

4 500

5 800

6 1,000

a eight hundred

b five hundred

c one hundred

d two hundred

e one thousand

f three hundred




	4 4 4 3 4 4	1.2		_
Now	write	the	num	bers

7 400

8 600

9 2,000

10 10,000



Speed .

16 Write the numbers.

1 2,451 Two thousand, four hundred and fifty-one.


2 1,156


3 3,790

41,380

5 25,560

17 Look at the scales and match.





1 A cat can run at

2 A falcon can dive at

3 A man can run at

4 A mouse can go at

5 A maglev train can travel at

6 A fighter plane can travel at

7 A bee can go at

a 1,500 km/h

b 300km/h

c 500 km/h

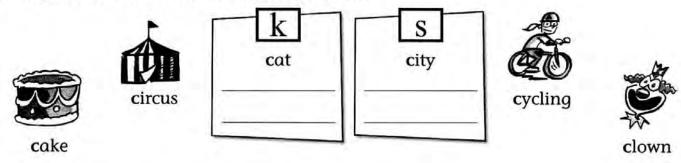
d 13 km/h

e 48 km/h

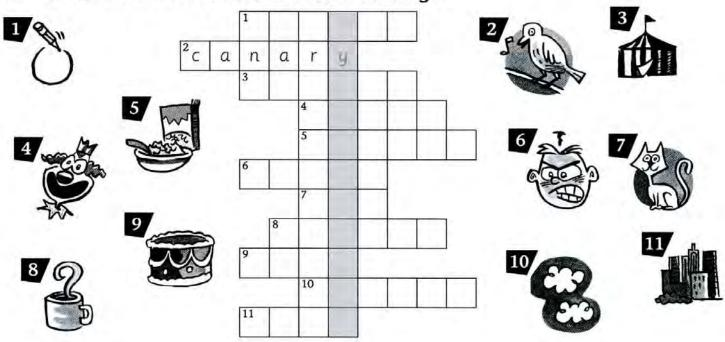
f 25 km/h

g 35km/h

18 Say. Write the words in the correct box.

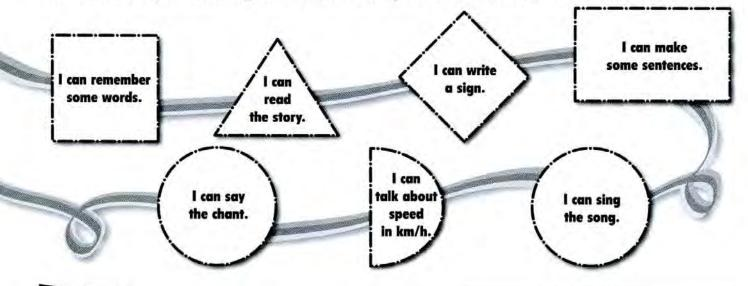


19 Write the words. What's the secret message?



The secret message is ______

20 Look at the unit again. What can you do? Think and colour.



Show what you know!

1 Find the words.

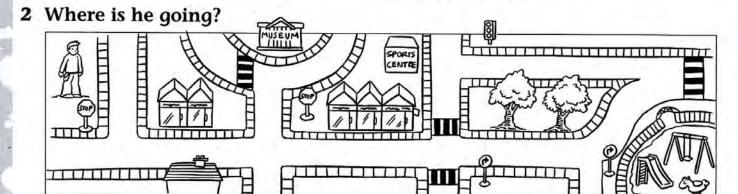








a	е	0	С	0	p	b	u	e	С	m	e	m
i	b	.1	p	h	e	1	m	e	t	w	s	d
f	i	t	9	t	e	u	b	q	С	u	t	f
p	k	m	0	f	h	s	t	h	e	k	r	f
b	f	9	b	m	С	p	b	С	0	v	o	m
k	r	е	S	t	a	u	r	a	n	t	n	1
g	b	m	h	1	e	t	С	d	i	1	9	u
m	i	d	b	i	f	r	0	a	d	v	m	е
9	k	f	i	е	С	9	С	е	g	f	0	w
Z	е	b	r	a	С	r	0	S	s	i	n	9
t	r	a	f	f	i	С	1	i	g	h	t	s
q	е	b	i	j	S	0	e	m	u	b	u	e
С	0	С	q	0	b	k	s	j	S	0	v	g



- 1 It's behind three shops, and across the road from the traffic lights.
- 2 It's next to a turn right sign. There's a zebra crossing on the road behind it.
- 3 There's a zebra crossing in front of it. There's a stop sign across the road.

7 At school

1 Number the pictures. Then listen and write. 4) 2.28

1 History
2 Maths
3 Geography
4 Art
5 Science
6 P.E.
7 Spanish
8 Music











2 Listen and draw the faces. 1) 2.29





3 Read and tick or cross X.

This is Grace, Oliver and Martha. Oliver doesn't like Maths.


All the children like P.E. Oliver and one girl like Art. Martha and the boy like Science. Both girls like Maths. Grace doesn't like Art or Science.

	Art	P.E.	Science	Maths
GRACE				
OLIVER				X
MARTHA				

4 Write the words.

spelling

geography spanish music pear t math shistory science english







good at Maths

I was

good at History



5 Write sentences.



Christopher James Secondary School Year 7 Annual School report for Peter Cooper Teacher Mr Alan Black Class 7AB 1 8/10 Well done, Peter! History 2/10 Try harder next time. Geography 7/10 Science 8 / 10 Excellent work. Arts 3/10

1 He was good at History. 2 He wasn't good at Geography.

Maths

6 Complete the sentences.

were


were

was

was

was

weren't



When I _____ at school, it _____ very different! There _____ any computers or calculators. The teachers _____ very strict. The school lunches _____ terrible. But I _____ very happy at Sports Day because I got a medal!

	17	7
1	1	١
10	9 B	1
14	5	١
1	=/	
	では、	100

Were you

good at Maths ?

Yes,

I was

Was she

good at Art

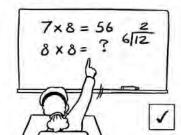
No,

she wasn't




7 Listen and tick ✓ or cross X. Then, answer the questions. → 2.32











Yes, she was.



1	Was	Suzy	good	at	Maths?
---	-----	------	------	----	--------

- 2 Was Suzy good at Music?
- 3 Was Suzy good at P.E.?
- 4 Was Suzy good at History?
- 5 Was Suzy good at Art?

8 Write questions to ask your teacher. Then write the answers.

1 Were you good at _____

2_____?

3______?

4______?

5_____?

My teacher _____

9 Listen to the story again. 3) 2.30

10 Write the words in groups.

writer	writing	jumping	Book D	ay
Art Day	Spanish	painting	History	artist
1aths	Sports Day	runnin	9	runner

11 Choose words and complete the playscript. Act.

Finn: Come on, Dad. We mustn't be late.

Finn's dad: OK, I'm coming...oh look, there's my old teacher!

Jazmin: Were you good at school?

Finn's dad: I was good at .I wasn't very good at

Finn: What about school lunches, Dad?

Finn's dad: Oh, they were terrible.

Finn's dad (to Finn and other children): The teachers were very strict when I was a boy.

Finn: Was there a , Dad?

Finn's dad: Yes, there was. I was good at

Finn's dad: I won a medal!

Finn: Wow! That's great, Dad!

Teacher: Hello, young man.

Finn's dad: Hello. I'm telling Finn and Jazmin about my medal at

Teacher: Ah yes, the medal! That was a good day for you.

Teacher: You were the only ! Everybody was sick.

Finn's dad: It's true! I was good at , but I was also very lucky!

12 Read and complete.



Hi, I'm Eve. I was at this school 4 years ago, and now Luke and Molly go to this school. Art was my favourite subject but I wasn't very good at it! I was good at Geography and History, but I wasn't very good at Science. I was good at sports. I was best at jumping.

FACT
FILE

My name's Archie. I like P.E. the best and I like Geography too. I'm not very good at Science. My favourite sport is running. My dad was at this school too, when he was a boy.



ARCHIE'S FACT FILE Name:	FACT
Sports:	
Favourite subject:	
Good at:	
Not good at:	
Interesting fact:	

13 Write about you and make notes for your fact file. PMB page 37

14 Read and write the missing words. Then listen and check. 4) 2.33

song

- 1 Science is at nine o'clock,
- 2 Geography's _____ ten,
- 3 Half an hour for break time,
- 4 _____ then there's class again.
- 5 I like _____ and History,
- 6 My favourite _____ is Art,
- 7 No matter what the _____,
- 8 We study _____ hard!



Ancient Egypt ____

15 Write the words.

mummy pyramid pharaoh headdress

god

goddess



pharaoh













— Ancient Egypt _____

16 Write the words.



god had headdress was This is Ra. He was the sun _god_. He ______ the most important god of the ancient Egyptians.

He ______ the head of a bird and a _____ with



body head goddess crocodile This is Tawaret.

She was the
_____ of
women. She had
the ____ of a hippo and the
____ of a
lion. She had the tail
of a _____.

17 Write about the gods and goddesses.

a sun disk.



Name: Thoth

God of: writing

Head: a bird

This was Thoth, He was the god of

He had




Name: Ma'at


God of: truth

Headdress: a feather

18 Say. Write the words in the correct box.

fish Friday
thirsty three
fins throw
frisbee Thursday
fingers thumb





19 Find the words and write.

b	С	v	f	i	n	g	e	r	S
f	9	t	n	t	f	e	b	k	t
t	i	k	0	h	r	h	j	n	9
h	е	n	у	u	i	f	i	s	h
u	j	f	s	m	d	k	r	1	t
r	0	r	0	b	a	j	S	0	h
s	9	n	b	w	у	v	d	u	r
d	f	r	i	S	b	е	e	k	е
a	e	t	h	i	r	s	t	у	е
у	t	k	9	t	h	r	0	w	b

	Ju	nge	213	
				-
				_
_				
				-
				-
				_

20 Look at the unit again. What can you do? Think and colour.

I can make can write some sentences. I can remember notes for I can some words. a fact file. read the story. I can talk about I can say I can sing the culture the chant. the song. of ancient Egypt

Show what you know!

1 Write. Find the letters and find the mystery word.

poster	ruler	dizzy	Art	stop	windy	hat
Music	tower	book	fish	yo-yo	cat	bike

The third letter is in





Stop mu(s)ic

The sixth letter is in [] [] [] and in





The fourth letter is in



and in



The seventh letter is in



and in



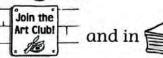
The second letter is in



and in



The fifth letter is in





The first letter is in




and in



What's the word?

2 Make sentences. Match.









Geography were they




8 Underwater life

1 Number the pictures. Then listen and write. **) 2.41

1 shell	2 jellyfish	3 shark	4 octopu
5 seahorse	6 sand	7 crab	8 starfish
.7			
\sum_{\square}			
- - -			_
ું. ☐			
			TOPP
0 1	(Till)	(Va)	W 4


2 How many can they see? Listen and write. 1) 2.42




3 Write the words.

Kishcrabdolphinjellyfishseahorseoctopusstarfishshark

spelling



4 Look and complete.



This is a drawing of Water World. There are 2 dolphins between the rocks. There are 6 _____ next to the rocks. There are 4 _____ under a dolphin. There's an ______ in a cave. There are 3 ______ behind the rocks. There are 3 _____ and 1 small _____ in front of the rock.



I saw

didn't see

an octopus

went

I didn't see

didn't go

a shark



5 Look and write sentences.



He saw a shark.

saw

He didn't see a starfish.



had



didn't have





















Did you go to the beach

Did you have

chips

Yes,

I did





6 Make questions.

1 go did you beach to the?

Did you go to the beach?

2 you did swimming go?

3 did see you octopus an?

4 to the did you go park?

5 a did sandwich have you?

6 have did an ice you cream?

7 Listen and tick ✓ or cross X. ·**) 2.45



8 Read. Complete the dialogue. Then say.

Archie had a great weekend. He went to the beach and it was very hot! He went swimming in the sea, and saw lots of beautiful fish. He saw some crabs, too! He didn't have fish and chips but he had an ice cream. It was a great weekend.


Luke:	Did you have a good weekend?	(have a good weekend)
Archie:	Yes, I did.	
Luke:		? (go to the beach)
Archie:		
Luke:		? (go swimming)
Archie:		
Luke:		? (see any crabs)
Archie:		
Luke:	5————	? (have fish and chips)
Archie:		
Luke:		? (have an ice cream)
Archie:		

9 Listen to the story again. 3) 2.43

10 Write the words in groups.

a starfish	pasta	a crab	chicken and chips	strawberry	
a jellyf	ish	fish and chips	a fish	vanilla	
an octopus		egg and	chips	chocolate	


11 Choose words and complete the playscript. Act.



12 Read and complete.

play souvenirs fruit sail skateboarding postcards chips animals

Come to the Adventure Camp...



At the Adventure Camp you can see a lake and trees, birds and other wild ______. At the Adventure Camp you can go _____ or rollerblading. You can learn how to row and

You can meet new friends!



Look what you can do if you come to the Adventure Camp!



At The Adventure Camp you can with your friends. You can learn new sports and activities.


In the The Adventure Camp Shop you can buy _____ and



In the The Adventure Camp Café we have delicous hot and cold food for you! You can eat sandwiches and

and ____





Come to the Adventure Camp and have fun!

13 Write a leaflet for a wildlife park or a water park. PMB page 42

What can you see? What can you do?

What can you learn about?

What can you buy?

What can you eat?

14 Read and correct. Then listen and check. 3) 2.46






- 1 We're going to the park, hurray!
- 2 We're going to the pool!
- 3 Let's pack our bus, what do we need?
- 4 Shorts and towels and lots of trees,
- 5 And games to play for you and she,
- 6 And lots of water, yes, yes cheese!
- 7 We're going to the shop, hurray!
- 8 We're going to the school!




Fish

15 Write the words.

sea deep river shallow lake surface bottom





- Fish —

16 Label the fish.


ray


cod

trout

sardine

pike





17 Read and complete.

rivers

saltwater

bottom

freshwater

surface

the sea



1 This fish is a _____ fish.

It lives in ______.

It lives near the _____



2 This fish is a _____ fish.

It lives in ______.

It lives near the ______.



3 This fish is a fish.

It lives in ______.

It lives near the ______.

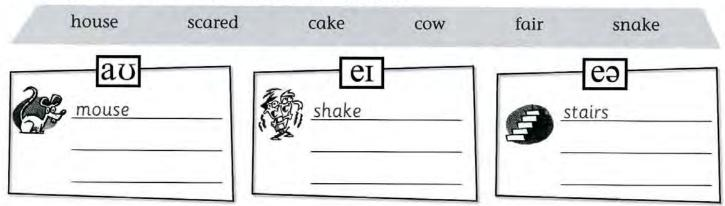


4 This fish is a fish.

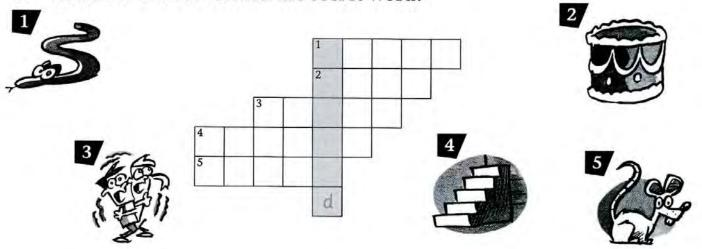
It lives in ______.

It lives near the _____.

18 Say. Write the words in the correct box.

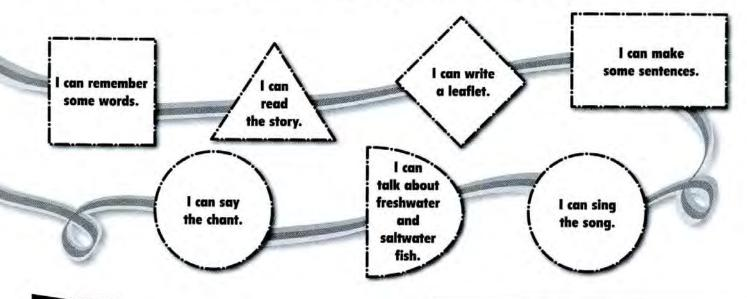


19 Write the words. What's the secret word?



The secret word is _____

20 Look at the unit again. What can you do? Think and colour.



1 Find the words.









a	h	d	е	p	u	a	t	j	i	9	v	0
n	S	e	a	h	0	r	s	е	u	d	f	С
d	b	f	e	u	m	е	b	1	С	s	v	t
h	r	0	1	i	a	0	е	1	х	h	e	0
e	0	i	g	d	t	u	а	у	е	е	v	p
1	b	p	v	e	h	e	n	f	k	1	0	u
f	u	j	9	e	s	t	s	i	С	1	a	s
e	d	а	t	9	r	у	р	s	f	е	k	h
k	i	w	u	s	р	u	e	h	h	a	v	1
e	t	0	k	u	h	w	a	k	i	a	0	m
j	a	s	t	r	0	n	а	u	t	у	r	t
С	h	С	t	0	0	t	h	а	С	h	e	k
r	d	t	e	g	i	i	w	r	b	r	n	g













2 Make questions and answers.

IJ	did	to Water World	you	go	?

2 did. yes, we

you an octopus see did?

didn't. no, we saw a shark. we

did fish and chips you have ? we did. yes,

9 Technology

1 Number the pictures. Then write.

1 keyboard 2 mouse 3 text message 4 screen
5 memory stick 6 camera 7 laptop

Computer Mobile phone

2 What does he need? Listen and tick ✓ or cross X. → 3.3

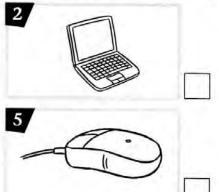


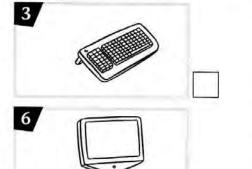
3 What do they need at the club? Read and tick \checkmark .




I went to the shop to buy a new computer.

We need a new computer at the club. A normal desktop computer, not a laptop. We need a mouse and a keyboard too. And we need a big screen. We don't need a memory stick, but the shop assistant gave me one. When you buy a computer, the shop gives you a free mobile. We don't need it at the club, but the children like it. It has a camera so you can send text messages with a photo.








4 Write the words.

spelling





He wanted the computer . He didn't want the TV

didn't want

stayed



5 Listen and look. Then write sentences. 3) 3.6

opened didn't open wanted

1 He didn't open the door.



didn't stay









Did you go to the park ? Yes, I did . No, I didn't



6 Listen. Then look and write the questions. Say. 3.7

Luke:

What did you do at the weekend, Finn?

a Did you go to the park?

Finn:

Yes, I did. It was great.

Luke:

Finn:

No, I didn't. It was too cold.

Luke:

Finn:

Yes, I did. We played in the park. What about you?

Yes, I did. I watched a good film.







Luke:

7 Look and write questions. Then ask your friend the questions.





1 Did you go to the park last weekend?
















8	Write	about	your	friend's	weekend.
---	-------	-------	------	----------	----------

Last weekend my friend _____

9 Listen to the story again. 3) 3.4


10 Write the words in groups.


mobile	on S	aturday	laptop	great
incredible	door	hockey	on Sunday	screer
	- 4		_	
football	- L	jesterday		computer
Value of the same				
W	indow			
W.V.	**********			

11 Choose words and complete the playscript. Act.

Reporter:	So tell us – what happened	?
Archie:	we had a great day. We	played
Molly: Archie:	Then we had some fireworks. But Coco was scared and went into the club.	
Jazmin:	Then a burglar opened the	and went in
Archie:	He wanted the new We didn't see or hear anything.	
Molly:	But then he fell over Coco	
Jazmin:	We all chased the burglar.	
Jazmin:	Then we got him! He fell in the goal!	
Archie:	Yes – goal!!	
Reporter:	Well done! You saved the Incredible Club!	
	You really are	
Kids:	Hurray!	

12 Read and write A or B.





1	Van mount	مادنده	صالحت في	11	22400	444
1	You must	jump	over	tne	cany	on.

- 2 When you catch a fish you get a point and more energy.
- 3 Be careful of the snakes and spiders. They want to catch you!
- 4 You mustn't touch the bees.
- 5 You must jump and catch fish.
- 6 When you catch a ring you get a point.
- 7 You are a dolphin.
- 8 You are a stunt bike rider.
- 9 When you drop a ring you lose a point and you lose some energy.
- 10 You can eat the chocolate bars for more energy.
- 11 You must catch the eggs. Lots of eggs!
- 12 If you fall in the canyon, the game is over.
- 13 Draw a game and write instructions. PMB page 47

14 Read and match. Then listen and check. 3) 3.8

song

1 Keep in touch

2 Keep in touch

3 Keep in touch

4 It's really

5 Keep in touch

6 Keep in touch

7 Keep in touch

8 You're never far

a not that hard.

b from home!

c by phone,

d by email,

e by letter,

f by visiting,

g by texting,

h by card,



Sending messages

15 Write the words.

flags smoke

horse

drums

Morse code

pigeon













Sending messages

16 Write sentences.



He's sending a message with flags.







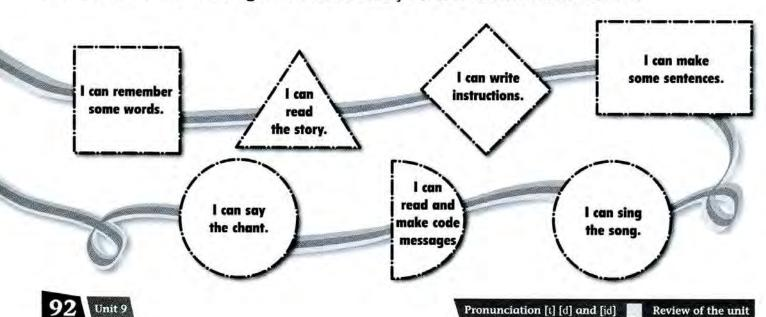
17 Can you read the message? Write the answer.



18 Say. Write the words in the correct box. Then find the words.

laughed	S	tarte	ed		jun	npe	d		skip	ped		turned	exploded
play	ed				1	V	IC	_	-			t	d
	d	r	I	w	s	t	h	0	j	k	е	***************************************	
	a	S	t	a	r	t	e	d d	9	e	х	300	, of the
20	f	k	f	n	0	9	r	9	q	f	p	7	الحلب (
	n	i	S	t	u	r	n	e	d	I	1		1 -
A PO	1	p	w	e	x	0	f	r	0	Z	0	(M)	(((()))
1/2/2/	a	p	p	d	a	n	C	e	d	x	d		
NES INCK	u	e	С	1	t	v	s	c	b	h	e	(((1))	
	9	d	q	у	a	d	b	a	i	u	d		, 50
	h	w	s	С	r	у	f	f	s	v	e	1	1/2/2
373	e	С	j	u	m	p	e	d	С	t	w		
-	d	-	-	е	u	z	t	d	q	v	k	24	Can's

19 Look at the unit again. What can you do? Think and colour.



Show what you know!

1 Look at the Class Book. Find the page.

- 1 Coco plays with the dolphin.
- 2 The children are arriving at the Adventure Camp. page 3
- 3 Finn's dad is in the school.
- 4 The goat escapes.
- 5 The children are at a museum.
- 6 There are lots of road signs.
- 7 Eve wants to buy a new mobile phone.
- 8 Coco catches the mouse.
- 9 Eve feels dizzy.

2 Write more words.

On the road

traffic lights

At school

Maths

Underwater life

seahorse

Technology

mobile phone



1 Listen and draw. 1) 3.22





2 Read, choose and write.

This is Turkey in winter.

There are lots of black clouds.

There are some clouds, but not many.

I'm wearing a cap, a jacket and jeans.

This is Thailand in summer.

It's windy and cold.

It's raining, but it's very hot.


I've got an umbrella.



1	3	

My journey to school

1 Listen and number. Then match. 3) 3.24









a

I ride my bike to school.

D

I walk to school.

C

I take the school bus.

d

I go to school by car.

2 Read and write the name.





1 It's very noisy, but it's very fas	1	It's	very	noisy,	but	it's	very	fas
--------------------------------------	---	------	------	--------	-----	------	------	-----

2 I meet all my friends so

3 I sit behind my Mum.



1 Listen and write the names. 4) 3.26



Jacob



Brooke



Sunee



Kemal

a Name

	Monday
8.30	English
9.30	I.T.
10.30	Maths
11.30	P.E.
12.30	Lunch

b Name

	Monday
9.00	D&T
9.40	Drama
10.20	Science
11.00	P.E.

c Name

1	Monday
8.45	Science
9.30	English
10.15	Drama
11.00	Maths
11.45	Lunch

d

Name _____

	Monday	
9.00	Maths	
9.45	D&T	
10.30	I.T.	
11.15	Science	
12.00	Lunch	

2 Look and write.



I always go to the cinema at the weekends. My favourite subject is Drama. I want to be...





I love drawing and painting.
I always go to the galleries on holiday.
I want to be...





I like all my subjects. After school,
I help other children in my class with
homework. I want to be...





My favourite subjects are I.T. and Science. In the evenings, I always watch the stars and the moon. I want to be...



INCREDIBLE ENGLISH is a six-level course for children. It has a higher vocabulary load and more reading than most primary courses and is written by top primary authors Sarah Phillips and Peter Redpath. **INCREDIBLE ENGLISH** offers plenty of challenge for learners and a rich resource for teachers.

YOU LEARN MORE WITH INCREDIBLE ENGLISH

"The more the children interact with the materials, the teacher and each other, the more they will learn." Sarah Phillips, Author

Components:

- Class Book
- Activity Book
- Audio CD (including Tests)
- **▼ Teacher's Book** (including Tests/Portfolio section)
- **▼** Teacher's Resource Pack which contains:
 - The Rollercoaster Game poster
 - Photocopy Masters Book
 - Flashcards
 - Learning through English posters

Plus

Incredible English 3&4 DVD – Learning other subjects through English Incredible English 3&4 DVD Activity Book
Website www.oup.com/elt/incredibleenglish

OXFORD UNIVERSITY PRESS

