
# NEW Grammar Time





Teacher's Book

**Sandy Jervis and Richard Northcott** 

# NEW Grammar

# Teacher's Book

**Sandy Jervis and Richard Northcott** 





# **Teacher's Book**

# **Contents**

Introduction	4
Answer key	7
Photocopiable activities	25
Photocopiable activity sheets	33
Photocopiable quiz sheets	57
Progress checks	69

# Introduction

**Grammar Time** is a series of grammar reference and practice books specifically designed for young learners from the age of eight upwards. **Grammar Time** can be used alongside any major coursebook. The aims and overall purpose of the series are:

- to present grammar in amusing, meaningful contexts, appropriate to the pupils' age and level.
- to help them understand new grammatical items by means of simple reference tables and explanations of key points.
- to help them assimilate the grammar by providing interesting, graded practice exercises
- to provide opportunities to use the grammar communicatively in freer oral and/or written practice.

# Grammar Time and the Common European Framework

The new editions of **Grammar Time** are closely correlated to the Common European Framework.

Grammar Time	Language level	Common European Framework	Cambridge ESOL
1	Beginners		Starters
2	False		
	beginners	A1	Movers
3	Elementary	A2	Flyers, KET
4	Pre- Intermediate	B1	PET
5	Intermediate		PET (towards FCE)

# **Grammar Time components**

The components of the course are:

- a Pupils' Book
- a Teacher's Resource Book with answer keys and additional photocopiable activities, unit quizzes and progress checks
- a Multi-Rom containing recorded material from the Pupils' Book that can be played on a CD player for use in the classroom; and extra practice exercises for the learners to do at home on their computers.

# Grammar Time syllabus progression

The order in which grammatical items are introduced in **Grammar Time** follows the typical progression of most coursebooks. However, it is possible to select units in any order which is relevant and appropriate to the particular needs of your language classroom.

# Organisation of Grammar Time 2 Pupils' Book

The main part of the book consists of:

- twenty-four core units
- five revision units called 'Use your English'.

Additional reference material at the end of book consists of:

- irregular verbs table
- spelling rules
- unit by unit wordlist.

## **Grammar Time Characters**

The characters in **Grammar Time 2** are the same as those the learners met in **Grammer Time 1**: Zoe, her parrot Corky, and her friends Brian and Dave (see below).

- Zoe is a strong-minded girl and the undisputed leader of the group. She's a keen rollerblader, horserider and an aspiring ballerina.
- Corky is Zoe's pet parrot. He's quite mischievous.
   He loves chocolate, singing and dancing (at which he is very bad) and teasing everybody else.
- Dave is tall and lanky. He's a basketball wizard but extremely shy and gentle and he has a tendency to mess things up.
- Brian is the brains of the gang. He reads all the time and is a maths and science genius. He can do almost anything he puts his mind to, not necessarily successfully, however.

#### Core units

Each core unit is organised in the following way.

#### Presentation

Motivating and memorable content facilitates the acquisition of language. In **Grammar Time 2**, grammar is presented in context through cartoons featuring the four main characters and their friends. Pupils can easily identify with the varied and amusing situations the characters find themselves in. The cartoons are recorded on the accompanying Multi-Rom.

Care has been taken so that larger "chunks" of grammar are broken down to make them more manageable for young learners. In **Grammar Time 2**, units vary in length according to the language item introduced. In Unit 11, for instance, which deals with the present simple, the first spread presents and practises the positive form only. The second spread presents the negative and question forms. This gives you some freedom to adapt the pace according to the needs of each individual class, choosing either to break down the unit into two different lessons, or to deal with the whole unit at one go.

Grammar reference tables and additional explanations The grammar reference tables help focus the learners' attention on the new grammatical items in a visually memorable way. They are often in the form of substitution tables. Where necessary, Corky the parrot draws attention to key features of the grammar either in a speech bubble or on a grammar board.

The tables and explanations appear together before the practice section. This makes it easy for pupils to refer to them while working through the exercises.

#### **Exercises**

The controlled practice exercises that follow each presentation are carefully graded to ensure that new language can be easily consolidated. They aim to recycle known vocabulary rather than introduce a large number of new lexical items, which would only serve to confuse and distract the pupils. The cartoon characters often appear in the exercises to provide realistic contexts for the grammatical items.

Each unit ends with a speaking exercise so that learners can use the newly acquired items. A (1) symbol indicates when an exercise is recorded.

# 'Use your English' revision units

There are five revision units in the book. They allow for regular consolidation of the language presented and practised so far. The tasks aim to provide realistic and communicative contexts for the language to make it more memorable. Again, the lexis used is familiar to the learner.

#### Reference material

At the end of book, there are:

- irregular verbs table for the past simple
- spelling rules for plural nouns, present simple, present continuous and past simple

These provide a fast and simple way to review or revise these grammar areas.

#### Wordlist

This contains key lexical items from each unit. Your pupils may want to write in a translation of each word in their own language. They can use this for reference at home and for revision purposes.

For you, this list proves a preview of which words your pupils will need to know to be able to work alone on a unit. It can help you decide what key vocabulary to pre-teach before the Presentation.

# **Useful tips**

## **Presentation**

One of the main advantages of this series is its use of recurring cartoon characters who present grammar through amusing stories. The presentations are recorded on the Multi-ROM accompanying the Pupils' Book.

You can start off by asking pupils to look at the pictures and say what they think is happening. Depending on the linguistic level and perception of their class, you might find it useful to pre-teach key lexical items that appear in the presentation (using the wordlist if necessary).

You can then play the recording and either have the pupils follow in their books, or listen with books closed. It's a good idea to play the recording twice. The second time, you can ask pupils to repeat parts of the dialogue.

After listening to the recording, allow pupils to comment on the stories and give their opinions.

## Follow-up ideas

- Pupils can act out the dialogues in class immediately.
- Pupils can be assigned to learn the lines of one of the characters for homework and act out the dialogues in the next lesson without books.
- You could write the dialogue on the board, leaving out key grammatical items, then ask pupils to fill them in.
- Pupils may be encouraged to write their own version of the story making any desirable changes (this can be done in class with the teacher as a resource; pupils then vote for the best version).

# Grammar reference tables and explanations

It is advisable for you to go through these in class, before pupils work on the exercises. Pupils can be asked to read the items in the tables aloud (in chorus and individually) to familiarise themselves with pronunciation and stress. You can ask them to supply further examples based on the tables.

Draw your pupils' attention to any additional explanations, and make certain that they understand, adding extra examples on the board if you wish.

When this is done, pupils could be asked to go back to the presentation and circle, underline or highlight all grammatical items in focus.

# Controlled practice exercises

The simple instructions and examples provided make all exercises suitable for homework. However, it is always advisable to do a sufficient number of them in class, where you can prompt, help and advise. If necessary, do more than one item as an example and ask pupils to work through the rest of the activity individually or, preferably, in pairs.

Pupils should be encouraged to ask questions if they are in difficulty. You can usually guide them towards finding the answer on their own by looking back at the presentation and tables.

When it is time for checking, it is a good idea to encourage the rest of the class to say whether a particular answer given is acceptable or not, rather than accepting or correcting immediately. Multiple choice exercises or those which require a choice between two words (e.g. *is* or *are*), make them suitable for "voting" – that is, pupils are asked to put their hands up to choose one of the answers (the majority is usually right).

## Speaking exercises

The speaking exercise at the end of each unit allows pupils to use the newly acquired items communicatively. These exercises are usually recorded.

You can play the recording before your pupils try the exercise for themselves. The recording can be used as a listening activity as well as providing a pronunciation model for your pupils. For example, for Exercise 6 on page 23, you can tell pupils to listen to the recording and put a tick or cross next to each prompt in the Pupils' Book.

You can then ask your pupils to listen and repeat the first few exchanges before they work in pairs to do the activity.

'Use your English' revision units
The 'Use your English' revision units are best done in class, as they contain speaking exercises as well as written exercises.

## **Teacher's Resource Book**

This Teacher's Resource Book contains answer keys to all the exercises in the Pupils' Book, as well as additional photocopiable activities with teaching notes, Unit Quizzes and Progress Checks with answer keys.

#### Photocopiable activities

There is one photocopiable activity sheet for each unit in the Pupils' Book. The activities consist of games and pairwork activities to activate the language practised in the unit in a lively and interesting way.

This provides another opportunity to recycle the grammar and build your pupils' confidence in using the language.

The teaching notes explain how to use each activity and answers are provided where necessary.

# Unit Quizzes and Progress Checks

There is a photocopiable Quiz for every two units in the Pupils' Book. The style of the tasks is appropriate for the assessment of language use at this level.

The Quizzes are best done in class after the completion of a unit and after homework has been checked. They do not take long and are a valuable form of assessment.

In addition, there are five Progress Checks, which review the same units as the 'Use your English' revision units. They help you assess which grammatical areas you may need to return to. They also highlight individual weaknesses for future revision.

It might be best for you to collect the Quizzes and Progress Checks and correct them before returning them to the pupils with the score and your comments. Comments should be positive and encouraging wherever possible.

With some classes, it helps to create an atmosphere of competition. You can do this by announcing at the beginning of the book that the three pupils with the highest overall score at the end of the year will receive a special commendation certificate or prize.

#### Multi-ROM

The Multi-ROM packaged with each Pupils' Book contains

For the teacher:

60 minutes of recorded material from the Pupils'
Book, including all the Presentation cartoons and
the final Speaking exercises. Some of the other
cartoons and dialogues are also recorded, to allow
pupils to listen and check their answers. This
material can be played on an ordinary CD player.
A (1) symbol indicates when an exercise is
recorded.

#### For the pupils:

 extra practice exercises and games which can be done on a home computer. For each unit, there are up to five extra exercises including at least one listening exercise, as well as a final game to make learning fun. There are also five revision units for further consolidation. Only vocabulary that has been seen in the Pupils' Book is used, to facilitate pupils' understanding and allow them to focus on the grammar.

# Key to the Pupils' Book

1 1 2 3 4	a an an an a	5 6 7 8	an a an a					2 1 2 3 4 5 6 7	He's. They're. He's They're We're It's
<b>2</b> 1 2	a, -, ar an, a,		-, a, c a, -, c					8	She's They're
3 1 2 3 4 5 6 7	two ph three k four so	ooxes oananas notos	s				5	1 2 3 4 5 6	isn't, She's 'm not, I'm 're not, They're isn't, He's aren't, We're aren't, You're
8		indows						1 2 3	c 4 f a 5 d b 6 e
1 2 3 4 5 6 7 8	three t	rries strawberr soys donkeys pabies ys	ries					<b>5</b> 1 2 3 4 5	Yes, I am. Yes, I am. / No, I'm not. Yes, he is. / No, he isn't. Yes, she is. / No, she isn't. Yes, they are. / No, they aren't. Yes, he/she is. / No, he/she isn't.
5 1 2 3 4 5 6 7 8 9	two fis three r two tee four dv two loo four fe two wo five mi	men eth wer aves et blves ice					6	6 1 2 3 4 5	Is Jenny from Spain? No, she isn't. She's from Australia. Is Costas from Greece? Yes, he is. Are Gina and Antonio from China? No, they aren't. They're from Italy. Is Juan from Italy? No, he isn't. He's from Spain. Are Nicole and Adrian from the USA? Yes, they are.
de bo	anges esks poks <b>Unit 2</b> is are are	-es glasses tomatoe buses watches	b es fli p	ies abies ies arties	-ves loaves wives knives	irregular women children mice sheep		6 7 1 2 3 4 5 6	Is Anna from Russia? Yes, she is. 's my name are you 's his name are we are they 's she

8				3	
1	's	6	s we	1	Brian is Zoe's friend.
2	'm	7	7 are	2	That is Dave's book.
3	It	8	3 's	3	Jenny is Brian's cousin.
4	are	ç	) 's	4	The mouse's name is Pinky.
5	re	10	) 's	5	Helen is this girl's sister.
				6	The woman's bag is red.
I	Jnit 3			4	•
1				1	is, It's
1	Thic	1	That	2	are, They're
1 2	This That	4 5	That	3	is, It's
3	This	6	These Thoses	4	are, They're
3	11115	O	1110363	5	are, They're
2				6	is, It's
1	is	5	are		
2	are	6	is	5	
3		7		1	Whose scarf is this? It's Zoe's.
4	are	8		2	Whose glasses are these? They're Brian's.
4	İS	0	is	3	Whose bag is this? It's Zoe's.
_				4	
3				5	Whose T-shirt is this? It's Adam's.
1	Is this a pret	-		6	Whose legs are these? They're Dave's.
_	Yes, it is. / N				,
2	Is that a nice				Unit 5
_	Yes, it is. / N				
3	Are those go			1	
	•		No, they aren't.	1	have got 5 have got
4	Are these co			2	has got 6 haven't got
	•		No, they aren't.	3	have got 7 has got
5	Is this a nice			4	haven't got 8 hasn't got
	Yes, it is. / N				
6	Is that a god			2	
	Yes, it is. / N	No,	it isn't.	1	hasn't got
				2	's got, hasn't got
4				3	's got, hasn't got
1	Their	4	Your	4	's got, hasn't got
2	my	5	Our	5	have got, haven't got
3	His	6	Her		
				3	
5				1	3 3 , 3 3 ,
1	our, My			2	
2	my, Our, you	ur, I	His	3	I haven't got a sister. / I've got sister(s).
3	Her, Your			4	My dad hasn't got a moustache. / My dad's got a
					moustache.
U	Jnit 4			5	My mum hasn't got short hair. / My mum's got short
1					hair.
1	Jenny's, Her			6	I haven't got brown eyes. / I've got brown eyes.
2	Brian's, His				
3	dog's, Its			4	
4	boy's, His			1	Has she got 5 Has he got
5	giraffe's, Its			2	
6	Zoe's, Her			3	, 3
	∠∪ <del>∪</del> 3, 17€1			4	, 3
2	'c	_	' <del>c</del>		3
1	'S 'a		'S ,	5	
2	'S	6	' <del>-</del>	1	
3	'S ,		'S ,	•	No, he hasn't. He's got a robot.
4		8		2	<u> </u>
				-	No, she hasn't. She's got a CD player.
					110, She hasht. She's got a CD player.

- Has Dave got a BMX bike? No, he hasn't. He's got a skateboard.
- Has Jenny got a robot? No, she hasn't. She's got a bike.
- Has Peter got a CD player? No, he hasn't. He's got a camera.
- Has Claire got a camera? 6 No, she hasn't. She's got a laptop.

### Use your English 1

- 1
- 1 a, These are cars.
- 2 an, Those are oranges.
- 3 a. These are teeth.
- 4 an, These are umbrellas.
- 5 a, Those are knives.
- 6 a. Those are watches.
- 7 an. These are elephants.
- 8 a, Those are buses.
- 2
- 1 are those bananas? They're Oliver's.
- are these fish? They're the children's. 2
- is this watch? It's Harry's.
- are those shoes? They're Helen's. 4
- is that T-shirt? It's Paul's. 5
- are these sandwiches? They're the boys'. 6
- 3
- 1 that 7 It's 2 my 8 are 3 Whose 9 dad's
- 4 10 our Mike's
- 5 11 Mr Brook's you
- 6
- 12 This

#### 4

#### **Audioscript**

- A: Look! That's Lisa, over there.
- B: Has she got short hair?
- A: No, she's the girl with the long, dark hair. Her skirt is white.
- B: Oh, right. So, that's Lisa. OK.
- ...and that is Kim. She's got short, dark hair and a white shirt.
- B: Is she with Lisa?
- A: Yes, she is. She's Lisa's best friend.
- B: Fine. Lisa's got long hair, Kim's got short hair.
- A: That's right.
- 3
- A: Is that Harry?
- B: Who?
- The boy with the red hair. A:
- No, Harry's hair is blond. Wait! That's Harry!
- A: Where?

- B: There! He's got a bottle of orange juice.
- A: Ah, yes. You're right.
- A: Who is Lianne?
- B: She's got long blond hair and a green T-shirt.
- A: A green T-shirt? That girl's got long, blond hair but her T-shirt is blue.
- B: Sorry! Blue T-shirt! My mistake!
- A: No problem!
- 5
- A: Look, that's Ben and Tom!
- B: Are they brothers?
- A: Yes, they are. They're twins.
- B: Who's Tom and who's Ben?
- A: Tom's got the ball. Ben's the boy with the green baseball cap.
- B: And the girls?
- A: They're Oliver's cousins. He's the boy with the red hair.
- B: Oh, yes. There he is.
- 5
- 1 Who's got red hair? Oliver.
- 2 Who are twins? Ben and Tom.
- Who's got a blue T-shirt? Lianne. 3
- 4 Whose cousins are the two girls? Oliver's.
- 5 Who's got long dark hair? Lisa.
- Whose friend is Kim? Lisa's.

#### Unit 6

- 1
- 1 5 in front of next to 2 behind
- 3 between
- under
- on
- 2

2

- 1 behind
- 5 in 6
- near 3 on
- 7 next to

between

- 4 in front of
- 8 under

- 3
- 1 is, She's in
- 2 is, It's next to
- 3 are, They're on
- 3 are, They're in
- 4 is, It's behind
- 5 is. He's in
- 7 is, It's next to
- 8 are, They're under
- 4
- 1 Where's Zoe? She's near
- 2 Where are the dogs? They're under
- Where's Corky? He's in 3
- Where are the rabbits? They're behind
- Where's Dave? He's between

6	Where's Peter? H			Unit 8
7	Where's Claire?	She's next to	1	
			1	Can, Yes, she can.
U	Jnit 7		2	Can, No, they can't.
1			3	•
1	Tl	5 Theorem	_	Can, No, he can't.
1	There's	5 There are	4	
2	There are	6 There's	5	Can, No, they can't.
3	There are	7 There are	6	Can, No, he can't.
4	There's	8 There's	7	
			8	Can, Yes, she can.
2				
1	Is there, Yes, ther	e is.	2	
2	Are there, No, the	ere aren't	1	can, can't
3	Is there, Yes, ther	e is.	2	can, can't
4	Are there, No, the	ere grenit.	3	
5	Is there, No, there		4	
6	Are there, Yes, th		5	
7	Are there, No, the		6	
8	Is there, No, there		7	
0	is there, ino, there	# 1511 t.	-	
_			8	can't, can
3				
1	There are four.		3	
2	There is one.		1	but 4 and
3	There are two.		2	and 5 but
4	There is one.		3	but 6 and
5	There are three.			
			4	
4			1	Can he fly? No, he can't.
1	There are two cir	nemas	2	-
2	There isn't a zoo.		3	Can it climb a tree? Yes, it can.
3			4	
	There are two su	-	5	Can she sing? Yes, she can.
4	There isn't a bus			Can he paint? Yes, he can.
5	There are two po		6	Can it drive a car? No, it can't.
6	There are three s		_	
7	There isn't a spor		5	
8	There is one mus		1	Can you ride a bike?
9	There is one libro			Yes, I can. / No, I can't.
10	There are three of	cafés.	2	Can your friend play the guitar?
				Yes, he/she can. / No, he/she can't.
5			3	Can your dad swim?
1	Is there a museur	m? Yes, there is.		Yes, he can. / No, he can't.
2	Are there three c	inemas? No, there aren't.	4	Can elephants speak English?
3		p? No, there isn't.	-	No, they can't.
4	,	chools? Yes, there are.	5	Can parrots fly?
5	Is there a museur		3	Yes, they can.
				ies, tiley cuit.
6		rks? Yes, there are.		
7	Is there a zoo? N		6	
8	Are there three c	afés? Yes, there are.	1	They can play the piano.
			2	Can you play music?
6			3	Sarah can ride a horse.
(St	udents' own answ	ers)	4	Can you answer the question?
			5	We can't climb this tree.
7			6	Can your sister run fast?
1	ľm 5	's		•
2		there	7	
3		ls	1	can point
4	library		2	can't
+	iibi ai y		3	
				can't
			4	play basketball

5	can ride				3			
6	skate				1	d	4	α
7	play				2	е	5	b
8	can fly				3	f		С
9	can spec	ık						
					4			
	Jnit 9				1	it	5	them
					2	them	6	it
1		_			3	him	7	her
1	g	5	d		4	it	8	them
2	f	6	С		·			
3	b	7			5			
4	h	8	а		1	me, it	4	us
					2	him	5	you
2					3	her	6	them
1	Please d	on't op	en		5	1101	O	ulelli
2	Help				6			
3	Don't tall	<			<b>6</b> 1	it	4	ma
4	Wash						4	me
5	Don't sit				2	them	5	her
6	Take				3	him	6	us
7	Listen				_			
8	Don't eat				7			
					1	I can't talk		
3					2	Brian's with		
1	Don't eat	in the	classroom.		3	We're in fro		
2	Listen to	the tec	acher.		4	They can't		
3	Answer t	he tea	cher's questions.		5			prise for me!
4			ics in the classroom.		6	The childre	n ar	e with them.
5	Don't list	en to n	nusic in the classroon	١.				
6	Sit at you	ır desk	ζ.		8			
	,				1	а		С
4					2	b		С
1	can	4	can		3	С	6	α
2	can't	5	can					
3	can't	6	can't		9			
Ü	oun t	ŭ	our c	24	1	you	6	her
5					2	They	7	She
1	can't swi	m			3	them	8	1
2	can't use				4	it	9	us
3	can't eat		nk		5	it		
4	can't tak		IK .					
5	can't pla					Use your E	ngl	ish 2
6	can't fee					,		
O	cuit lee	J			1	diasseint		
	Jnit 10			26		dioscript	~~ ~	n the chair
	Juit 10				1	There's a b		
1					2			e pens under the table.
I		me			3	Corky is ne		
you	J	you			4	Zoe's behin		
he		him			5		wo	photos between the window and the
she	9	her			_	door.		
it		it			6			ooks on the sofa.
we		us			7			basket near the door.
you	J	you			8	Zoe is in fro	ont c	or the sora.
the		them			1	Picture B		
	-				2	Picture A		
2					3	Picture A		
1	them	5	me		4	Picture B		
2	him	6	her		5	Picture B		
3	us	7	me		6	Picture A		
	them	8	us					
4		-						

7 8	Picture B Picture A	1	Jnit 11	)		
2		<b>-s</b>		-es		-ies
	There's habine	loo	ks	watc	hes	cries
1	There's, behind	sta	ys	does		flies
2	There's, between	run	•	wash	ies	studies
3	There are, under	swi	ims	teach	nes	
4	There are, near	live	es.			
5	There's, on	eat				
6	There are, under	buy				
7	There's, in front of	υu,	, ,			
8	There are, in	2				
		1	liko	_	studies	
3			like	5		
1	Where's Zoe in Picture A?	2	plays	6	read	
	She's in front of the sofa.	3	speaks	7	get up	
	Where's Zoe in Picture B?	4	live	8	teaches	
	She's behind the sofa.					
2	Where are the pens in Picture A?	3				
	They're under the table.	1	gets up	4	get up	
	Where are the pens in Picture B?	3	does	5	go to	
	They're on the table.	3	watches	6	play	
3	Where's the bag in Picture A?					
	It's between the sofa and the door.	4				
	Where's the bag in Picture B?	1	doesn't	5	don't	
	It's on the chair.	2	don't	6	doesn't	
4	Where are the photos in Picture A?	3	don't	7	doesn't	
	They're near the window.	4	doesn't	8	don't	
	Where are the photos in Picture B?					
	They're between the window and the door.	5				
5	Where's Corky in Picture A?	1	Does Johr	ı play	football in	the morning?
	He's next to the TV.		No, he do	esn't.	He plays fo	ootball in the afternoon.
	Where's Corky in Picture B?	2	Does Julio	ı teacl	n Maths in	the afternoon?
	He's in front of the door.		No, she d	loesn't	. She teach	nes Maths in the morning.
6	Where's the basket in Picture A?	3	Do Harry	and E	mma go o	out with friends in the
	It's between the sofa and the chair.		afternoor	1?		
	Where's the basket in Picture B?		No, they	don't.	They go ou	it with friends in the evening.
	It's between the sofa and the door.	4	Does Johr	n go to	school in t	the evening?
			No, he do	esn't.	He watche	es TV in the evening.
4		5	Does Julio	a pain	t pictures in	n the evening?
1	Can Helen play football? No, she can't.					t pictures in the afternoon.
2	Can Nick ride a bike? Yes, he can.	6				sick animals in the evening?
3	Can Sandra swim 200m? Yes, she can.		No, they	don't.	They go ou	it with friends in the evening.
4	Can Nick speak Italian? No, he can't.					
5	Can Helen ride a bike? Yes, she can.	U	Jnit 12	)		
6	Can Sandra play football? Yes, she can.	1				
		1	sometime	es	5	always
5		2	always			sometimes
1	b them	3	never			usually
2	c Can I take	4	often			,
3	a me					
4	b Don't	2				
5	a Where's	1	She some	etimes	rides her l	bike in the park.
6	a her	2			to bed at 9	•
7	a him	3				na on Wednesday.
8	c Listen	4				on Sunday morning.
		5	She neve			, - 5
		6	He alway	s doe	s his home	work on Friday.

3 2 Peter usually visits a friend. He sometimes reads 1 have 5 don't have comics. 2 Do ... have 6 Does ... have 2 Sylvia always listens to music. She never watches TV. 3 don't 7 does Chris often skates in the park. He sometimes plays 4 have 8 doesn't have computer games. 4 Victoria usually goes out with friends. She never stays Unit 14 at home. 1 e –ing (double consonant) -ing 4 -ing 1 Does Sylvia always listen to music? playing running riding Yes, she does. swimming going leaving 2 Does Victoria often skate in the park? buying writing sitting No, she doesn't. laughing closing 3 Does Chris sometimes play computer games? Yes, he does. 2 4 Does Victoria usually stay at home? 's 1 5 is No, she doesn't. 2 re 6 re 5 Does Peter always watch TV? are 7 's No. he doesn't. 4 re 8 'm 6 Does Sylvia often go out with friends? No. she doesn't. 3 1 isn't wearing 5 2 aren't eating 1 My cousin, Ralf, never gets up aren't doing 3 2 He usually gets up isn't listening 4 3 He never goes isn't riding 4 Do you always go to bed 6 isn't sleeping 5 I sometimes go to bed 7 'm not reading I often get up 6 aren't swimming 6 4 (Students' own answers) Is Tom studying - b Is Mum working - e 2 7 Are you writing – a 1 live Are they laughing – c 2 often play 5 Is it raining – f 3 likes 6 Am I sitting – d 4 sings 5 plays 6 usually reads Is the girl taking a photo? 7 plays Yes, she is, 8 sometimes go 2 Are the dogs jumping? 9 watch Yes, they are. 10 do ... usually do 3 Is Brian eating a banana? No, he isn't. Unit 13 4 Is Zoe laughing? 1 Yes, she is. 1 doesn't have 5 Are the clowns wearing red shoes? 2 has Yes, they are. 3 has 6 Is the baby looking at the clowns? 4 has No. it isn't. 5 have 7 Are the mice sleeping? 6 have No, they aren't. 7 don't have 8 Is the cat running? 8 doesn't have Yes, it is. 9 has

10 has

6 5 Claire and Anne study French. 1 The girl isn't talking to Dave. She's taking a photo. 6 Brian isn't having a guitar lesson. He's reading a The clowns aren't wearing black T-shirts. They're 2 comic 7 Zoe isn't going to the library. She's skating. wearing yellow T-shirts. 3 Brian isn't drinking lemonade. He's eating a sandwich. 8 Dave and Pete aren't playing basketball. They're The acrobats aren't jumping. They're climbing. listening to music. 4 5 The baby isn't sleeping. It's crying. 9 Corky is watching 'Star Pets' on TV. He's sleeping. Zoe isn't crying. She's laughing. 10 Claire and Ann aren't studying French. They're playing 6 7 Dave isn't reading a comic. He's drinking. The dogs aren't running. They're jumping. 8 5 7 1 'm writing 1 are you doing? 2 like 2 I'm watching 3 'm sitting 3 is Zoe doing? 4 's drinking ' m eating 4 She's reading 5 Adam and I are playing 6 do 6 I'm coming 7 comes Are ... having 8 1 's watching 6 2 isn't talking Does Giovanna usually do her homework on Saturday? 3 's listening Yes, she does. Is Giovanna doing her homework at the moment? No, 4 's dancing 5 's visiting 6 3 Does her grandmother always visit her on Sunday? are studying 7 'm writing Yes, she does. are ... doing Is her mum eating lemon ice cream? No, she isn't. Use your English 3 Unit 15 1 1 (Possible answers) 1 drives, is riding I go to school at 8 o'clock in the morning. 2 eats, is eating My mum goes to work at 9 o'clock. 2 3 wear, are wearing drinks, is drinking I do my homework at ... 4 I get my pocket money on ...day. 5 play, are playing We have dinner at ... My sister / brother / friend watches TV at ... 2 1 No, he doesn't. Yes, he is. I go to the cinema at the weekend / on Sundays. My mum/dad goes to bed at ... 2 Yes, he does. No, he isn't. 3 Yes, they do. No, they aren't. 2 No, she doesn't. Yes, she is. 4 1 usually gets up loves 5 Yes, they do. No, they aren't. 2 doesn't have 6 doesn't have 3 doesn't like 7 in 3 4 at 8 never takes 1 every day 2 today 3 usually (Students' own answers) 4 at the moment 5 every Saturday 6 at the moment **Audioscript** 7 always It's half past eleven on Saturday. 8 now A: That's Dave, isn't it? The tall boy. He's playing basketball. B: No, that isn't him. Dave's riding his bike over there. 1 Brian has a guitar lesson. Look. 2 Zoe goes to the library.

A: Oh, yes. You're right.

3 Dave and Pete play basketball.4 Corky watches 'Star Pets' on TV.

#### It's three o'clock on Saturday.

- A: I have four tickets for the cinema.
- B: Are Dave and Peter coming with us?
- A: No, the tickets are for Jenny and Vicky. The boys are playing basketball today.

### It's half past four on Tuesday.

- A: Where's Zoe?
- B: She and Brian are studying for a test.
- A: Are they in Zoe's room?
- B: No, they're in the living room.

## It's ten o'clock on Wednesday.

- A: Is Brian with you?
- B: No, he's still in his classroom.
- A: What's he doing?
- B: He's doing a History test.
- A: Ouch.

#### It's one o'clock on Wednesday.

- A: Claire, I think you're reading my book.
- B: No, I'm not!
- C: Zoe's right! Look, her name's on the book.
- B: What? Oh, no! Sorry!
- A: Oh look! I'm reading your book!

#### It's five o'clock on Thurdsay.

- A: Hi, Nick!
- B: Hello Dave! What are you doing here?
- A: I'm with my friends. Brian's buying a new pair of jeans.
- B: Oh! I'm getting a new pair of jeans, too.
- 5
- 1 's playing
- 2 's he doing
- 3 does
- 4 are you going
- 5 are going
- 6 Do you always go
- 7 'm reading
- 8 always watch

#### Unit 16

1	α	7	а
2	some	8	a
3	some	9	some
4	some	10	some
5	an	11	some
6	some	12	some

- 2
- 1 a, some
- 2 some
- 3 some
- 4 some, some, a, a
- 5 some, a

- 3
- 1 are some, aren't any
- 2 are some, aren't any
- 3 are some, aren't any
- 4 are some, aren't any
- 4
- 1 Is there any sugar? Yes, there is.
- 2 Are there any biscuits? No, there aren't.
- 3 Is there any coffee? No, there isn't.
- 4 Are there any crisps? Yes, there are.
- 5 Is there any milk? Yes, there is.
- 6 Are there any lemons? No. there aren't.
- 7 Are there any sweets? Yes, there are.
- 8 Is there any tea? No, there isn't.
- 5
- 1 Have you got any sandwiches? No, but I've got some bananas.
- 2 Have you got any orange juice? No, but I've got some lemonade.
- 3 Have you got any apples?
  No, but I've got some strawberries.
- 4 Have you got any milk? No, but I've got some yoghurt.
- 6
- 1 I'd like a cheeseburger and a banana, please.
- 2 I'd like a green salad and some chips, please.
- 3 I'd like an apple and some lemonade, please.
- 4 I'd like some soup and a sandwich, please.
- 5 I'd like some chocolate ice cream and some biscuits, please.
- 6 I'd like a pizza and some water, please.
- 41 ID 37
  - 1 some 4 some 2 a 5 a
    - 3 any
    - 9
    - 1 How many, About twelve
    - 2 How much, Three bottles
    - 3 How much, One bowl
    - 4 How many, Twenty
    - 5 How many, Eight
    - 6 How many, About fifteen
    - 7 How much, Three bottles
    - 8 How many, Eighteen

40	<b>11</b> 1 2 3	How many How much How much		How many How many		<b>5</b> 1 2 3 4	Let's play Let's watch Let's listen Let's go		
	U	Jnit 17				5	Let's visit		
	<b>1</b> 1 2	I love / like / ha I love / like / ha	ıte classic	al music.			Let's leave		
	3 4	I love / like / ha I love / like / ha			es.	<b>1</b> 1	d	5	g
	5	I love / like / ha				2	a	6	b
	6	I love / like / ha	ite tests.			3	С	7	f
	<b>2</b> 1	Dave loves playi	ing baske	tball.He likes cor	nics. He	2	е		
	_	hates dancing.				1	mustn't	4	
	2	Zoe and Brian lo cinema. They ha			to the	2	must must	5 6	
		omoma. moy no	ato gotting	, ap carry.		_			
	3	Door Davo lovo	dancina?	No, he doesn't. H	do hatas	<b>3</b>	Corky must	eat	fruit every day.
42	1	dancing.	duncing:	No, he doesn't. I	ie nates	2			etimes drink fruit juice
	2	Do Zoe and Bria	ın hate m	usic? No, they do	n't. They	3			at chocolate.
	3	love music. Does Jenny love	chicken s	oun? No she doe	ssn't She	4 5	Corky can s		etimes drink milk. at sweets.
	3	hates chicken so		oup. 140, 5110 doc	Jirt. Sile	6	Corky must	eat	vegetables every day
	4	Does Dave hate	comics?	No, he doesn't. H	e likes	7 8	,		etimes eat cake. rink fizzy drinks.
	5	comics.  Do Zoe and Bria	ın like get	ting up early? No	o, they don't.	9	,		ık water every day.
		They hate gettin	g up early	у.	.,,		•		, ,
	6	Does Jenny love	dogs? Ye	s, she does.		<b>4</b> 1	can I take		
	U	Init 18					can		
	1						mustn't	sh	
	1	wants to be					Can wata mustn't	<b>,</b> 11	
	2	doesn't want to v	work			6	must		
	4	doesn't want to	qo				Can go	•	
	5	wants to be					can com	E	
	6	don't want to tid	У			10	must		
	2					5			
	1	do you want to b	oe			1	must have		
	2	want to be want to help				2	must eat		
	4	does want to	be			3 4	must drink can eat		
	5	wants to be				5	mustn't sit		
	6 7	wants to write Does want to	be			6	must exercis	se	
	8	wants to write				7 8	must play mustn't go		
$\sim$	2					9	must sleep		
45	3 (Stu	udents' own answ	vers)			6			
7.7			,			<b>6</b> 1	can		
	4	6 4	h			2	must		
	1 2	c 4 f 5	b a			3	can		
	3	e 6				4	must	<b>س</b> '4	

5 mustn't / can't

- mustn't / can't 6
- 7 can
- 8 can

# Use your English 4



#### **Audioscript**

- A: Mum wants some apples.
- B: Are four apples OK?
- A: No, she wants to make an apple pie.
- B: ... eight, nine, ten. OK?
- A: Yeah, fine.
- 2
- A: I need some pens.
- B: Here's a packet. It's got blue and black pens..
- A: How many pens are there in it?
- B: Four.
- A: Let's take two packets then.
- 3
- A: Lucy, I've got the milk. Can you get some sugar, please?
- B: Sure, Dad. How much?
- A: One kilo. I think one packet of sugar is one kilo, so get one packet.
- B: Right.
- B: Look, Dad! Chocolate eggs! Can we get a box, please?
- A: A box?
- B: Yes, they're little chocolate eggs!
- A: All right. But you can only eat two chocolate eggs a
- B: Thanks, Dad!
- 5
- A: Do you want strawberry or banana yogurt?
- B: Strawberry, please.
- A: Strawberry... strawberry... No strawberry.
- B: Banana's fine, too.
- A: Right.
- B: Here's some fruit juice. Do we want one big bottle or two small bottles?
- A: A big bottle is fine. Look at those glasses. What do you think?
- B: They're OK.
- A: We need some glasses for the party on Saturday. Let's get twelve. No. Not twelve, six.
- B: There are six glasses in this box.
- 1c Ten
- 2b four
- 3b How much
- 4a a box of
- 5c isn't any strawberry
- 6a How many glasses

- 2
- reading
- 2 listening
- to be 3
- 4 getting
- 5 playing
- to play
- 3

(Students' own answers)

- 4
- 1 must much 2 want playing 3 like 7 can 4 many 8 getting

Zoe and Brian love swimming in the summer

was

#### Unit 20

- 1 1 was
- 2 was was 3 were 7 were

4

5

- were 8 were
- 2
- He wasn't at the cinema. He was at the park. 1
- 2 She wasn't at home. She was at the swimming pool.
- They weren't at the park. They were at the zoo. 3
- He wasn't at home. He was at Aunt Pat's house. 4
- She wasn't at Zoe's house. She was at home.
- They weren't at the library. They were at the cinema.
- 3
- Suzie was at the zoo yesterday morning.
- 2 Zoe and Vicky were at the shops yesterday afternoon.
- Peter was at the cinema last night. 3
- Brian and Dave were at the supermarket yesterday mornina.
- Claire and Ann were at the library yesterday 5 afternoon.
- 6 Adam was at home last night.
- 4
- Was Suzie at home yesterday morning? No, she 1
- Were Zoe and Vicky at the shops yesterday afternoon? Yes, they were.
- Was Peter at Dave's house last night? No, he wasn't.
- Were Brian and Dave at the supermarket yesterday morning? Yes, they were.
- 5 Were Claire and Ann at the park yesterday afternoon? No, they weren't.
- Was Adam at home last night? Yes, he was.
- 5
  - 1 was
  - 2 was
  - 3 was
  - 4 were

5 6 7 8 9 10	was were were was were were			6 7 8 9	shouted Did ope didn't Did cry didn't stayed		
6 1 2 3 4 5 6 7	She was at a fr Because it was The food was fo She was at Bric Dave was there Yes, it was. They were in th	for girls only. antastic. an's house on Su e too.	·	1 1	eat, ate go, went have, had get, got buy, bough drive, drov make, ma meet, met	/e de	
1	_				see, saw		
-ea		-d	-ied		give, gave		
pla	ked ved	lived liked	tidied tried	2			
•	aned	closed	carried	1	С	4	b
wal	ked	danced		2	е	5	f
				3	α	6	d
2							
1	watched			3		4	diamete
2	knocked			1 2	made wrote	5	drank
3	tidied			3	saw	6	bought ate
4	visited			3	SUVV	O	ate
5	picked snowed			4			
6 7	called			1	went	5	ate
8	finished			2	bought	6	drank
O	IIIISIICU			3	bought	7	met
3				4	went	8	drove
1	helped			•	***************************************	Ū	0.010
2	cooked			5			
3	washed			1	Zoe didn't	read	a book. She read a magazine.
4	visited			2			his kite. He flew his model plane.
5	climbed			3	Dave didn	't eat	a sandwich. He listened to music.
6	picked			4	,		e a horse. She rode a bike.
7	stayed			5			n to music. He slept.
8	watched			6	Corky didr	ı't dri	nk orange juice. He drank milk.
4				<b>6</b> 1	Did thoy a	o No	thou didn't
(511	idents' own ans	wers)		2			o, they didn't. o, she didn't
5				3			ave fly, No, they didn't.
	didn't clean cle	aned		4			Yes, they did.
2	<ul><li>1 didn't clean, cleaned</li><li>2 didn't tidy, tidied</li></ul>						, No, she didn't.
3	didn't watch, we			5 6			No, he didn't
4	didn't help, help					,	
5	didn't want, wa			ι	Jnit 23		
				1			
6				1	h	5	С
1	cleaned			2	f	6	
	locked			3	a	7	3
	Did knock			4	b	8	-
4	did						

2 1 2 3 4 5 6	Who What Whose Where When How many	3 1 2 3 4 5 6	She isn't going to take They aren't going to bring He isn't going to make They aren't going to bring He isn't going to get She isn't going to buy
3 1 2 3 4 5 6	What is your name? When is your birthday? How many brothers and sisters have you got? Why are you leaving? Where are you going? When can I see you again?	4 1 2 3 4 5 6	is going to clean the living room is going to make a cake are going to paint the chair is going to buy a CD player is going to watch TV are going to play tennis
<b>4</b> 1 2 3	does the film start did you do, did you see were you, did you buy, did it cost	<b>5</b> 1	Is Zoe going to paint her bedroom? No, she isn't. She's going to clean the living room. Is Vicky going to eat breakfast? No, she isn't. She's going to make a cake.
<b>5</b> 1 2 3 4	Who was What did she want Where is he Why did he go	3 4 5	Are Pete and Dave going to sit in the garden? No, they aren't. They're going to paint the chair. Is Brian going to buy a computer? No, he isn't. He's going to buy a CD player. Is Corky going to read a book? No, he isn't. He's going
5	Where are you going When is dinner / When will dinner be	6	to watch TV.  Are Zoe and Vicky going to listen to a CD? No, they aren't. They're going to play tennis.
Wh Wh Wh Wh	w old are you nen is your nere do you live nen do you get up nat do you eat no is your	6 1 2 3 4	'm 5 are going 6 go not 7 're to 8 are
<b>7</b> 1	How old are you?	1	dioscript
2 3 4 5 6	How many cousins have you got?  When do you do your homework?  Where did you go last Saturday afternoon?  How much popcorn can you eat?  What is your favourite sport?	A: B: A: B:	Hi, Beth! Hi Susan! Monday morning, again! Oh, well Did you have a good weekend, Beth? Oh, yes. I went to London with my parents. We took the train.
1 1 2	Jnit 24  d 4 b	B:	Did your sister come with you?  No, she didn't. She stayed with my grandmother.  What did you do in London?  We went to the theatre. We saw the musical, 'Star Parade' on Friday evening.

- 2 1 Brian's going to take
- 2 Dave's going to bring
- 3 Zoe and Brian are going to make
- 4 Brian and Dave are going to buy
- 5 Zoe is going to get
- 6 Dave is going to bring

- A: Did you like it?
- B: Yes, I did. It was very funny. But it was three and a half hours long!
- A: Wow!
- B: Yes, and I was really hungry, but it was late and I went to bed without dinner!
- A: Did you go shopping the next day?
- B: Yes, we did. We went on Saturday morning. I bought these jeans. Do you like them?
- A: They're cool!

- B: Then we visited my aunt and uncle. We had lunch with them at a café next to the river! Then we all went for a walk in the park. What about your weekend?
- A: It was OK. I went to David's party on Saturday...
- B: Did you? Tell me all about it....
- A: Well, Debbie and Ben came to my house and we....
- 1 a 5 b 2 b 6 b 3 a 7 a
- 4 a

#### 2

The correct order is: c, a, b, d, g, f, e, h

- 1 took the train to London
- 2 went to the theatre
- 3 finished late
- 4 went to bed without dinner
- 5 bought some jeans
- 6 visited her aunt and uncle
- 7 had lunch at a café
- 8 went for a walk

#### 3

(Students' own answers)

- 4
- 1 How are you
- 2 Where were you
- 3 What did you do
- 4 Who is Denise
- 5 How old is she

# 5

- 1 I'm going to get up early. / I'm not going to get up early.
- 2 I'm going to play with my friends. / I'm not going to play with my friends.
- 3 I'm going to listen to music. / I'm not going to listen to music.

#### 6

1 Why 5 Whose 2 eat 6 fly 3 saw 7 much 4 have 8 going

The hidden message is: Bye, have fun!

### **Key to the Photocopiable Quizzes**

#### Quiz 1

#### Α

- 1 an 4 a 2 a 5 a 3 an
- В
- 1 men 4 babies 2 boys 5 fish
- 3 feet

#### C

1 He's 4 They're
2 We're 5 She's
3 It's 6 They're

#### D

- 1 No, I'm not.
- 2 Yes, she is./No, he isn't.
- 3 No, she isn't./Yes, she is.
- 4 No. he isn't./Yes. he is.
- 5 Yes, I am./No, I'm not.
- 6 Yes, they are.

## Quiz 2

#### Α

- 1 This is a nice T-shirt
- 2 Those are good boots.
- 3 These are cool shoes.
- 4 This is a great watch.
- 5 This is an awful dress.
- 6 That is a good mark.

#### В

- 1 her 4 Her 2 Their 5 our
- 3 your

#### C

- 1 Our teacher's car is green.
- 2 That is Helen's sister.
- 3 Corky is Zoe's parrot.
- 4 The dog's name is Ben.
- 5 My brother's bike is cool.
- 6 It is Jenny's computer.

#### D

- 1 Yes, she has.
- 2 Yes, I have./No, I haven't.
- 3 Yes, she has./No, she hasn't.
- 4 Yes, he/she has./No, he/she hasn't.
- 5 Yes, I have./No, I haven't.
- 6 Yes, he has.

#### Quiz 3

#### Α

1	in	4	behind
2	in	5	next to
3	under	6	on

#### В

1	are	4	are
2	is	5	are
3	are	6	is

#### C

1	there's	4	α
2	two	5	isn't
3	library	6	there

#### D Quiz 6 1 Yes, there are. Α 2 No. there gren't. 1 has have 3 No. there isn't. 2 have 5 has 4 Three. 3 have 5 Yes, there is. 6 No, there isn't. В I don't have a parrot. 1 Quiz 4 2 My mum has a bike. Α They don't have milkshakes. Corky doesn't have a T-shirt. 1 Penny can dance but she can't sing. 4 2 She can't drive but she can act. 5 I have a baseball cap. Ben and Emma can sing and they can act. We have a DVD player. 6 4 They can't dance and they can't drive 5 Marco can sing and he can act. C He can dance but he can't drive. 6 1 Are you sitting on your chair? - d Yes, I am. 2 Are you writing a letter? – b No, I'm not. Is it snowing? - f No, it isn't? В 3 1 I can't play the piano. 4 Is your Dad working today? – a Yes, he is. 5 Is your Mum sleeping? - e No, she isn't. 2 Can you sing? Are your friends going to the swimming pool? - c No, 3 My friend can play tennis. 4 He can't answer the question. they aren't. Can you drive a car? 5 6 I can ride a bike. D 1 writing C 2 raining watching 1 No, you can't. Yes, you can. 3 2 No, you can't. 5 No, you can't. 4 laughing. reading 3 Yes, you can. 6 Yes, you can. 5 6 are you doing D 1 her 4 them Quiz 7 it 2 5 me Α 3 him 6 us 1 PC 4 PC 2 PS PS 5 Quiz 5 PS PS 3 6 Α 1 don't doesn't В 2 likes play 1 play, 're playing 2 wears, 's wearing 3 get 3 read, 'm reading В 4 go, 're going 5 1 at eat, 'm eating 4 on 2 in 5 every drinks, 's drinking 3 at C C 1 every Saturday 1 I sometimes read comics. 2 every day We usually eat fish on Fridays. 3 at the moment 2 3 My mum never drinks coffee. 4 usually Dave always gets up late on Mondays. 5 4 today I often go out with friends. D 1 'm writing 2 (Students' own answers.) do 3 'm sitting 4 is playing 5 is taking

like

	):- 0			D		
	Quiz 8			<b>B</b>	He wasn't at the	park. He was at the supermarket.
Α				2		the swimming pool. They were at the
1	some	4	some	_	supermarket.	are swimming pool. They were at the
2	some	5	α	3		an's house. He was at the park.
3	an			4		the shops. They were at the park.
_				5		e cinema. She was at the park.
В				6		ve's house. He was at home.
1	How many					
2	How many			С		
3	How much			1	Where were you	u yesterday morning?
4 5	How many How much			2		me yesterday evening?
5	HOW IIIUCII			3	Who was with y	ou?
С				4	Where were you	u on Saturday afternoon?
1	α	4	some	5	Was the weather	er good?
2	any	5	any			
3	some	6	a	C	Quiz 11	
9	301110	•	~	A		
D				1	I wrote an e-mo	ril
1	swimming			2	She didn't close	
2	dogs			3	We didn't play g	
3	getting up e	arlv		4	I gave Dad a pr	
4	loves playing			5	I didn't have a s	
5	likes reading					
6	hates dancir			В		
		•		1	watched 4	made
	Quiz 9			2	played 5	saw
A				3	cleaned 6	ate
<b>7</b>	I want to be	fam	ious			
2				C		
3	•			1	went 4	flew
4	•		to work in an office.	2	met 5	saw
5			want to visit their friend.	3	had 6	ran
6	•	•				
<ul><li>6 We don't want to go to the cinema.</li><li>7 I don't want to tidy my room.</li></ul>		-	D			
				(Stu	udents' own ansv	vers.)
В						
1	b	4	d	C	Quiz 12	
2	а	5	С	Α		
3	е	6	f	1	What	
				2	How	
C				3	How many	
1	mustn't	4	mustn't	4	Where	
2	must	5	must	5	Why	
3	must					
				В		
D				1	What did you do	
1	Can	4	can't	2	Whose car is the	
2	can	5	must	3	Who is your fav	
3	mustn't			4	When is your bi	
				5	How much suga	r have we got?
	Quiz 10			_		
Α				C		. ,
1	were	4	was	1	Zoe and Brian o	ire going to
2	was	5	were	2	Brian's going to	
3	was			3	Zoe's going to	
				4	Zoe's going to	use mainer to
				5	Zoe and Brian o	ire going to
				6	Brian's going to	

# **D** 1 2

- 1 Is your mum going to make a cake today?
- 2 Are you going to watch TV?
- 3 Is it going to rain?
- 4 Is your brother going to clean his bedroom?
- 5 Are you mum and dad going to visit their friends?
- 6 Are you going to do your homework

## Key to the photocopiable 'Use your English' tests

# Use your English (Units 1-5)

#### Α

- 1 an These are iguanas.
- 2 a Those are buses.
- $3 \quad a$ Those are mice.
- 4 an These are apples.
- 5 a -Those are girls.
- 6 a These are fish.
- 7 an Those are oranges.

## В

- 1 Brian is Zoe's friend.
- 2 The man's car is green.
- 3 Jenny is this boy's cousin.
- 4 My teacher's bag is red.
- 5 That is my friend's house.
- 6 The parrot's name is Corky.

## С

- 1 His 4 Her 2 Our 5 Their
- 3 my 6 Your
- D
- 1 Has she got
- 2 Has he got
- 3 Have we got
- 4 Has it got
- 5 Have they got
- 6 Have you got
- 7 Has it got

#### Ε

- 1 those
- 2 They're
- 3 aren't
- 4 brother's5 Whose
- 6 it
- 7 my
- 8 Have
- 9 haven't
- 10 I've
- 11 a
- 12 has
- 13 hasn't

## Use your English (Units 6-10)

# A

- 1 in
- 2 on
- 3 under
- 4 behind
- 5 in front of
- 6 next to
- 7 near
- 8 between

#### В

1 there 5 a 2 is 6 are 3 are 7 there 4 There 8 isn't

#### C

- 1 Can you fly? No, I can't
- 2 Can Corky fly? Yes, he can.
- 3 Can your teacher speak English? Yes, he/she can.
- 4 Can your friend drive a car? No, he/she can't.
- 5 Can dogs play football? No, they can't.
- 6 Can you write your name? Yes, I can.

#### D

- 1 Don't eat in the classroom.
- 2 Wash your hands.
- 3 Don't eat my sandwiches.
- 4 Listen to the teacher.
- 5 Don't write on your book.
- 6 Please don't open the window.

## Ε

- 1 talk to Yes
- 2 eat or drink No
- 3 read Yes
- 4 feed No
- 5 take No

# F

- 1 them 6 you 2 her 7 them 3 me 8 him 4 us 9 you
- 5 it

# Use your English (Units 11-15)

# A

- 1 have 5 have 2 has 6 have 3 doesn't 7 have 4 don't
- В
- 1 like 4 lives 2 gets up 5 go
- 3 tidy

<b>C</b> 1 2 3 4 5 6 7 8 <b>D</b> 1	Does watch No, he doesn't. watches Does play No, she doesn't. plays	9 Do 10 go 11 No, they don't. 12 go 13 Does 14 do 15 No, he doesn't. 16 does	E 1 It's a lovely day. 2 Let's go to the park. 3 Let's have a picnic. 4 Let's take some photos.  F 1 Can 4 can 2 can 5 must 3 mustn't 6 mustn't	
2	are	8 re/are	Use your English (Units 21-25)	
3	'm/am	9 is	A	
4	aren't	10 is	1 Was	
5	Is	11 not	2 Yes, she was.	
6	isn't		3 Were	
			4 No, they weren't.	
Ε			5 Was 6 No, he wasn't.	
1	's playing	6 're wearing	7 Was	
2	's she doing	7 wear	8 Yes, he was.	
3	does	8 'm wearing	9 Was	
4	'm writing	9 Do you like	10 Yes, she was.	
5	go		10 103, 3110 1143.	
	Use your English (Unit	ts 16-20)	B 1 watched 6 ate	
Α	•		2 helped 7 snowed	
1	any 6 some		3 bought 8 finished	
2	some 7 a		4 wrote 9 had	
3 4	a 8 a some		5 went	
5			С	
5	any		1 No, I made a pizza.	
В			2 No, I played football.	
1	How many 6	How many	3 No, I went to the park.	
2	How many 7	•	4 No, I wrote some e-mails.	
3	How much 8		5 No, I drank some orange juice.	
4	How much 9	-	3 ,	
5	How much	•	D	
			1 I didn't go to the cinema last night.	
C			<ol><li>My friend didn't call me this morning.</li></ol>	
1	doesn't 6		3 I tidied my room last Saturday.	
2	be 7		4 You weren't at home yesterday.	
3	want 8		5 We didn't have a good time at my cousin's h	iouse.
4	to 9	don't	-	
5	want		<b>E</b> 1 Who 6 What	
D			1 Who 6 What 2 What 7 Where	
1	love playing		3 What 8 Why	
2	I like reading		4 Whose 9 How	
3	I hate		5 How	
4	love going to		J	
5	like		F	
6	hate playing		1 going 6 buy	
7	loves		2 to 7 l'm	
8	likes dancing		3 watch 8 not	
9	hates getting up		4 They're 9 you	
	- •		5 make	

# Teacher's notes for photocopiable activity sheets

# Unit 1

**Preparation:** Photocopy one activity sheet for every pupil in the class.

# Read and draw.

- Pupils must complete the drawings according to the numbers they read. Tell them to keep their drawings simple and be strict about limiting the time they have to draw.
- Give pupils about twenty seconds for each drawing. Count down the last ten seconds – ten ... nine ... eight ... – and insist they stop drawing when you reach one.
- Pupils can swap activity sheets to check each other's work.

# 2 Write the correct words under the pictures.

Pupils complete the captions for each picture.
 If necessary, write the singular version of each word on the board as a prompt.

#### **Answers**

- 1 two sheep
- 2 three women
- 3 four leaves
- 4 two glasses
- 5 three flies
- 6 four mice

# Unit 2

**Preparation**: Photocopy one activity sheet for every pupil in the class.

# Read, choose and complete.

- Pupils complete the dialogues using words chosen from the box.
- If you feel your class needs extra support, read out the completed dialogues and ask pupils to repeat each line of dialogue after you. Then ask them to complete the sentences in writing, working singly or in pairs.

#### **Answers**

- 1 Are you from Italy? No, I'm not. I'm from Spain.
- Who's that?It's my sister.Is she in your class?No, she isn't. She's eight years old and I'm ten years old.
- 3 This is my dog. He's very clever. What's his name? Sparky.

# Use the ideas below to make new conversations. Then act them out.

- Work through each dialogue orally, helping pupils to construct each line following the model in Exercise 1.
- Invite confident pupils to come to the front and act out the different situations. Encourage them to leave their activity sheets on their desks and act from memory. You can help them by writing key words on the board.

#### **Answers**

- 1 Are you from France? No, I'm not. I'm from the USA.
- Who's that?It's my brother.Is he in your class?No, he isn't. He's twelve years old and I'm ten years old.
- 3 This is my cat. She's very clever. What's her name? Candy.

# Unit 3

**Preparation**: Photocopy one activity sheet for every pupil in the class.

# **1** Complete the sentences.

- Ask pupils to read the first sentence and then write a sentence about the second picture.
- Go through question 1 with the class. Point out the words that change.

#### **Answers**

- 1 My T-shirt is cool.
- 2 Her hat is funny.
- 3 Our bags are heavy.
- 4 Their sunglasses are big.
- 5 Her dad is a doctor.
- 6 His name is Harry.

# Unit 4

**Preparation**: Photocopy one activity sheet for every pupil in the class.

# Write questions and answers.

- Pupils have to follow the lines to find out who each object belongs to. They must write questions beginning Whose, then write the answer, as in the example.
- Do the exercise orally first, then ask pupils to complete it in writing.

#### Answers

- 1 Whose jeans are these? They're Brian's.
- 2 Whose scarf is this? It's Zoe's.
- 3 Whose computer is this? It's Zoe's.
- 4 Whose bag is this? It's Zoe's.
- 5 Whose shoes are these? They're Dave's.
- 6 Whose sunglasses are these? They're Vicky's.

# 2 Draw your friend's things. Write.

- Ask pupils to draw an object belonging to friend: first an item in the singular (a bag, a book, a watch), then plural items (shoes, eyes, hands, books).
- Ask the class What can you draw? and list different possibilities on the board. Pupils then make their own choices.
- Pupils caption their drawings, e.g. This is Giorgio's T-shirt. These are Francesca's ears.

# Unit 5

**Preparation**: Photocopy one activity sheet for every pupil in the class. Cut each sheet in half along the dotted line. Give the A sheet to half the class and the B sheet to the other half of the class.

# **1** Ask and answer. Tick your friend's things.

- Explain the activity. Pupils have to find out about their friend's things by asking questions.
   They use the 'My things' pictures to answer questions about their own things..
- Demonstrate by giving the activity sheet to one pupil. Ask: Have you got a skateboard? Elicit a short answer: Yes, I have or No, I haven't. Hold up your own sheet and demonstrate how to draw a tick or a cross next to the pictures in the bottom row, depending on your partner's answer.
- Pupils work in A/B pairs. Say: Don't show your sheet to anyone.
- Pupils take turns to ask and answer about the things in the bottom row,

# 2 Write about your friend.

 Pupils use the information they gathered in the first activity to write sentences about their partner, using has got and hasn't got.

# Unit 6

**Preparation**: Photocopy one activity sheet for every pupil in the class.

# 1 Draw these things in your room.

 Pupil look at the six items shown along the top of the sheet. They copy them onto the picture entitled My room, wherever they choose.

# 2 Ask and answer. Draw the things in your friend's room.

- Put pupils in A/B pairs, moving them around so that they are working with someone they haven't worked with before. Tell them: Don't show your drawing to anyone.
- Pupils take turns to ask and answer about the six items: Where is the cat? etc. They complete the second picture – My friend's room – according to their partner's answers.
- Pupils write sentences about their own drawing. They can write on the back of the sheet, or stick the sheet into their notebook and write beneath it.

**Preparation**: Photocopy one activity sheet for every pupil in the class.

# Read and draw.

 Ask the pupils to look at the incomplete picture of the garden. Tell them to read the sentences and complete the picture.

# 2 Memory game: Talk and write about the picture.

- Pupils fold their activity sheets in half along the dotted line. Tell them to work in pairs.
   Together, the pupils should try to remember what's in the garden without looking at the picture they completed. They use the words as prompts, and write sentences beginning *There* are or *There's a*.
- When they have finished writing, they can check their answers against the sentences in Exercise 1.
- Early finishers can take turns to ask each other questions about the picture, beginning *Is there* or *Are there*. The other pupil must try to reply from memory, without looking at the picture.
   Encourage them to use short answers: Yes, there is, etc.

# Unit 8

**Preparation**: Photocopy one activity sheet for every pupil in the class.

# Ask your friends.

- Give each pupil an activity sheet, then demonstrate the activity. Hold up your sheet, point to the first row of the grid and ask a pupil: Do you play the guitar? Insist on short answers: Yes, I do or No, I don't. Ask another pupil: Does your mum play the guitar? and so on.
- Show them how to complete the grid using ticks and crosses, according to the answers they receive.
- Pupils can work with just one partner, with the group of pupils around them, or they can move around the classroom and ask different pupils they meet. Tell them to try and get an answer for each square in the grid, but fix a time limit for the activity.

# Write about your friends.

• Pupils write sentences about their friends, as in the examples. Tell them to write five sentences.

# Unit 9

**Preparation**: Photocopy one activity sheet for every pupil in the class.

# Complete the questions.

- Draw students' attention to the table. Point out that there are rules for a swimming pool and for a cinema. Ask students to try to guess what the rules might be.
- Ask pupils to use the words to complete the questions.

# 2 Ask and answer. Use the questions in Exercise 1.

 Pupils work in pairs. They ask and answer the questions in Exercise 1. Go round the class, checking that students are using good intonation and have completed the questions correctly.

# Write rules. Use the ideas from Exercise 1.

- Pupils use their answers from Exercise 2 to write sentences about the rules for a swimming pool and for a cinema.
- Fast finishers can write more sentences.

#### **Answers**

1

# at the swimming pool

Can you wear shoes?
Can you play with your dog?
Can you talk to your friends?

### at the cinema

Can you take photos? Can you eat chocolates? Can you use your mobile phone?

## **Swimming Pool Rules**

You can swim.

You can't play with your dog. You can talk to your friends. You can't wear shoes.

#### Cinema Rules

You can't take photos.

You can eat chocolates.

You can't use your mobile phone.

You can sit with yor friends.

# Unit 10

**Preparation**: Photocopy one activity sheet for every pupil in the class.

# 1 Find and underline seven more object pronouns.

 Pupils read the speech bubbles and underline the object pronouns. Go through the example first with the class.

#### **Answers**

Can you see me?

Please help her.

Can you tell  $\underline{me}$  your name? – It's Zoe!

Take a picture of <u>us</u>, Zoe.

These flowers are for <u>you</u>. – They're very pretty.

I've got some new shoes. Do you like <u>them?</u> Where's my baq? I can't find <u>it</u>.

Don't sit next to him!

# 2 Write.

- Pupils complete the sentences using the picture prompts and the correct object pronoun.
- Ask pupils to check their answers in pairs before a whole class feedback.

#### **Answers**

- 1 It's my mum's birthday. I've got some flowers for her.
- 2 This cake is for Mum. Please don't eat it.
- 3 I can't carry this box. Please help me.
- 4 Close your eyes. We've got a surprise for
- 5 A These photos are funny!
  - B Can I see them, please?
- 6 Is Dave in this photo? I can't see him.

# Unit 11

**Preparation**: Photocopy one activity sheet for every pupil in the class. Cut each sheet in half along the dotted line. Give the A sheet to half the class and the B sheet to the other half of the class.

# Ask and answer. Complete.

- Pupils work in A/B pairs. Ideally, they will be seated face to face, on opposite sides of the desk. Give each pupil in the pair a different half of the activity sheet. Pupils should not look at each other's sheet.
- Give pupils a few moments to look at the sheets.
- Demonstrate the activity by asking: What does Emma do on Saturday morning? Elicit the reply from a pupil who has the bottom half of the activity sheet: She does her homework. Continue in the same way with the next item, eliciting the question and the answer from different pupils.
- Pupils continue asking and answering in pairs.
   Circulate and ensure that they are using the plural form (What do ...) when it is needed.

# 2 Answer the questions

 Pupils use the completed Exercise 1 to answer the three questions. Insist on full answers, as shown below.

#### **Answers**

Α

- 1 No, she doesn't. She goes out with her friends.
- 2 No, they don't. They watch TV.
- 3 Yes, she does.

В

- 1 No. he doesn't. He tidies his room.
- 2 Yes, she does.
- 3 No, they don't. They go out with their mum and dad.

**Preparation**: Photocopy one activity sheet for every pupil in the class.

# 1 Listen to your teacher and match.

- Demonstrate the activity by reading out the first sentence: Ben sometimes reads comics.
   Hold up your sheet to show pupils how they have to draw pencil lines from the faces to the adverbs to the pictures, to match the sentences you read out.
- Read the remaining sentences, pausing after each one for pupils to draw in the lines.
- Correct the activity by asking pupils to follow the lines they have drawn and to read out the full sentences.

### **Sentences for dictation**

Ben sometimes reads comics. Emma usually has an apple for breakfast. I often listen to music.

My mum and dad never play computer games. My friends and I always walk to school.

# 2 Write.

- Pupils use the lines they drew in the previous exercise to write sentences about Ben etc. This follow-up could be done for homework.
- For further exploitation, pupils can draw lines in different coloured pen to reflect their own habits and preferences. Their lines should begin at 'I' at the top of the page then link up with an adverb and a picture, so as to say, for example, I never walk to school.
- Circulate and ask pupils to say these sentences out loud. Ask them: How often do you walk to school? etc.

# **Unit 13**

**Preparation:** Photocopy one activity sheet for every pupil in the class.

# Write the questions.

- Pupils use the word-and-picture prompts to write questions using Do/Does ... have ...?
- Pupils can check their questions together in pairs.

#### **Answers**

- 1 Does your father have a skateboard?
- 2 Do you have a cat?
- 3 Do your friends have bikes?
- 4 Does your teacher have a watch?
- 5 Do your mother and father have a computer?
- 6 Does your father have a bike?
- 7 Do you have a CD player?
- 8 Do your friends have schoolbags?

# 2 Ask your friend the questions in Exercise 1.

 Pupils work in pairs and and ask the questions they wrote in Exercise 1.

# 3 Write about you and a friend. Use the words in the box.

- Pupils write sentences about the items listed in the box. They must write about themselves and about their partner in the class, or about the friend of their choice.
- You can write these words on the board for fast finishers to write further sentences: radio, game console, scooter,

# Unit 14

**Preparation:** Photocopy one activity sheet for every pupil in the class.

# Read and draw.

- Pupils read the captions and draw pictures to illustrate them. Tell them to keep their drawings very simple.
- You could ask different pupils up to the board to draw their pictures for the whole class to see.

# 2 Complete the sentences.

 Pupils complete the conversations, using the Present Continuous forms they have studied in Unit 14.

#### **Answers**

- 1 Hello, Joe. Where are you going?I'm going to the park.Great! I'm coming too.
- What are you doing?I'm doing my homework.What's your brother doing?He's reading a book.

3 Are you sitting on a chair?Yes, I am.Is your teacher eating a banana?No, she isn't.

# **Unit 15**

**Preparation:** Photocopy one activity sheet for every pupil in the class.

# Read about Marco.

 Explain the task carefully, writing examples on the board if necessary. Pupils must identify four Present Simple verbs and two Present Continuous verbs in Marco's text, and mark them as shown.

#### **Answers**

I usually wear a T-shirt. Today <u>I'm wearing</u> a blue T-shirt.

I usually eat bread for breakfast.
On Saturdays I usually go to the sports centre.
I usually sit next to Mario in English lessons.
Today I'm sitting next to Rita.

# True (T) or False (F)?

- Pupils read the sentences and decide if they are true or false, referring back to the text from Exercise 1.
- Go through answers with the whole class, asking different pupils to read out the sentences from Exercise 1 which helped them decide.

#### Answers

1 F 2 T 3 F 4 T

### 3 Write true sentences.

- Ask students to read the sentences and think about whether they should use the Present Simple or the Present Continuous to complete them.
- Pupils then complete the sentences so that they are true for them.

# Unit 16

**Preparation:** Photocopy one activity sheet for every pupil in the class. Cut each sheet along the dotted lines. Give the A sheet to half the class and the B sheet to the other half of the class.

# 1 & 2 Look at the list and answer A/B's questions. Now ask questions to find out about A/B's list.

- The exercise is an information gap to practise How much and How many. Write 3 bottles of cola on the board. Choose two students to demonstrate the dialogue.
- Pupils continue in pairs, swapping roles when all the questions about Student A's list have been answered.

# **Unit 17**

**Preparation**: Photocopy one activity sheet for each pair of pupils. Cut each sheet in half along the dotted line. Give the A sheet to half the class and the B sheet to the other half of the class.

# 1 Ask and answer to find out about Ben and Emma.

- Pupils work in A/B pairs. If possible, seat them so that they are facing each other.
- Ensure that pupils understand the situation.
   Ben and Emma are brother and sister and are on holiday together. There are things they like doing, things they love doing and things they hate doing. Unfortunately, they are not the same things.
- Pupils take turns to ask each other questions and fill in the gaps on their sheets. They can draw symbols like those in Unit 17 of the Pupils' Book.
- Ask pupils to use short answers: Yes, he does.
   No she doesn't. etc. when they reply.

# **Unit 18**

**Preparation**: Photocopy one activity sheet for every pupil in the class.

# Read and draw lines to match.

- Pupils must read the sentences about the four children and work out what each of them wants to be when they are older. They record the answers by drawing linking lines between the faces and the words for jobs.
- Check answers by asking about each child:
   What does Sally want to be? Does Emma want to be a pilot? etc.

#### Answers

Sally wants to be a vet. Emma wants to be a doctor. Ben wants to be a footballer. Joe wants to be a pilot.

# Read, choose and complete.

 Pupils complete the dialogues using the words in the box.

#### **Answers**

- 1 I'm thirsty. Let's drink some lemonade.
- 2 It's a lovely day today! Let's go to the park.
- 3 It's snowing. Let's make a snowman.

# Unit 19

**Preparation**: Photocopy one activity sheet for every pupil in the class.

# 1 Write a tick ( $\checkmark$ ) or a cross (X).

 Pupils read the list of things that they may or may not do in the classroom. They write a tick or a cross, depending on whether it is something that they must or must not do in the classroom.

# Write and draw.

 Pupils create their own poster, showing classroom rules. Encourage them to design a poster that is clear and eye-catching. They can create simple drawings or pictograms, like those on page 79 of the Pupil's Book, to illustrate each rule.

# Unit 20

**Preparation**: Photocopy one activity sheet for every pupil in the class.

# 1 Look and complete the sentences.

• To complete the sentences, pupils must follow the tangled lines to find out where each of the children was yesterday afternoon.

#### Answers

- 1 Ben was at the swimming pool.
- 2 Emma was at home.
- 3 Joe and Sally were at the shops.
- 4 Bill was at Emma's house.
- 5 Joe was with Sally.
- 6 Emma was with Bill.

# 2 Look and read. Correct three mistakes.

- Ask pupils to read the text about the picture.
   They must find and correct three mistakes.
- Pupils can compare their answers in pairs before whole class feedback.

#### Answers

Last Saturday I was at the <u>park</u>. It was <u>hot/sunny</u>. I was with my <u>dog</u>. We were very happy.

#### 3 Draw and write true sentences.

- Pupils draw a picture to illustrate where they were last Saturday. They then write three or four sentences like those in Exercise 2.
- Encourage them to use was and were. Be ready to supply new vocabulary to help them express their ideas.

# Unit 21

**Preparation**: Photocopy one activity sheet for every pupil in the class. Cut out the 30 word cards on each sheet, or ask pupils to do so.

- Pupils can do the activity individually or in pairs.
- Ask pupils to use the word cards to create five questions about the past, beginning Did ...
- When they have made the five questions, they can copy them into their notebooks, and write short answers: No, I didn't. Yes, he did. etc.

#### **Answers**

Possible questions

Did you tidy your room yesterday/last weekend?

Did Corky want to play hide and seek yesterday/last weekend?

Did you watch TV yesterday/last weekend? Did Zoe want to play hide and seek yesterday/last weekend?

Did you visit your friend yesterday/last weekend?

**Preparation**: Photocopy one activity sheet for every pupil in the class.

# Read and answer.

- Ask pupils to read the diary extracts.
- Check understanding by asking the following questions. Insist on short answers.
   Did Zoe go to the shopping centre on Wednesday? (Yes, she did.)
   Did Brian buy two new CDs on Friday? (No, he didn't.)
- Pupils then answer the questions below the diary extracts using short answers.

#### **Answers**

1 No, she didn't.

5 No. he didn't.

2 No. she didn't.

6 Yes. he did.

3 No. she didn't.

7 No. he didn't.

4 Yes, she did.

8 Yes, he did.

# Unit 23

**Preparation**: Photocopy one activity sheet for each pair of pupils. Cut each sheet in half along the dotted line. Give the A sheet to half the class and the B sheet to the other half of the class.

- 1 Ask A/B about Anne/Ed and complete. Then answer A/B's questions about Ed/Anne.
- Pupils work in A/B pairs. Ideally, they should sit opposite each other so they cannot see their partner's sheet.
- Pupils take turns to ask their partner questions and complete the information. Pupil A must find out about Brian's American penfriend, Ed.
   Pupil B must ask questions about Vicky's penfriend Anne, who lives in France.
- Ensure that pupils use the question words taught in Unit 23. You may wish to write model questions on the board:

Whose penfriend is ...?

How old is ...?

Where does ... live?

How many brothers/sisters has ... got?

What time does ... get up?

# Unit 24

**Preparation**: Photocopy one activity sheet for every pupil in the class.

# 1 Play a game: What's he going to do?

- Invite volunteers to come to the front and do a mime to suggest something they are going to do. Remind them that they must suggest getting ready to do an action, without miming the action itself. They should mime their preparations, then freeze, as if someone had pushed the 'pause' button on a DVD.
   Demonstrate 'freezing', using the orange juice example on the worksheet.
- Pupils can choose their mime from the ideas on the worksheet, or any other actions they know.


# 2 Write.


 Pupils read about each situation, then write an appropriate sentence beginning I'm going to and using the word in brackets.


#### **Answers**

- 1 I'm going to make a sandwich.
- 2 I'm going to open the window.
- 3 I'm going to take a photo.
- 4 I'm going to buy her a present.
- 5 I'm going to do some shopping.
- 6 I'm going to play football.


1 Read and draw.









1 two sheep



2 three .....



**3** four .....



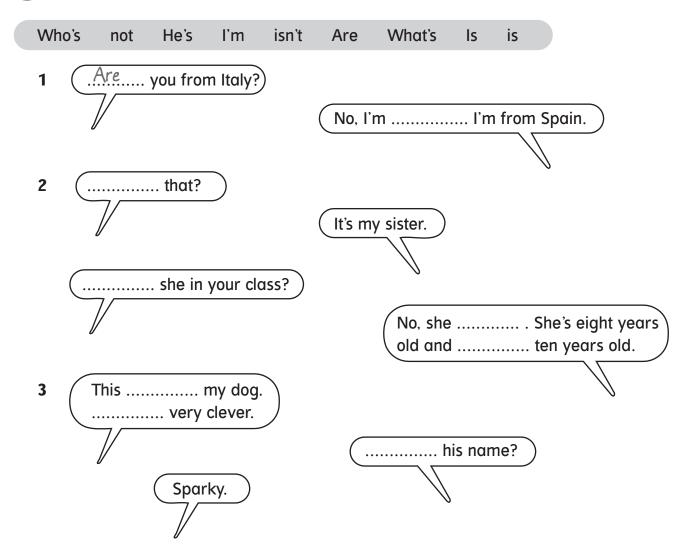
**4** two .....

**5** three .....

**6** four .....

Write the correct words under the pictures.

# Read, choose and complete.

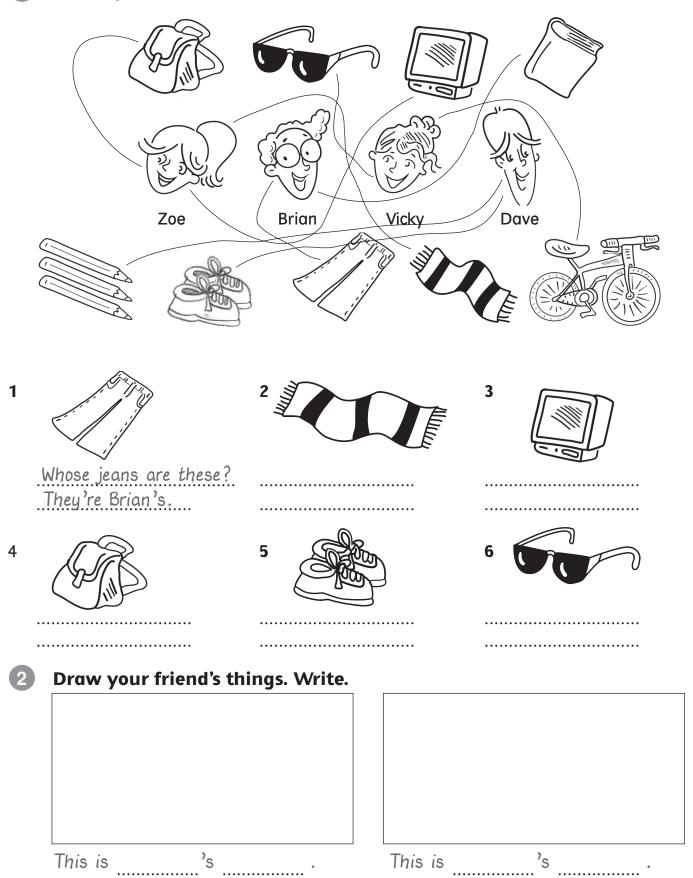


- 2 Use the ideas below to make new conversations. Then act them out.
  - 1 A: from France?
    - B: no / USA
  - 2 A: Who?
    - B: my brother
    - A: your class?
    - B: no / he / twelve years old / I / ten years old
  - 3 A: my cat / very clever
    - B: her name?
    - A: Candy

# Complete the sentences.



Write questions and answers.



A

Ask and answer. Tick your friend's things.



















A: Have you got a bike?

B: Yes, I have. / No, I haven't.

Write about your friend.

Marco has got a ...



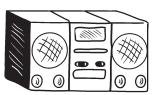
B

1 Ask and answer. Tick your friend's things.

My things








#### My friend's things











B: Have you got a bike?

A: Yes, I have. / No, I haven't.

Write about your friend.

Marco has got a ...

# Draw these things in your room.















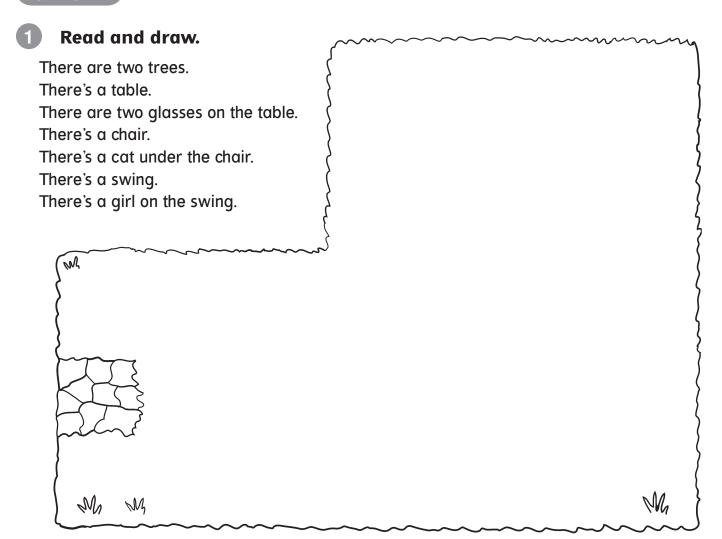
#### My room



### My friend's room



- 2 Ask and answer. Draw the things in your friend's room.
  - A: Where are the shoes?
  - B: They're ...



Memory game: Talk and write about the picture.

1	tree
	There are two trees.
2	table
3	glass
4	chair
5	cat
	swing
7	girl

- Ask your friends.
  - A: Can you play the guitar?
  - B: No, I can't.
  - A: Can your mum swim?
  - B: Yes, she can.

you	your mum	your dad

2 Write	about	your	friends.
---------	-------	------	----------

Nina				• • • • • • •			
Rob's	mu	m car	ı't	ride	a	bike	•

Complete the questions.

eat play take talk use wear

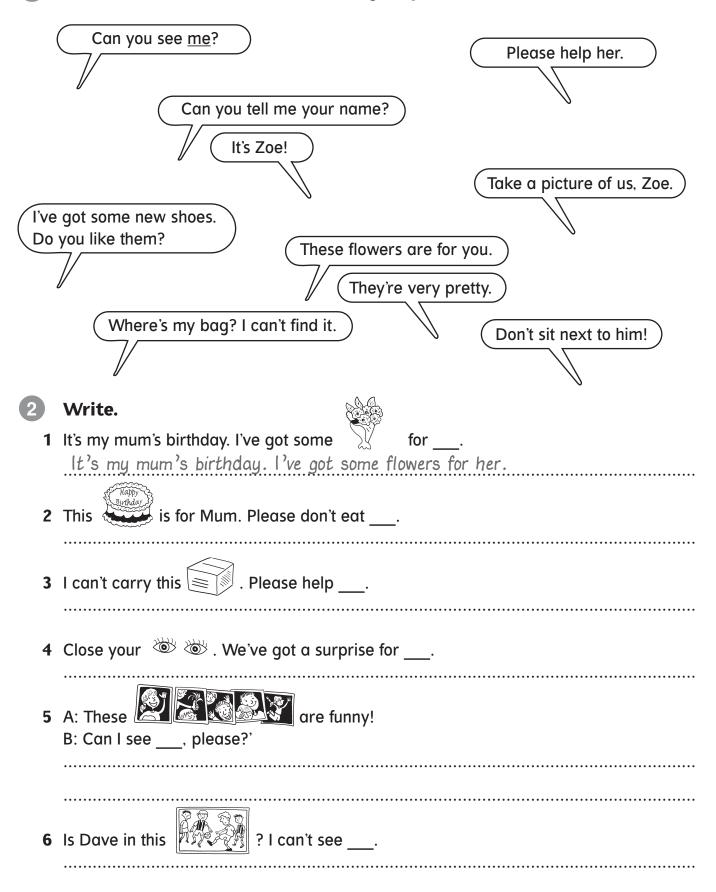
at the swimming pool	at the cinema		
Can you shoes?	Can you photos?		
Can you with your dog?	Can you chocolates?		
Can you swim?	Can you your mobile phone?		
Can you to your friends?			

- 2 Ask and answer. Use the questions in Exercise 1.
  - A: Can you wear shoes at the swimming pool?
  - B: No, you can't.
- 3 Write rules. Use the ideas from Exercise 1.

<b>16</b>	3
Swimming Pool Rules	
You can swim.	
	••••
	••••
	••••
	••••
	••••

Cinema Rules	
You can't take photos.	
	••
	••
	••
	]

1 Find and underline seven more object pronouns.



#### A

### **1** Ask and answer. Complete.

B: What does Ben do on Saturday morning? A: He tidies his room.

	Ben	Emma
Saturday morning	tidies his room	
Saturday afternoon	plays football	
Saturday evening	watches TV	
Sunday morning	does homework	
Sunday afternoon	goes out with Mum and Dad	
Sunday evening	goes to bed at nine o'clock	<i> </i>

2	Answer	the	questions.
	/ 11151101		94656101151

1	Does Emma go out with her mum on Saturday afternoon?
2	Do Emma and Ben do their homework on Saturday evening?
3	Does Emma go to bed at nine o'clock on Sunday evening?

≪ ····

B

### Ask and answer. Complete.

A: What does Emma do on Saturday morning? B: She does her homework.


	Ben	Emma
Saturday morning		does homework
Saturday afternoon		goes out with friends
Saturday evening		watches TV
Sunday morning		reads a book
Sunday afternoon		goes out with Mum and Dad
Sunday evening		goes to bed at nine o'clock

1	Does Ben play football on Saturday mornin	ıg?

2	Does Emma read a book on Sunday morning?

3	Do Emma and Ben go out with their friends on Sunday afternoon?

# 1 Listen to your teacher and match.




(2)	Write.

1	Delt surreturies reads currics.
2	Emma
	Ī
	Mum and dad
	My friends and I
J	iviy irielius uliu i

1	Write	the quest	tions.						
1		ther your father e doesn't.	have a sko	ateboard?			• • • • • • • • • • • • • • • • • • • •		
2	you			••••••					
3	your fri								O PO
4	your te	acher?		•••••	•••••	•••••	•••••		
5	your m	other and fo	•••••						
6	your fa				• • • • • • • • • • • • • • • • • • • •			••••••	
7	you?				• • • • • • • • • • • • • • • • • • • •	•••••		••••••	
8	your fri	iends?							
2	Ask y	our friend	l the quest	ions in E	xercis	se 1.			
3	Write	about yo	u and a fri	end. Use	the v	vords i	n the	box.	
	dog	guitar	camera	horse					
	l dor Marc	n't have a co has a gu	dog. uitar.		•••••	••••••		••••••	 
	••••••		••••••	• • • • • • • • • • • • • • • • • • • •	• • • • • • • • • • • • • • • • • • • •	••••••	• • • • • • • • • • • • • • • • • • • •		 ••••••

#### Read and draw.













- 1 They're wearing sunglasses.
- 2 She's watching TV.
- 3 He's taking a photo.
- 4 They're sleeping.
- 5 It's snowing.
- 6 She's doing her homework.

#### 2 Complete the sentences.

1	A:	Hello, Joe. Where you going?
	B:	I'm to the park.
	A:	Great! coming too.
2	A:	What are you?
	B:	doing my homework.
	A:	your brother doing?
	B:	reading a book.
3	A:	you sitting on a chair?
	B:	, I am.

A: Is your teacher ..... a banana?

B: ....., she .....

#### **1** Read about Marco.

#### Find four verbs in the Present Simple. Draw a circle round them:

#### Find two verbs in the Present Continuous. Underline them:

Name: Marco Age: 12

I usually wear a T-shirt. Today I'm wearing a blue T-shirt.

I usually eat bread for breakfast.

On Saturdays I usually go to the sports centre.

I usually sit next to Mario in English lessons.

Today I'm sitting next to Rita.

### 2 True (T) or False (F)?

- 1 Marco isn't wearing a T-shirt today. .....
- 2 He usually eats bread for breakfast. .....
- **3** He usually sits next to Rita in English lessons. .....
- 4 On Saturdays he goes to the sports centre. .....

#### Write true sentences.

- 1 I usually wear ......

  Today I'm wearing .....
- **2** I usually ...... for breakfast.
- 3 On Saturdays I usually ......
- 4 I usually ..... in English lessons.
- **5** Today ......

	Λ
- 1	Ц
	_

- Look at the list and answer B's questions. Start by saying: We need some cola.
  - A: We need some cola.
  - B: How much cola?
  - A: Three bottles.

- 3 bottles of cola
- 10 oranges
- 2 cartons of popcorn
- 5 bottles of water
- 6 tins of soup
- 12 sandwiches
- 15 glasses
- 2 Now ask questions to find out about B's list. Use *How much* or *How many*. Write B's list in the box.

<b>**</b>	•

B

- 1 Listen to A and ask questions with *How much* or *How many*. Write A's list in the box.
  - A: We need some cola.
  - B: How much cola?
  - A: Three bottles.
- Now answer A's questions about the list below. Start by saying: We need some orange juice.
  - 4 cartons of orange juice
  - 5 bottles of lemonade
  - 12 burgers
  - 8 bananas
  - 30 sausages
  - 18 plates
  - 5 packets of crisps

#### A

### Ask and answer to find out about Ben and Emma.

B: Does Ben like writing postcards?

A: No, he doesn't. He hates writing postcards.

	(N. (.)	بحرك	vin)
Ben		Emma	
swim in the sea	$\odot$	swim in the sea	
try new food		try new food	
visit museums		visit museums	
make new friends	$\stackrel{\frown}{}$	make new friends	
dance		dance	
write postcards		write postcards	

()	=	likes
$\langle - \rangle$		111100

🗀 = doesn't like

 $\stackrel{\cdot \cdot \cdot}{\bigcirc}$  = hates



#### B

#### Ask and answer to find out about Ben and Emma.

A: Does Emma like swimming in the sea?

B: No, she doesn't. She hates swimming in the sea.

	(1.1.1)	\\ \\ \\ \\ \\ \\ \\ \\ \\ \\ \\ \\ \\	win)
Ben		Emma	
swim in the sea		swim in the sea	
try new food		try new food	
visit museums	$\overline{\Box}$	visit museums	
make new friends		make new friends	$\odot$
dance		dance	
write postcards	•••••	write postcards	



🗀 = doesn't like

ightharpoonup = hates

### Read and draw lines to match.

#### What do they want to be?

Sally's brother wants to be a pilot.

Emma wants to be a doctor.

Ben doesn't want to be a vet.

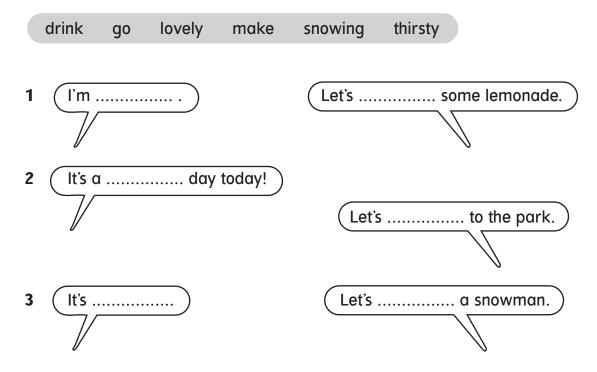
Sally is Joe's sister.

Sally wants to help sick animals.

Ben loves sport.

Sally	pilot
Emma	footballer
Ben	vet
Joe	doctor


### Read, choose and complete.



Write a tick ( $\checkmark$ ) or a cross (	(X).
What must you do in the c	lassroom? What mustn't you do?
eat or drink use mobile phones listen to your teacher work quietly tidy your table after the lesson draw on the table	
Write and draw.	
/lake a <i>Classroom Rules</i> po	oster. Use <i>You must</i> and <i>You mustn'</i> t.
	CLASSROOM RULES
	CLASSROOM ROLES


# Look and complete the sentences.

#### Where were they yesterday afternoon?



1	Ben was at the swimming pool.
2	Emma
3	at the shops.
4	at Emma's house.
5	was with Sally.
6	Fmma was with

# 2 Look and read. Correct three mistakes.



Last Saturday I was at the beach. It was cold. I was with my horse. We were very happy.

# 3 Draw and write true sentences.

Last Saturday	, I		

L	u	5	ι	-	יכ	u	I	ι.	ı	I	(	ı	(	ı	)	/		ı		•	•	•	•	•	•	•	•	•	•	•	•	•	•	•	•	•	•	•	•	•	•	•	•	•	•	•	•	•	•	•	• •	•	•	•	•
••	••	•	••	•	•		•	•	•	•	•	•	•	•	•	•	•	•	•	•	•	•	•	•	•	•	•	•	•	•	•	•	•	•	•	•	•	•	•	•	•	•	•	•	•	•	•	•	•	•	•				
••	••	•	• •	•	•		•	•	•	•	•	•	•	•	•	•	•	•	•	•	•	•	•	•	•	•	•	•	•	•	•	•	•	•	•	•	•	•	•	•	•	•	•	•	•	•	•	•	•	•	•				
															•		•																							•				•	•	•		•	•						

room	Did	yesterday?	nok	Did
visit	your friend	last	want	2
hide and seek	Corky	Zoe	weekend?	Did
t <i>i</i>	t	ii		ti
tidy	weekend?	nok	you	your
ii	ii	ii	<b>L</b>	ti
yesterday?	to play	want	hide and seek	last
·i	·	ti	<b></b>	·i
watch	yesterday?	to play	Did	Did

#### **1** Read and answer.

•	Zoe's diary	
	Monday	I went to the library.
	Tuesday	
•	Wednesday	I met Dave at the shopping centre.
•	Thursday	l ate a salad for supper.
•	Friday	
	Saturday	I bought a new T-shirt.
•	Sunday	

Monday	I ate a pizza for lunch.
Tuesday	
Wednesday	Dad's birthday. I gave him a book.
Thursday	I read Dad's new book.
Friday	
Saturday	I bought two CDs.
Sunday	I went to the museum.

1	Did Zoe go the library on Sunday?	•••••
2	Did Zoe see Brian on Monday?	
3	Did Zoe eat pizza on Thursday?	
4	Did Zoe buy a T-shirt on Saturday?	
5	Did Brian eat chicken for lunch on Monday?	
6	Did Brian read a book on Thursday?	
7	Did Brian buy two books on Saturday?	
8	Did Brian go to the museum on Sunday?	

#### A

# Ask B about Ed and complete. Then answer B's questions about Anne.

A: Whose penfriend is Ed?

B: He's Brian's penfriend.

1	Ed is penfriend.
2	Ed is years old.
3	Ed lives in
4	Ed had sisters.

**5** Ed gets up at ...... o'clock.

Anne is Vicky's penfriend.

Anne is 10 years old.

Anne lives in France.

Anne has four brothers.

Anne gets up at 8 o'clock.







#### B

# Answer B's questions about Ed. Then ask A about Anne and complete.

A: Whose penfriend is Ed?

B: He's Brian's penfriend.

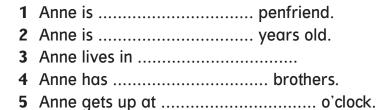
Ed is Brian's penfriend.

Ed is 9 years old.

Ed lives in America.

Ed had two sisters.


Ed gets up at 7 o'clock.







### 1 Play a game: What's he going to do?



#### 2 Write.

- 1 I'm hungry. (sandwich)
  I'm going to make a sandwich.
- 2 I'm hot. (window)
- 3 My friend is wearing a funny hat. (photo)
- 4 It's my mum's birthday on Saturday. (present)
- **5** I want some new clothes. (shopping)
- **6** I don't want to watch TV. (football)

Nam	e: Date:		<b>Total:</b> /20
A	Write a or an.		
1	apple		
2	pencil		
3	insect		
4	schoolbag		
5	book		
			Score:/5
B	Write the plural.		
1	man		
2	boy		
3	foot		
4	baby		
5	fish		
			Score:/5
C	Read and write.		
1	Dave is tall.	.He's tall.	
2	My friend and I are in the garden.	in the garden.	
3	The book is on the table.	on the table.	
4	Brian and Jenny are cousins.	cousins.	
5	Jenny is from Australia.	from Australia.	
6	The dogs are in the garden.	in the garden.	
			( Score:/5)
D	Write short answers.		
1	Are you a baby?	No, I'm not.	
2	Is your teacher a woman?		
3	Is your mum a policewoman?		
4	Is your dad a basketball player?		
5	Are you a girl?		
6	Are Brian and Dave friends?		
			Score:/5

Nam	e: Date		• • • •	(	<b>Total:</b> /20
A	Look and write this, these, th	nat or th	10	se.	
1	nice t-shirt. That is a nice t-shirt.	4		great wa	tch
2	good boots	5		awful dre	
3	cool shoes	6		good ma	rk
В	Write the correct possessive	adjectiv	/e.	•	Score:/5
	<ul><li>A: This is Josie and this is (1) policeman.</li><li>B: Hi, Josie! Hi, Andrew! Is this (3)</li><li>C: Yes, it is. It's a girl. (4)</li><li>B: It's big!</li></ul>	•••••	(	dog?	
C	Write the sentences in full fo	rm.			
1	Our teacher's car's green. Our teacher's car is green.	4	T	The dog's name's Ben.	
2	That's Helen's sister.	5	Ν	My brother's bike's coo	ıl.
3	Corky's Zoe's parrot.	6	I1	t's Jenny's computer.	
0					Score:/5
ש	Write short answers.	V	. ما		
1	Has Zoe got a parrot?	<i>18</i> 5, S	Srie	e has.	
2	Have your mum got a bike?	••••••	••••		
3 4	Has your mum got a bike? Has your teacher got long hair?		• • • •		
5	Have you got a sister?	********	••••	••••••	
6	Has Brian got a bike?	•••••	••••		
					Score:/5

<b>A</b>				
A	Look and answer	the question	<b>s.</b>	
		J. S.	9 4	21 722
1	Where's Dad? He's !n. the garden.		re the boys? the car.	3 Where are the shoes? They're the chair.
4	Where's the mouse? It's the cha	5 Where's tir. It'ssuperma	the	6 Where are the jeans? They're the bed. Score:/5
B	Write is or are.			
2	Where my Where Mu Where the	ım?	<b>5</b> Where	my football boots? Brian and Dave? the swimming pool?
C	Read, choose and	write.	D Answe	Score:/5 r the questions about
C	Read, choose and	_		Score:/5 r the questions about

Namo	<b>3:</b>	• • • • • • • • • • • • • • • • • • • •	••••	Date:	•••••	<b>Total:</b> /20
A	Read and	d write	can or	can't .		
	What	can yo	u do?			dance but she't sing. drive but she act.
	sing	dance	drive	act	3 Ben and Em	nma sing and they
Penn	у 🗶	1	X	<b>✓</b>	act	<b>:.</b>
	Ben & X X X		/	<b>5</b> Marco	dance and they driv	
Marc	:o 🗸	1	Х	1	о пе	dance but he drive.
				J	Score:/5	
B	Put the v	words i	n the co	orrect o	rder.	
1	can't / pla	y / I / pi	ano / the	е	l can't pla	y the piano.
	you / sing	-			•••••	
3	play / My	/ can / 1	tennis. /	friend		
4	question. /	the / He	e / answ	er / can'	t	
	you / drive			a	•••••	
6	I / a / ride	e / bike.	/ can		•••••	
						Score:/5
G	Write Yes	s. vou c	an or A	lo. vou d	rant .	
4		•		•	carre.	No, you can't.
	Can you ed					110, 900 0011 0.
	Can you fe				?	•••••
	Can you bl	•			nming pool?	
	, .	•			vimming pool?	••••••
	Can you us	-	•		• .	
	7	,	,		- 1	Score:/5
						3core
D	Circle the	e correc	ct answ	er.		
1	Where's Zo	oe? I can	't see <b>sh</b>	e / him	her.	
2				-	/ them / it.	
3	-		-	_	a present for <b>he</b>	
				-	got me / them	/ it.
		•		-	o me / l / us.	
6	Peter is ill.	He can't	come to	tne swim	nming pool with u	
						( Score:/5

Nam	e:		····	Date:		/20
A	Circle th	ne correct	t word.		B	Write at, in, on, or every.
2 3 4 5	I doesn't morning. My brothe I plays / on Saturd My teacher read com My mum tennis at the Put the	/ does / der likes / liget / gets ays. er don't / ics. and dad pathe weeker	don't wa ike / doe s up at ni reads / lay / sw nd. Sca	doesn't im / plays ore:/5 rrect order.	2 3 4 5	<ul> <li>We don't go to school the weekend.</li> <li>My cat sleeps on my bed the afternoon.</li> <li>My dog sleeps in the kitchen night</li> <li>I sometimes go to the cinema Saturdays.</li> <li>My dad gets up at six o'clock day.</li> <li>Score:/5</li> </ul>
2 3 4	fish / on / coffee. / c on / Dave out / frier	drinks / My e / late / a nds. / ofter	usually y / mum Ilways / ( n / l / wi	/ We / eat / never gets up / Mor th / go	••••	Score:/5 adverb from the box.
	always	usually	often	sometimes	ne	ever
1	l never v	in the mor vatch TV fore 7 in th	in the m	•••••	•••••	
3	play at a	friend's ho	use		•••••	
4	eat ice-cr			••••••	•••••	
5	watch TV	in the ever	ning	•••••	•••••	
6	play comp	outer game	es at scho	ool		
						Score:/5

Nan	ne: Date:	<b>Total:</b> /20
A	Complete with the correct form of have.	
B A	: My sister is 16. She (1)	a sister?  Score:/5
	Complete the sentences.  I don't have (not have) a patrrot.	
3 4	My mum (have) a bike. They (not have) milkshakes. Corky (not have) a T-shirt. I (have) a baseball cap.	
	We (have) a DVD player.	Score:/5
1 2 3 4 5 6	(your Dad / work) today? d Yes, I am.	ren't.
D	Choose and complete with the correct form of the verb.  read rain laugh do write watch	
	Hi Bob It's one o'clock. I'm (1) writing e-mails to my friends. The sky is (2)	grey. It's

Score: ...../5

Peter

# Quiz /

Vam	e: Date:		<b>Total:</b> /20
A	Write PS (Present simple) or PC (Pre		
	My sister is talking on the phone now. I usually wear a T-shirt. We always visit my grandmother on Sunday	PC	
4 5	I'm wearing shorts today.  My friends often play football in the park.  My dad always drives to work.		Score:/5
В	Read and write.		J. J
5	My sister usually	(read) a com ig on Fridays. Today the ikfast. Today I	ic. y (go) (eat) an apple.
		(a	Score:/5
C	Circle the correct word.		
2	I see my friends right now / every Satural don't watch TV today / never / every do My dog is sleeping every afternoon / at the right now / usually / at the moment Why are you wearing sunglasses every day	the moment / in the go to bed at nine o'cloc	•
D	Read, choose and write.	,	Score:/5
	do like play sit take write		
	Dear Giovanna, I (1) "m Writing this letter in London. I'm here I usually (2)	ay afternoon. Today I (3) football with son	in

Nam	e:		Date	<b>:</b>	<b>Total:</b> /20
A	Write a	an or some.			
2 3 4	Can I hav Have you There's	e biscuits e ora got c ice cre	nge juice apple? am in the	e freezer.	Score:/5
В	Write H	ow much or F	low ma	anv	Score/ 5
1 2			ning to the the	ne party? <b>4</b> gl	asses have we got? e cream is in the freezer?  Score:/5
G	Comple	te with one w	ord.		30010
D W D W	vaiter: So (3) ave: Ok Vaiter: Of ave: Is t Vaiter: Yes	rry, we haven't g ) soup Հ. Can I have (4)	ot (2) o. salad		-
		©	<b>:</b>	8	
	Emma	swim	dogs	get up early	
	Ben	play football	read	dance	
1 2 3	She likes	es swimming		4 Ben 5 He 6 He	

**Total:** ....../20

# Quiz 9

Name: .....

Complete the table. **Positive Negative** (1) I want to be famous I don't want to be famous. (2) Zoe doesn't want to live in a palace Zoe wants to live in a palace. My brother wants to be a pilot. (3) ..... (4) ..... My friend doesn't want to work in an office. (5) ..... Brian and Jenny don't want to visit their friend. We want to go to the cinema (6) ..... I want to tidy my room. (7) ..... Score: ...../5 Match 1 I'm bored! a Let's make a snowman. 2 It's snowing! b Let's watch a DVD. **3** My cat is sick. c Let's listen to some CDs.

d Let's drink some orange juice.

e Let's take her to the vet.

f Let's go to the park.

Date:

#### Write must or mustn't.

6 It's a lovely day today!

4 I'm thirsty!

**5** I love music.

- 1 At the zoo, you ..... touch the animals.
- 2 At the library, you ..... be quiet.
- 3 In the car, you ..... wear a seatbelt.
- 4 On the train, you ...... put your hands out of the window.
- 5 At the museum, you ..... talk quietly.

Score: ...../5

Score: ...../5

#### Read and complete with must, mustn't or can.

Dad: Get ready, Zoe, We're going to the zoo.

Zoe: Great. (1) ..... we have a picnic?

Dad: Yes, we (2) ...... But you (3) ..... give food to the animals.

Zoe: Can Corky come with us?

Dad: No, he (4) ...... Corky (5) ..... stay at home today.

Score: ...../5

Nam	e: Date:		<b>Total:</b> /20
A	Write was or were.		
2 3 4	Brian and Dave	·	Score:/5
B 1	Read and correct the sentences.  Brian was at the park on Saturday morning.  He wasn't at the park. He was at the supermarket  Brian and his Dad were at the swimming pool on Saturday morning.	Brian morning: afternoon: evening:	Saturday supermarket with Dad
	Dave was at Brian's house on Saturday afternoon.  Dave and Brian were at the shops on Saturday of	afternoon.	
5	Zoe was at the cinema on Saturday afternoon.		•••••••••••••••••••••••••••••••••••••••
6	Brian was at Dave's house on Saturday evening.		•••••••••••••••••••••••••••••••••••••••
		. The are	Score:/5
1	Write the questions in the correct order Where / yesterday morning / you / were ?		te answers.
2	Were / yesterday evening / at / home / you ?	••••••	
3	was / with / you / Who ?		
4	afternoon / Saturday / you / were / Where ?	••••••	
5	good / the / weather / Was ?		
			Score:/10

Nam	e: Date:		<b>Total:</b> /20
A	Circle the correct word.		
2 3 4	I wrote / writed an e-mail.  She not / didn't close the door.  We didn't play / played games.  I give / gave Dad a present.  I didn't / not have stomach ache.		Score:/5
2 3 4 5	Complete the sentences.  I .watched (watch) TV yesterday evening.  We	y cake.	Score:/5
<b>G</b>	Choose and complete with the past	simple form of the	
	fly go have meet run see  Our weekend  Last Saturday I (1) to the beach with m and we (3)	)his model pla	ne. We
1 2 3 4 5	Write short answers.  Did you watch TV last weekend?  Did you have a picnic yesterday?  Did your dad eat a pizza this morning?  Did you clean your room last weekend?  Did your teacher go to school yesterday?		Score:/5

me:	•••••	••••	Date: .				<b>Total:</b> /2
Read, choo	ose an	d write.					
How How	/ many	What	Whe	re Why			
<b>1</b> ti	me do	you get u	p?				
<b>2</b> o	ld is yo	ur friend?	•				
<b>3</b> b	rothers	and siste	rs have	you got?			
<b>1</b> v	•	•	-	noon?			
<b>5</b> a	re you	laughing?	•			(	Score:/
Put the we	ords in	n the co	rrect or	der.			
1 you / did / \	What /	yesterday	y? / do			• • • • • • • • • • • • • • • • • • • •	
2 Whose / tho	t? / is .	/ car		•••••	• • • • • • • • • • • • • • • • • • • •		
<b>3</b> film / your /	is / st	ar? / Who	o / favou	ırite	• • • • • • • • • • • • • • • • • • • •		
is / birthday	-			•••••		• • • • • • • • • • • • • • • • • • • •	•••••
	. ,						
<b>5</b> sugar / have	e / muo	ch / How	/ got? /	we	• • • • • • • • • • • • • • • • • • • •		•••••
5 sugar / hav	e / mud	ch / How	/ got? /	we	•••••		Score:/
-					Pond an	(	Score:/
Zoe and B	rian a	re prepo			Read an	d write	
-			aring fo	or a picnic.			·•
Zoe and B	rian a	re prepo	aring fo	or a picnic. Zoe and B	rian are <u>c</u>	going to	have a picnic.
Zoe and Beave a picnic ring a ball	rian a Zoe	re prepo	aring fo	or a picnic. Zoe and B	rian are <u>c</u>	going to	·•
Zoe and Brave a picnic ring a ball nake a salad	rian a Zoe	re prepo	aring fo	or a picnic. Zoe and B	rian are (	going to	have a picnic.
Zoe and Book ave a picnic ring a ball nake a salad ring Corky	rian a Zoe	re prepo	aring fo	or a picnic.  Zoe and B	rian are ç	going to	have a picnic.
Zoe and Book ave a picnic ring a ball nake a salad ring Corky	rian a Zoe	re prepo	1 2 3 4	or a picnic.  Zoe and B	rian are g	going to	have a picnic. bring a ball make a salad bring Corky
Zoe and Brave a picnic ring a ball nake a salad ring Corky neet Dave	rian a Zoe	re prepo	1 2 3 4	or a picnic.  Zoe and B	rian are <u>(</u>	going to	have a picnic. bring a ball make a salad bring Corky
-	zoe  Zoe  X  V  V	re prepo	1 2 3 4 5	or a picnic.  Zoe and B	rian are <u>(</u>	going to	have a picnic. bring a ball make a salad bring Corky meet Dave
Zoe and Brave a picnic ring a ball nake a salad ring Corky neet Dave	zoe  / / / / / / /	re prepo	1 2 3 4 5	Zoe and B	rian are ç	going to	have a picnic. bring a ball make a salad bring Corky meet Dave take photos  Score:/
Zoe and Beave a picnic ring a ball nake a salad ring Corky neet Dave ake photos	zoe  / / / / / / write.	re prepo	1 2 3 4 5 6	Zoe and B	rian are ç	going to	have a picnic. bring a ball make a salad bring Corky meet Dave take photos  Score:/
Zoe and Brave a picnic ring a ball nake a salad ring Corky neet Dave ake photos  Read and your mum /	zoe  Zoe  X  V  X  X  write.	re prepo	1 2 3 4 5 6	Zoe and B	rian are ç	going to	have a picnic. bring a ball make a salad bring Corky meet Dave take photos
Zoe and Beave a picnic ring a ball nake a salad ring Corky neet Dave ake photos  Read and 1 your mum /	zoe  Zoe  X  V  X  X  write.	re prepo	1 2 3 4 5 6	Zoe and B	rian are ç	going to	have a picnic. bring a ball make a salad bring Corky meet Dave take photos  Score:/
Zoe and Brave a picnic ring a ball nake a salad ring Corky neet Dave ake photos  Read and your mum / you / watch	zoe  / / / / / / / make	re prepo	1 2 3 4 5 6	Zoe and B	rian are ç	going to	have a picnic. bring a ball make a salad bring Corky meet Dave take photos  Score:/
ave a picnic ring a ball nake a salad ring Corky neet Dave ake photos  Read and 1 your mum / 2 you / watch 1 it / rain?	zoe  Zoe  X  X  X  write. make a TV?	re prepo Brian  /  /  /  /  /  /  /  /  a cake too	1 2 3 4 5 6 day?	Zoe and B	rian are ç	going to	have a picnic. bring a ball make a salad bring Corky meet Dave take photos  Score:/

# Use your English (Units 1-5)

Name:	Date:	<b>Total:</b> /40
A Complete with a or a	n. Then write the plural.	
<ol> <li>This is iguana.</li> <li>That is bus.</li> <li>That is mouse.</li> <li>This is apple.</li> <li>That is girl.</li> <li>This is fish.</li> <li>That is orange.</li> </ol>	These are iguanas.	Score:/12
B Write the sentences	in the full form.	300Te
<ol> <li>Brian's Zoe's friend.</li> <li>The man's car's green.</li> <li>Jenny's this boy's cousin.</li> <li>My teacher's bag's red.</li> <li>That's my friend's house.</li> <li>The parrot's name's Cork</li> </ol>	Brian is Zoe's friend.	Score:/5
	_	

### Circle the correct word.

her his my our their your



2 ..... bags are heavy.



**4** ..... T-shirt is big.



1 His boots are cool.









**6** ..... eyes are red.

D	Read	and	write	questions.
		••••		4

1	Zoe's	got	a	parrot.
---	-------	-----	---	---------

Has she got a dog, too?

2 My brother's got a TV.

..... a DVD player, too?

3 We've got apple juice.

..... orange juice, too?

4 This bike has got brakes.

..... a bell, too?

**5** My cousins have a got a big house.

..... a big car, too?

6 You've got a coat.

..... an umbrella, too?

7 Our school has got a big door.

..... big windows, too?

Score: ...../6

#### **E** Circle the correct word.

A: Hi David! Are <sup>1</sup> that / those your sunglasses? <sup>2</sup> It's / They're cool!

B: No, they <sup>3</sup> aren't / isn't. They're my <sup>4</sup> brother / brother's.

A: <sup>5</sup> Whose / What T-shirt is that. Is <sup>6</sup> he / it your brother's?

B: No, it's  $^{7}$  wrong / my T-shirt. It's new.

A: 8 Have / Has you got a skateboard?

B: No, I <sup>9</sup> haven't / hasn't.

A:  $^{10}$  I / I've got a skateboard and  $^{11}$  a / an bike.

B: Great! My brother <sup>12</sup> have / has got a skateboard.

B: Has he got a bike?

B: No, he 13 haven't / hasn't.

Scor	e:			 ./	12

# Use your English (Units 6–10)

Nam	e:	• • • • • • • • • • • • • • • • • • • •	•	Date:	•••••	•••••	•••••		<b>Total:</b> /40
A	Write the correct preposition.								
	behind	between	<del>in</del>	in front of	ne	ear	next to	on	under
1	The ball is	in	the box	ζ.	5	The	ball is		. the box.
2	The ball is		the box	<b>.</b>	6	The	ball is		the box.
3	The ball is		the box	ζ.	7	The	ball is		the box.
4	The ball is		the box	<b>.</b>	8	The	box is	•••••	. the two balls.
В	Complet	te with on	e wor	d.					Score:/7
	B: Yes, the A: How m B: 4 A: Is there B: Yes. Th A: Great?	ere 2	 3 school. sport tw	there? That's my so s centre? to sports cer vo swimmin	choo ntres g po	i. ols?	own.		Score:/7
C	Write qu	iestions a	nd tru	e answers	5.				
2 3 4 5	your friend dogs / plo	ner / speak d / drive a (	car					• • • • • • • • • • • • • • • • • • • •	ın't.
									Score:/5

D	Put the words in the correct order.	
1	in / the / Don't / classroom / eat Don't eat in the classroom.	
2	hands / your / Wash	
3	eat / Don't / sandwiches / my	
4	teacher / Listen / the / to	
5	book / on / write / your / Don't	
6	Please / open / window / don't / the	
		Score:/5
E	Choose and write. Circle Yes or No.	
	eat or drink feed read take talk to	
1 2 3 4 5		No No No No Score:/8
	Circle the correct word.	
2	The boys are over there. Can you see them/they? Where's your sister? I can't see she / her. I can't do this exercise. Please help me / I. Come to the cinema with we / us. There's a cat in the tree. Can you see it / she? I'm sorry. I can't talk to she / you now. The children are in the park. Their teacher is with they / them. It's my dad's birthday. I've got a present for him / her. Happy birthday, Dad! This present is for him / you.	Score:/8

# Use your English (Units 11–15)

Nam	ıe:	Do	ıte:	. <b>Total:</b> /40
A	Circle the	e correct word.		
	He <sup>3</sup> don't I <sup>4</sup> don't / Joe likes my	/ doesn't have a sis	ner or a sister, but I <sup>5</sup> <b>ha</b>	ve / has two dogs.
				Score:/6
B	Complete	e the sentences.		
1	We like	(like) ice cream.		
2		(gét up) at sev	en o'clock every day.	
3		. (tidy) my room on S	• •	
4	My uncle	(live) in Lor	idon.	
5	My mum a	nd dad (ga	o) to the supermarket or	-
				Score:/4
C	Read and	l complete.		
		John (student)	Julia (teacher)	Harry and Emma (vets)
	morning	play football	play tennis	help sick animals
	afternoon	do homework	go to the park	go to the supermarket
	evening	watch TV	go out with friends	go to the cinema
	A: 1 Does B: 3 No, 1	John <sup>2</sup> watch ne doesn't He <sup>4</sup>	. TV in the afternoon? .watches TV in the eve	ning.
			tennis in the afternoon:	
	B: <sup>7</sup>	She <sup>8</sup>	tennis in the	morning.
	A: <sup>9</sup>	Harry and Emmo	a 10 to the cir	nema in the afternoon?
		-	/ <sup>12</sup> to the cin	
			his homework in the 6 his homework	
	B. 17	не '	· nis nomewo	
				Score: /12

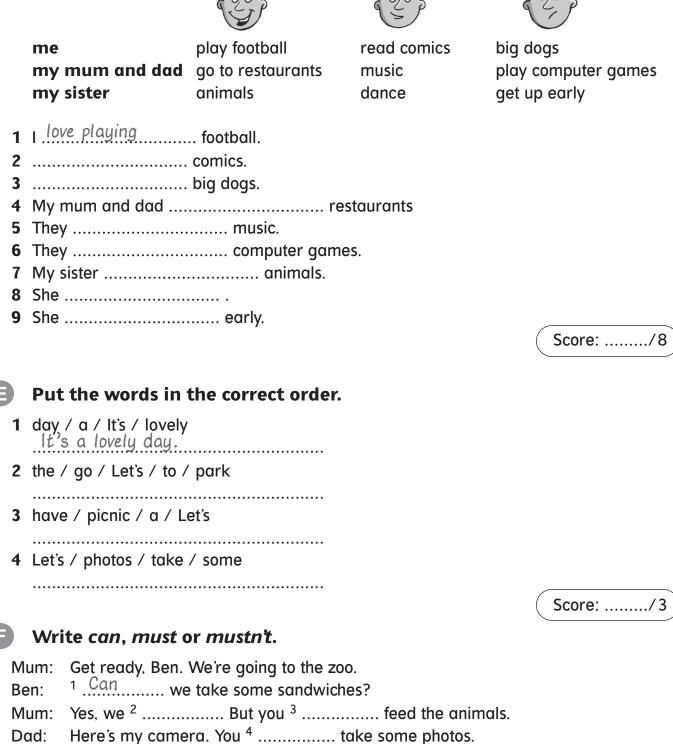
ש	Complete with one word.
1	I'mt swimming in the sea. It's very cold.
	Adam and Peter playing football in the park.
3	Don't move. I taking a photo.
4	They doing their homework. They're watching TV!
5	Dad sleeping?
6	No, he
7	you using the computer at the moment?
8	I can't talk on the phone. We eating our lunch.
9	Corky dancing. He's a funny bird.
10	Please be quiet. Mum watching her favourite TV show.
11	I can talk now. We're eating.
	(Score:/10 )
B	Complete with the Present simple or the Present continuous.
1	A: Look! That's Maria over there. She <sup>1</sup> 's playing
٠	B: What <sup>2</sup> (she / do) here? She usually <sup>3</sup>
	(do) her homework in the afternoon.
	A: Today is a holiday. There's no homework.
	A. loddy is a holiday. There's no homework.
2	A: Can I use the computer?
_	B: I'm sorry. I <sup>4</sup> (write) an e-mail at the moment.
	A: But it's Saturday afternoon. You usually <sup>5</sup> (go) to the sports
	centre on Saturday afternoon.
	,
3	A: Dad! You <sup>6</sup> (wear) sunglasses today. You never
	<sup>7</sup> (wear) sunglasses at home.
	B: Yes. And I <sup>8</sup> (wear) my new T-shirt. <sup>9</sup>
	(you / like) it?
	A: Yes. It's really cool.
	Score:/8

# Use your English (Units 16–19)

Nam	ne: Date:	<b>Total:</b> /40
A	Write a, some or any.	
1	A: I'm hungry. Are there 1y crisps?	
	B: No, but there are <sup>2</sup> biscuits in the cupboard.	
2	A: Hello. Can I help you?  B: I'd like <sup>3</sup> cheeseburger and <sup>4</sup> chips, please.	
	A: Sorry. We haven't got <sup>5</sup> chips today. We've got <sup>6</sup> vegetables.	
	B: No thanks. Can I have <sup>7</sup> green salad, please?	
3	A: Have you got 8 pencil?	
	B: Yes. Here you are. A: I need <sup>9</sup> paper too.	
	A. Theed 5 paper too.	Score:/8
B	Write How much or How many.	
1	How many people are coming to the picnic?	
	sandwiches are there?	
3	water do we need?	
4	orange juice is there?	
	fruit is there?	
6	glasses do we need?	
7	ice cream is there?	
8	plates do we need?	
9	tomatoes are there?	
		( Score:/8 )
C	Complete with one word.	
	My brother $1 \cdot \frac{\text{doesn'}t}{}$ want to work in an office. He wants to $2 \cdot \dots$	a pilot.
	My friends <sup>3</sup> to be football players. They want <sup>4</sup>	
	Real Madrid.  My mum and dad <sup>5</sup> to live in Italy. They want to <sup>6</sup>	in a
	restaurant.	III U
	My sister loves animals. She <sup>7</sup> to be <sup>8</sup> vet.	
	I <sup>9</sup> want to be a vet. I hate big dogs.	
		( Score:/8 )

#### Read and write.





But you <sup>5</sup> ...... be quiet in the zoo. And you <sup>6</sup> ..... run.

76

Mum:

Dad:

Good idea.

Score: ....../5

# Use your English (Units 20–24)

Nam	e: D	Oate:	<b>Total:</b> /40
A	Look, ask and answer.		
	200 MM M	14:00	21:00
	Suzie	Claire and Ann	Pete
	A 1Was Suzie at the z	zoo yesterday?	
		n at the supermarket yestero	day afternoon?
	B <sup>4</sup>		,
	A 5 Pete at home B 6	last night?	
	A 7 Pete at the cir	ema last night?	
	B 8 Ann at the libit	ary yesterday afternoon?	
	B <sup>10</sup>	, , ,	Score:/8
B	Complete the sentences.		
	Wewatched (watch) TV yeste		
2	I (help) my dad yes Suzie (buy) a new 1		
	I (write) an e-mail t	o my friend this morning.	
	Corky (go) to the ve My brother (eat) fiv		
7	It (snow) last week.	•	
	I (finish) my homew We (have) a party l	•	Score:/8
C	Read and answer.		
	Did you make a cake yesterda	y? (pizza) No, I made a p	izza.
2	Did you play tennis yesterday?	(football)	
3 4	Did you go to the supermarket Did you write a letter yesterda		
5	Did you drink some cola yester		
			Score:/4

D	Write	e senten	ces.							
X V	1   did	to the cindn't go to	the c	inema la s morning	g.	· · · · · ·				
X X	I didn' You w 4  We ho	t tidy my r ere at hon d ad a good	room la ne yesto  time at	st Saturd erday.  my cousi	ay. in's hous	e.				Score:/4
B	Circle	e the cor	rect w	ord.						
2 3 4	<ul> <li>Circle the correct word.</li> <li>A: Where / Who is Oliver?  B: He's my cousin.</li> <li>A: Where / What time is it?  B: Half past six.</li> <li>A: Why / What did you do yesterday?  B: I went to the sports centre.</li> <li>A: Whose / Who car is that?  B: It's my mum's.</li> <li>A: What / How old is your sister?  B: She's fifteen years old.</li> </ul> Choose and write.			7	B: A: B: A: B:	Where It's in y Why / Because Who / have we	.  our room.  What a se this cor  How ma	is my bag? re you laughing? nic is funny. any sandwiches		
	buy	going	ľm	make	not	They	're	to	watch	you
2 3 4 5 6 7 8	My br We're Bob ar I've go It's my I love Tomor	ing to live other can' staying at an are	t drive. home e in Loi ges. I'm hday to oliday.	He's goin this evenindon In going to omorrow. going	ing. We'r  I'm goin to be a v go	re going o g to . vet.	take ng t to ran	e driving to visit the ge juice I	TV. British M nim a pre	useum. sent.