SCHOLASTIC

Scholastic Success With

GRADE

WORKBOOK

CO

9

Includes:

- Letter–Sound Relationships
- High-Frequency Words
- Spelling Rules
- Proofreading
- And Lots More!



SCHOLASTIC

Scholastic Success With Spelling Grade 1

by Lisa Molengraft



Scholastic Success With Spelling: Grade 1 © Scholastic Teaching Resources

Scholastic Inc. grants teachers permission to photocopy the reproducible pages from this book for classroom use. No other part of this publication may be reproduced in whole or in part, or stored in a retrieval system, or transmitted in any form or by any means, electronic, mechanical, photocopying, recording, or otherwise without written permission of the publisher. For information regarding permission, write to Scholastic Inc., 557 Broadway, New York, NY 10012.

Cover art by Amy Vangsgard Cover design by Maria Lilja Interior illustrations by Mark Mason Interior design by Quack & Company

ISBN 0-439-55372-5

Copyright © 2004 Scholastic, Inc. All rights reserved. Printed in the U.S.A.

1 2 3 4 5 6 7 8 9 10 40 09 08 07 06 05 04

About the Book

Parents and teachers alike will find this book to be a valuable learning tool. The book is organized into 21 lists, each following a phonetic spelling rule. The list words were developed from a collection of ageappropriate, high-priority word lists. At the end of each list you will find two words that can be used as an academic challenge.

Throughout the book you will find the following symbols that represent various strategy-based skills:

Visual Discrimination Skills: Use this strategy to highlight visual similarities among words.

Sound Relationship Skills: Use this strategy to highlight sound patterns among words.



Dictation Skills: Read the dictation sentence aloud to children. Having children write the sentence will give them additional practice in spelling list words as well as practice in using correct punctuation.



Writing Skills: Use this strategy to practice writing sentences using the list words.

Reading Skills: These activities include stories and letters with missing words, giving children an opportunity to connect reading with writing.



Fun Stuff!: This section includes games, puzzles, and codes in which children apply previously learned strategies.

5:3

Challenge Word Activity: This section offers an opportunity to stretch spelling skills to a more difficult level using the two optional challenge words.

Bright Idea Activities: This section offers extension ideas to bridge learning beyond "the book" and into "the world."

Throughout the book children will find Review Lists. These are not a collection of "old words," but are new list words that follow previously learned patterns. This list gives children a chance to apply mastered skills and strategies as they spell new words.

Through a collection of well-prepared lists, age-appropriate challenges, valuable spelling strategies, and stimulating activities, children will gain the self-confidence they need to become strong spellers.

Table of Contents

Apples! Apples! (Short-a sound)4
Elephant Tricks (Short-e sound)6
Iggy the Inchworm (Short-i sound) 8
An Octopus (Short-o sound)10
Umbrella Fun (Short-u sound)12
Here Kitty! (Review)14
A Crazy Ape (Long-a sound)16
Let's Play in the Rain! (Long-a sound)18
Look Out! A Bee! (Long-e sound)
Ice Cream Truck (Long-i sound)22
Oh, Ovals! (Long-o sound)24
A Tight Squeeze (Review)26

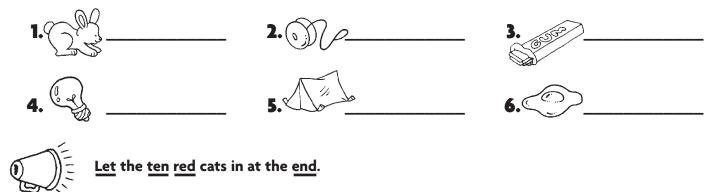
Those Thorns! (Digraph th)
Shiny Shells (Digraph sh)30
Changing Gears (Digraphs ch and wh)32
In My Backpack (Ending digraph ck)34
Shopping Spree (Review)36
Under the Arch (r-Controlled ar)
Ornaments Galore (<i>r</i> -Controlled or)40
To You, From Me (Different ways to use o)42
Under Control (Review)44
Master Spelling List46
Answer Key

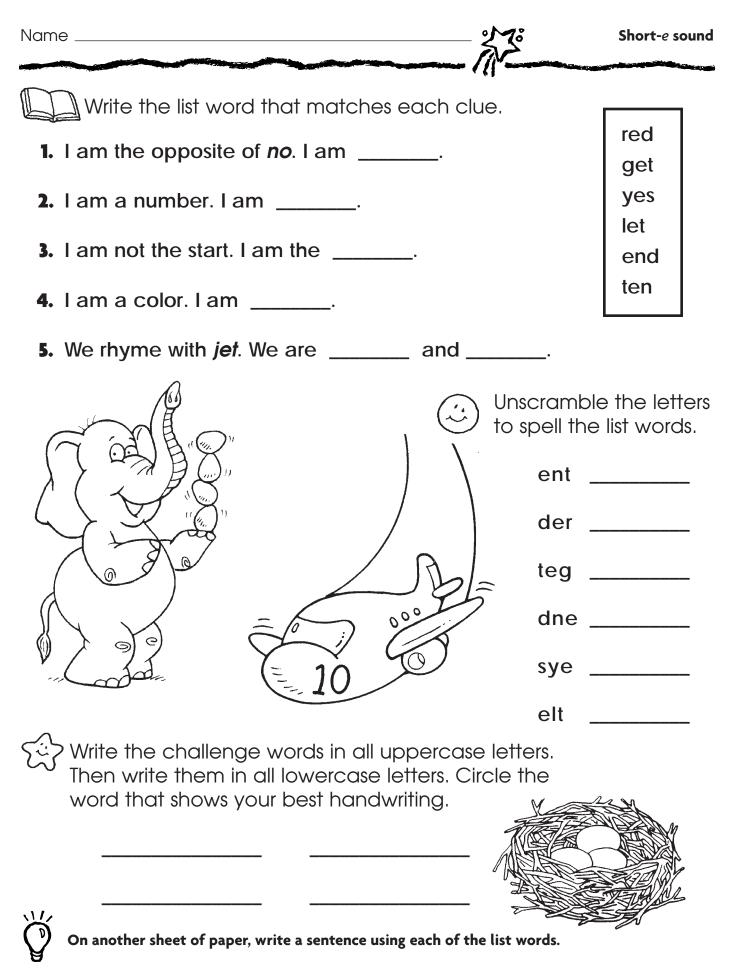
Name			Short-a sound
The short-a sound is	Apples! Apples of the beginning sound of	- (a	
Read each list word. short- <i>a</i> sound. Read.	Circle the letter the	ABLC	Organize . st words that
 an at 	1 2		begin with a
 as and 	3 4	-	
 5. can 6. had 6. Challenge Words 	5 6		
7. fast8. lamp	7 8	-	
	e) around the list 2. cin	word that is sp can 3.	elled correctly. et at
4. had dah	5. as	az 6.	nad and
Mom <u>and</u> Dad <u>hac</u>	<u>an</u> apple.		

Name							sti.		Short-a sound
	Use a			mplete	each	sentei	nce.		
	at	had	an	can	as	and		n h	\sim
1. V	Ne went	to	6	apple fa	rm.	l		000	a the second
2. V	Ne picke	ed greei	n	ree	d app	les.		Jur	
3. (One app	ole was a	as big		_ a b	all.	ing		and a
4. V	Ne	lot	s of fui	n!		_			
5. V	Ne went	home		dinne	ertime		NW/Z		-MAR3
6. N	Now Mor	m	m	nake ap	ple pi		-	SWA2	
							word is h rcle the t		two
	A . The second		S	(in		hi	danaas	stcan	
L'					¥.	kı	uhadtat	iand	
MAN	My Th	145		ZA	È	a	shadina	nde	
		MA &				da	ahcania	atean	
527	Write the	e challe	nge w	ord that	t mata	ches e	ach clue	Э.	
Ĩ	can be	turned	off and	don.la	ma_				
I	am not	slow. I a	am		·				
	Add a letter	· to the beg	inning of	as. an. and	at to m a	ake new v	words.		

Example an words are can, Dan, and fan.

Name		~~~~~~~~~~~~~~~~~~~~~~~~~~~~~~~~~~~~~~	Short-e sound
	Elephant Tricks		2
The short-e sound is the l	peginning sound of the word e	lephant.	
Read each list word. Circ makes the short <i>e</i> sound.	le the letter that		Ta
Read.	Copy.	B C Organ	nize.
1. end	1	list words	with <i>en</i>
2. get	2		_
3. let	3		
4. red	4	list words	with <i>et</i>
5. ten	5		
6. yes	6		_
Challenge Words		other list v	words
7. nest	7		_
8. went	8		
Write the list word the	at begins with the sam	ne sound as ec	ach picture.





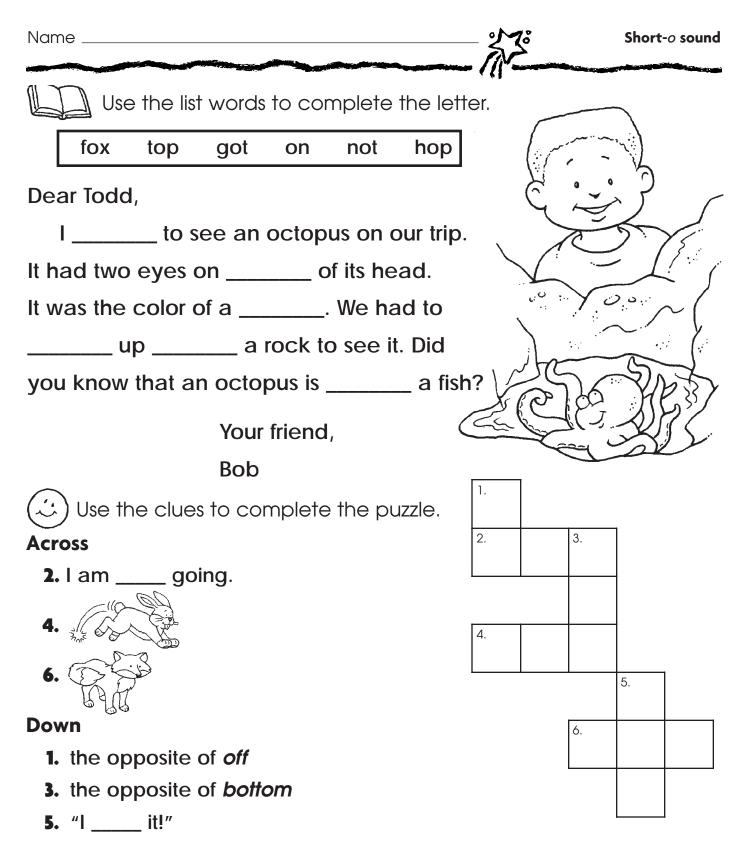
Name		- 27:	Short-i sound
	ggy the Inchwor beginning sound for the word		V.J.
Read each list word. Cire	cle the letter that ma	ikes the short-	i sound.
Read.	EDD Copy.	AL Or	ganize.
1. if	1		rds that with <i>i</i>
2. is	2		
3. big	3		
4. him	4	list wor begin	rds that with <i>h</i>
5. his	5		
6. sit	6		
Challenge Words		other I	ist words
7. will	7		
8. flip	8		
Write the list word the	hat ends with the san	ne sound as e	each picture.
1.	2.	_ 3.	?
4.	5.	and _	



<u>His big</u> pig <u>sits</u> in the mud.

Name							Short-i sound
Circle the	six misspe	elled	words	s. Write	them	n corre	ctly on the lines.
	him	is	sit	his	if	big	
		lggy	the I	nchwo	rm		
Tom has a	new pet	. It iz a	an ine	chworr	n. Hiz	name	is Iggy. Tom
keeps hem ir	a cage.	lggy	likes	to sist	on a l	leaf in	
the cage. Ef h	ne eats th 2.	ie lea	f, Igg	y will ç 	grow k	beg.	
3	4.						N/
5	6.			- ,	Yunch		2"
5 Write each that fits it.	list word	in the	shap	be box	Munc		
						T	
						K	
Each challe Circle the v	enge wor vords.	d is hi	dder	n three	times		
eflipli	thwill		tł	newill	tflip		
theriw	villertt		tr	iflipw	vitrei		
Cut letters from sheet of paper at		-	-	ach of th	e list wo	ords. Glue	them on another

Name		- 27:	Short-o sound
The short-0 sour	An Octopus In the beginning sound of the wo	ord octopus.	
Read each list wore makes the short- <i>o</i> s	d. Circle the letter that		
Read.	Copy.	ALBICI	Organize.
1. on	1	list w	ords with op
2. got	2		
3. hop	3		
4. fox	4.	list w	ords with <i>ot</i>
5. top	5.		
6. not	6.		
Challenge Wo		othe	r list words
7. rock	7.		
8. stop	8	6	
Write the list v	vord that matches each \wedge	picture.	(A)
1. 🥥	2.	- Here	
3.	4.		
The fox can he	p to the top.	int (



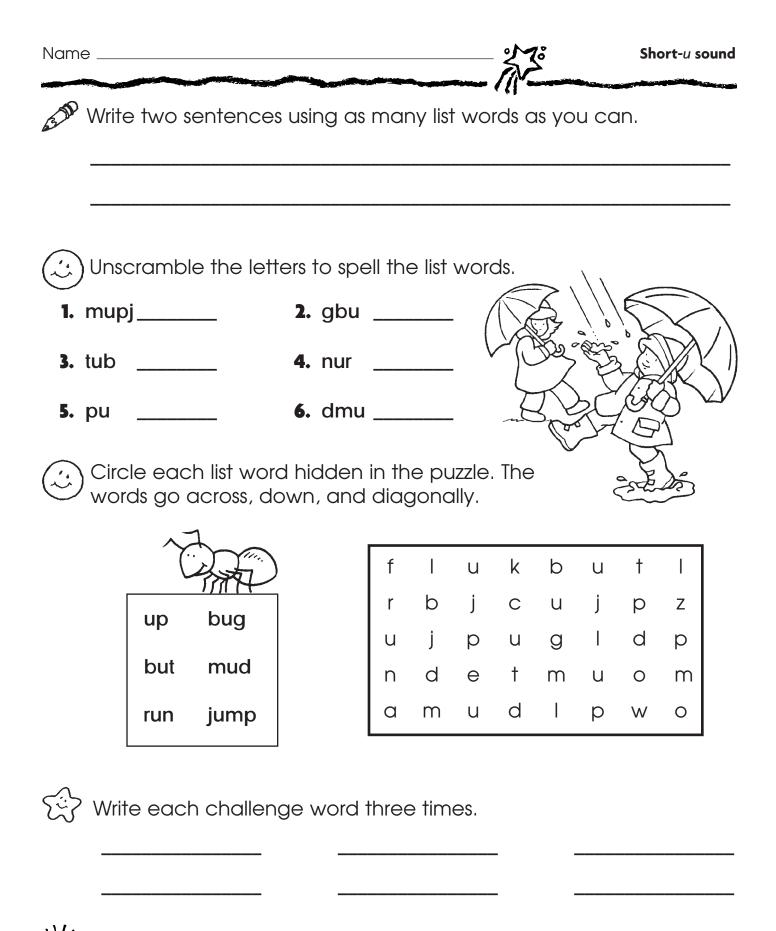
On another sheet of paper, write each of the challenge words. Draw a picture to illustrate each one.



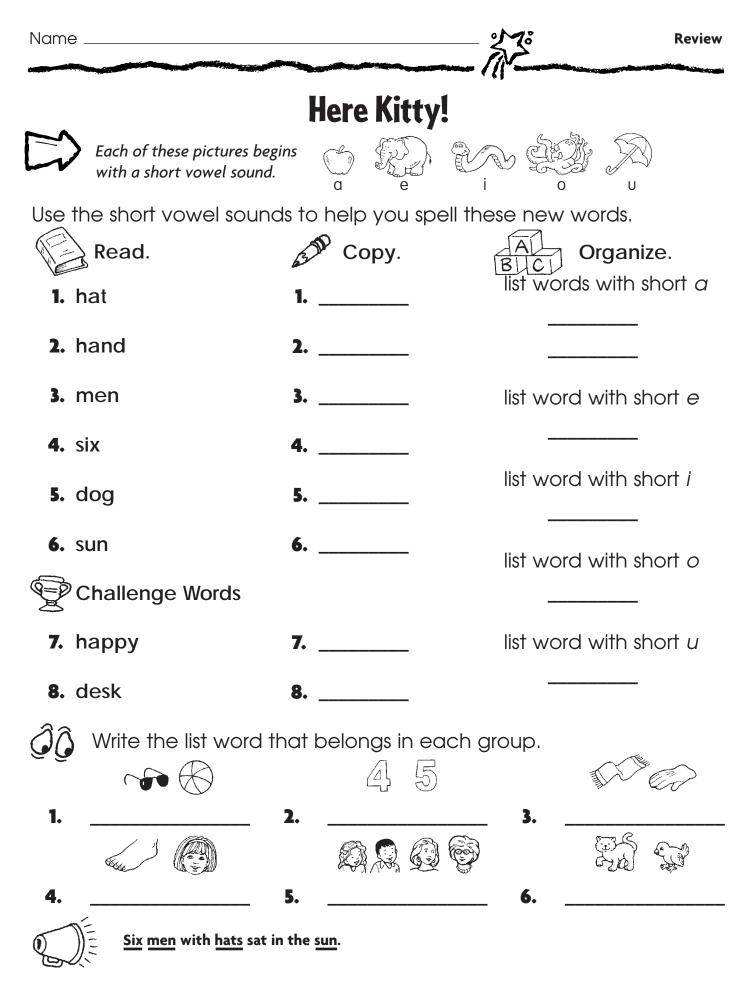
On another sheet of paper, write the list words in alphabetical order.

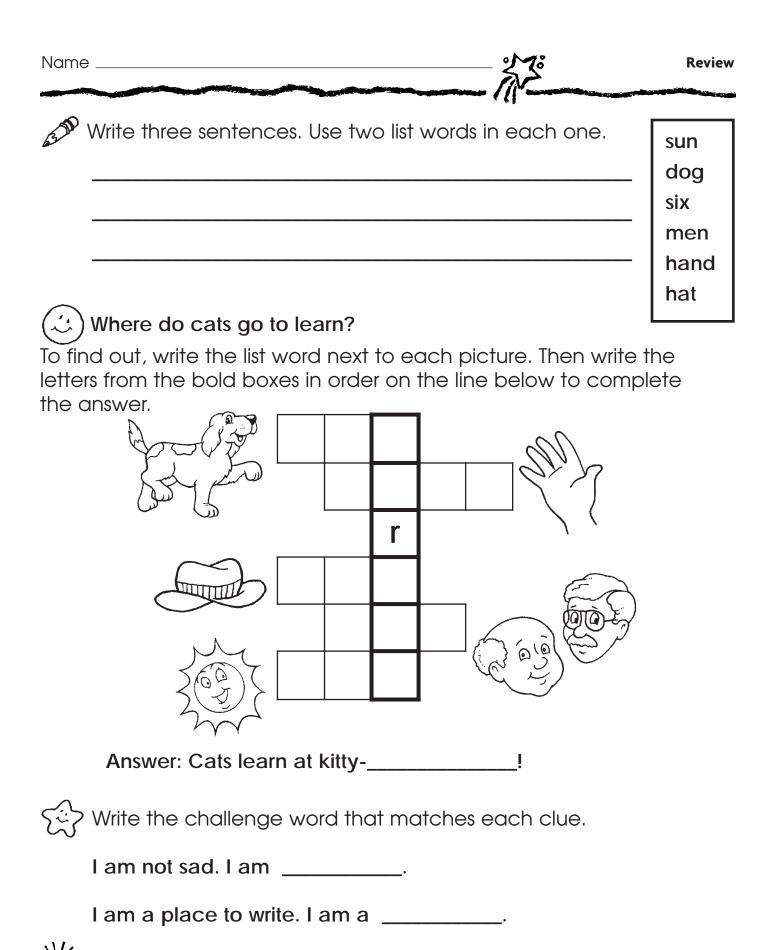
Name		- shi	Short- <i>u</i> sound
The short-U sound is the	Umbrella Fur e beginning sound of the wo		
Read each list word. Cir makes the short- <i>u</i> sound Read . 1. up		A B B two-letter	a nize . list word
 but run 	2 3	three-lette	er list words
4. bug 5. mud	4 5		
6. jump	6		
 funny puppy 	7 8	four-letter	list word
Write the list word 1. bud	that rhymes with ec 2. lump		
4. sun	5. tug	6. cup	
The <u>bug</u> can <u>run</u> and <u>j</u>	ump in the mud.	and a start	

Scholastic Success With SPelling: Grade 1 © Scholastic Teaching Resources









On another sheet of paper, draw a picture. Hide pictures of the list words in the big picture. Make a list of the words and ask a friend to find all six hidden pictures.

Name			Long-a sound
The long-a soun	A Crazy d is sometimes spelled a_e	-	Bo
Read each list wor	d. Circle the long c	and silent <i>e</i> .	
Read.	Copy	. AL	Organize.
1. ate	1		t words that lyme
2. make	2		
3. came	3		
4. name	4	— lis	t words that
5. gave	5	d	o not rhyme
6. tape	6		
Challenge Wo	ords	-	
7. frame	7		
8. snake	8		
Circle each	list word that is spel	led correctly.	
1. aet ate	2. tape	taep 3.	gave gav
	r <u>name</u> when she <u>came</u> .	make 6. 1	naem name

Name				Long-a sound		
Use a list word to complete the story.						
ate make came r	name	gave	tape			
A Crazy	Аре					
We saw a new animal at the zoo	o. He is	s an ape	. His			
is Hairy. He a banana. N	lext, he	e	_ over b	y me.		
He me his banana peel!	Then	he rippe	d my zoo	o map.		
Follow the clues to play tic-tac-to mark an X or O . The first to get the	oe. As hree in	you find a row is ⁻	each ans the winne	wer, er!		
 I look like cake, but I begin with 	<i>m</i> . Mar	k an X o	n me.			
2. I rhyme with <i>late</i> . Mark an O on r	ne.					
3. I begin like the word <i>got</i> . Mark an	n X on	me.				
4. I look like <i>ape</i> , but I begin with <i>t</i> .	Mark a	an <i>O</i> .				
5. I begin like the word <i>cake</i> . Mark	an X .					
6. I rhyme with the word <i>came</i> . Mar) .				
7. I am a challenge word. Mark an	X .	came	ate	tape		
	、	snake	make	at		
	P	gave	as	name		
جنج Write the challenge word that rh	-	with eac bo o	n picture.			
	目					
	F					
On another sheet of paper, scramble each of th unscramble them.	he list wo	-	friend to			

Name		- 273	Long-a sound
	Let's Play in the F	Rain!	× min
	d can be spelled with the letters o nd the letters ai like in the word m	ay like in	d j d j d j j j
Read each list wor	rd. Circle the letters that	make the long	- <i>a</i> sound.
Read.	Copy.	AL BLCI (Organize.
1. day	1		s with long-a pelled ay
2. rain	2		
3. tail	3		
4. play	4		
5. wait	5	list word:	s with long- <i>a</i>
6. stay	6	sound sp	•
Challenge Wo	ords		
7. away	7		
8. chain	8		
Write the list v	word that begins with the	e same sound c	as the picture.
· • • • • • • • • • • • • • • • • • • •	2.	3. 🖉))
4. [] ()	5.	6.	
We can stay to	o play in the rain one day.		

Name				Long-a sound
Write the list word the	at matche	s each	n clue.	
play wait day	rain t	ail	stay	Criticia
1. I am wet and fall from	the sky. I a	am		
2. I can be furry. I am a _	·			
3. I have a morning and a	a night. I a	m a _		
4. I am something you do	o with frien	ds. I a	m	
5. We mean the same thi	ng. We are	<u> </u>		and
Each list word is hidde	en two time	es. Circ	le the	words.
E Start on the	aplayra	nwai	t	taywaitpday
E E monthe and	watailin	irain		plydayraintal
A Mariana Mariana	dystaye	entail		nplaysstayen
Write the challenge w				

your best handwriting.



Look Out! A Bee!

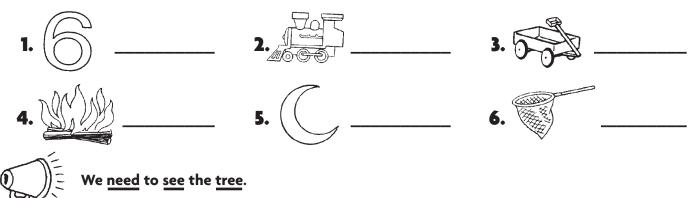
The **long-**e **sound** can also be spelled with the letter e like in the word **he** and the letters ee like in the word **need**.



Read each list word. Circle the letters that make the long-e sound.


Read.	Copy.	A Organize.
1. me	1	list words with long- <i>e</i> sound spelled <i>ee</i>
2. tree	2	
3. we	3	
4. need	4	
5. see	5	
6. feet	6	
Challenge Words		list words with long- <i>e</i> sound spelled <i>e</i>
7. sleep	7	
8. sheep	8	

Write the list word that begins with the same sound as each picture.

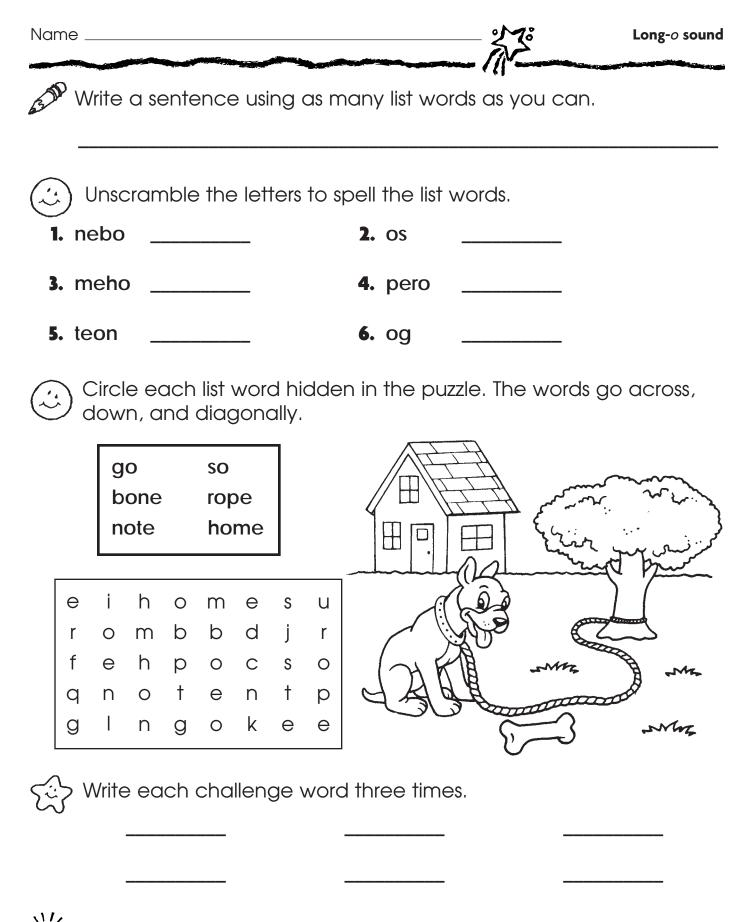


Name		Long-e sound
Circle the six misspelled words. Write	e them correctly or	the lines.
The Biggest Bee		feet
One day my dad took mee on a hike	2.	me
"Do you seie that beehive in the big trea	a?" I asked.	we
"It is two feat long!" said my dad.		tree
"We will ned a ladder to see," he said. W	Ve went up	see
the ladder, and a big bee came out. Wh	ne ran!	need
1 2	3	
4 5	6.	
Use the clues to complete the puzzle. Across 2. We have two 5. Your eyes help you 6. I Down 1. We food and shelter. 3. a tall plant 4. us	2. 4. 1	3. 6.
Write the challenge word that matche You do this at night.	es each clue two t	imes.
You may count these at night.		
Find each list word in some of your favorite books.		

Name		- %	Long-i sound
The long-i sound is can in the word ice and the	Ice Cream Truc be spelled with the letters i_e letter y like in the word try .	A	
Read each list word. Ci		ikes the long-i	sound.
Read.	ET Copy.	A BUCIOre	ganize.
1. by	1	list wor	ds with <i>i_e</i>
2. like	2		
3.	3		
4. my	4	list wor	ds with y
5. kite	5		
6. fly	6		
Challenge Words			
7. time	7	the sho list wor	
8. hi	8		
Write the list word	that rhymes with eac	h picture.	
1. 250	7	↓ ↓ ↓ ↓	
Write four list word	ls that rhyme with eac		
I try to <u>fly</u> a <u>kite by m</u>	y house.		

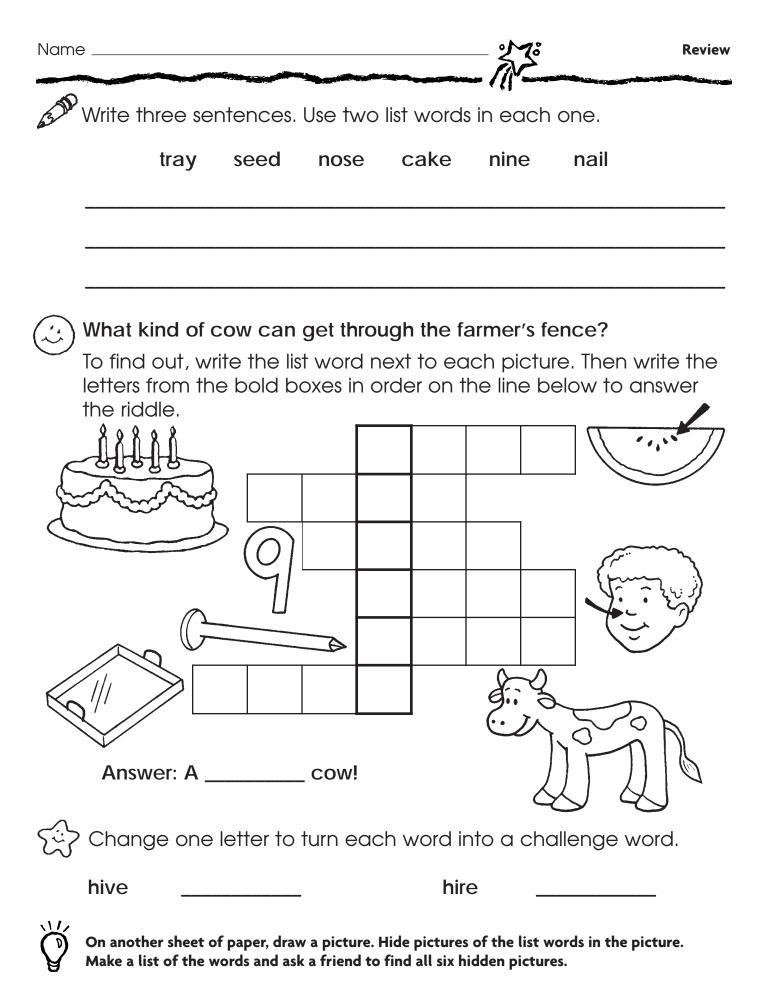


Name		- Mi	Long-0 sound
	Oh, Ovals! netimes spelled with the lette letters 0_e like in the word c		
Read each list word. Cir	cle the letters that m	ake the long	-o sound.
Read.	Copy.	BICI	Organize.
1. so	1		s with long- <i>o</i> pelled <i>o_e</i>
2. home	2		
3. go	3		
4. bone	4		
5. note	5		
6. rope	6	liaturard	
Challenge Words		sound sp	s with long- <i>o</i> pelled <i>o</i>
7. vote	7		
8. stone	8		
Write the list word w	with the same ending	g sound as ea 3. mm	ach picture.
4.	5	and	
I have a note to go ho	me.		



Cut letters from a newspaper to spell each list word. Glue them on another sheet of paper and read them to someone at home.

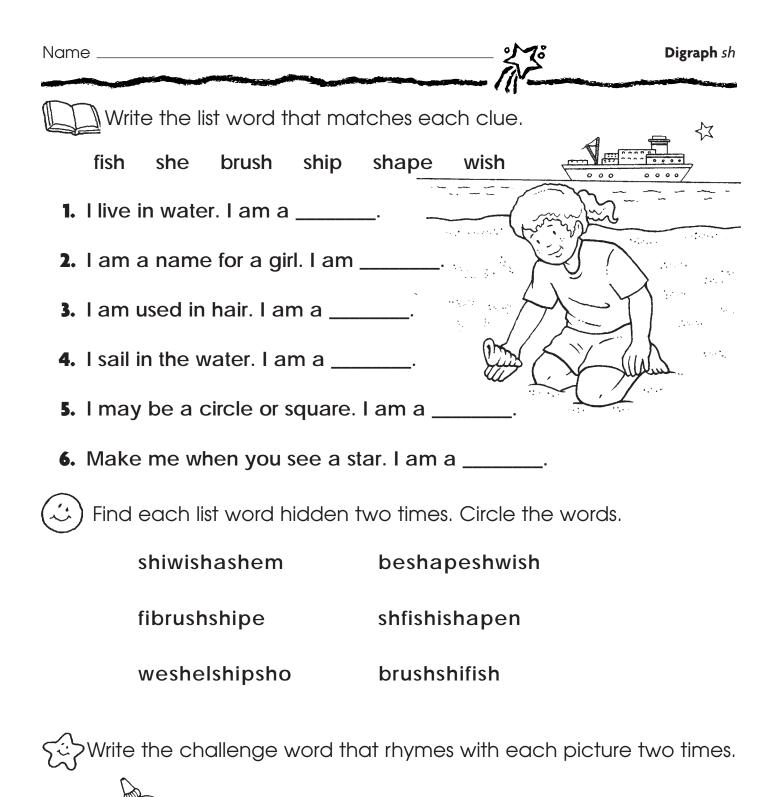
Name			Review
	A Tight Squ	ee7e	
	nds can be spelled with the	following letters:	
long a: a_e, ay, ai		ng i: long o: _e o_e	
Use the long vowel s	ound to help you sp	bell these new words.	
Read.	Copy.	BLC Organiz	ze.
1. cake	1	list words with long- <i>a</i> sound	
2. nail	2		
3. tray	3		
4. seed	4	list word with	
5. nine	5	long- <i>e</i> sound	
6. nose	6	list word with	
Challenge Word	S	long- <i>i</i> sound	
7. have	7	list word with	
8. here	8	long- <i>o</i> sound	
Write the list wo	ord that belongs in e	each group.	
1. 👾	_ 2. (3. "Dg _	
4. 7 8	_ 5.	6. F	
The <u>cake</u> on the	tray has <u>nine</u> candles.		



Name			Digraph th
The letters th make the so	Those Thorms! Dound at the beginning of the v	word thorn.	B
Read each list word. Circ	cle the letters <i>th</i> in ea	ch word.	TATING
Read.	Copy.	AL Orga	anize.
1. the	1	list word: begin w	
2. this	2		
3. with	3		
4. then	4		
5. bath	5		
6. that	6	list word	s that
Challenge Words		end with	
7. them	7		
8. they	8		
Write the list word the	nat rhymes with each	ı word.	
1. math	2. den	3. rat	
🖉 🧿 Unscramble each li	st word.		
4. het	5. hiwt	6. tsih	
That baby took a bath y	<u>vith this</u> toy.		

Name			***	Digraph th
	st word that co	ompletes each	*)	
"Mom, may I pick	flow	ver?" with	then thi	S
"Yes, but	_ flower has th	orns." then	that ba	ath
"But it is	_ prettiest one	." the this	that	
" be car	eful." With	Then The		
"Let's put it in a gla	ass wa	ater." this	bath witl	า
"Yes, like it is taking	g a!"	with the	bath	
Use the code	to spell each	list word.		
n i h	w t b	e s a		
1 2 3	4 5 6	7 8 9		
1.		2.		
5 3	9 5	6	9 5	3
3	2 8	4	3 7	
5 3	2 8	5	3 7	1
5 <u>3</u>	7	6.	2 5	3
Look closely c	at the spelling	of the challeng	ge words.	
00	How are the two words alike?			
How are they	different?			
Spell each list word aloud at the dinner table.				

Name			Digraph sh
	shiny Sl ake the sound at the beginn	ning of the word shell .	
Read. 1. ship	d. Circle the letters Copy. 1	AD BLC lis	n. A Organize . T words that egin with <i>sh</i>
 she fish 	2 3		
 shape wish bruch 	4 5		t words that nd with <i>sh</i>
 6. brush Challenge Wo 7. shine 	6 ords 7		
8. sho e	8.	 ord that is spelle	d correctly.
1. shipe ship	2. shape	shap 3.	she shee
4. fish fich	5. brosh ape of a <u>fish</u> by the <u>ship</u> .	brush 6.	wich wish





On another sheet of paper, scramble the list words. Ask someone at home to unscramble them.

Changing Gears

The letters ch make the sound at the beginning of the word **chain**. The letters wh make the sound at the beginning of the word **wheel**.

Read each list word. Circle the letters *ch* and *wh* in each word.

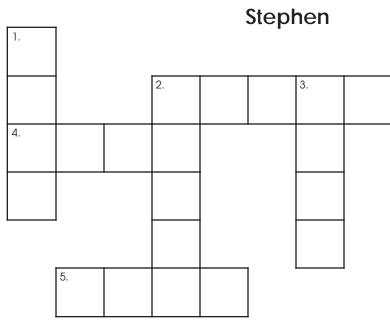
Read.	Copy.	BCO Organize.
1. chin	1	list words that begin with <i>ch</i>
2. chop	2	
3. whale	3	
4. when	4	list words that begin with <i>wh</i>
5. inch	5	
6. which	6	
Challenge Words		list words that
7. why	7	end with <i>ch</i>
8. what	8	
Write the list word	that rhymes with eac	ch word.
1. tail	2. mop	_ 3. pinch
4. pitch	5. pen	6. win
Which whale was an i	inch from the boat?	

Digraphs ch and wh

Dear Sam,

I got a new bike for my birthday! It is painted like an orca wale. It is an ich longer than my old bike. Wen I got on it the first time, I nearly fell off! The next time I bumped my chen on the handlebars! Now I can ride great, wich took a lot of work. I even go through puddles super fast!

Your friend,



1.	
2.	
3.	
4.	
5.	

) Use the clues to complete the puzzle.

Across

- 2. rhymes with itch
- 4. found on a ruler
- **5.** _____ will we go?

Down

- 1. part of a face
- 2. ocean animal
- 3. rhymes with shop

Find each challenge word hidden three times. Circle the words.
whiwhatwhtat
whtwhywhyatt

whywhttwhatt

wywhtwhatwy



Which list words do you think are the hardest to spell? On another sheet of paper, write the words in order from the easiest to the hardest to spell.

In My Backpack

The letters ck make the sound at the end of the word **pick**.

Read each list word. Circle the letters *ck* in each word.

Read.	Copy.	A Organize.
1. duck	1	list words with short-a sound
2. pack	2	
3. stick	3	list word with short-e sound
4. back	4	
5. neck	5	list word with short- <i>i</i> sound
6. rock	6	list word with short- <i>o</i> sound
Challenge Words		
7. clock	7	list word with short- <i>u</i> sound
8. quick	8	
$\hat{O}\hat{O}$ Write the list word	that matches ea	ch picture.
1.	2.	3.
4.	5.	6.
The duck sat on the re	ock near the <u>stick</u> .	

Scholastic Success With SPelling: Grade 1 © Scholastic Teaching Resources

Name	- 27:	Ending digraph <i>ck</i>
Use list words to complete the story.	(1)	
In My Backpack		neck
I went to the park with my friend Ben. We	e always	pack
some bread to feed the ducks. \	Ne sat on	rock
a near the water. Soon a white		duck
swam up to us. It had a ring around its	It	stick
came up to my backpack. It put its head in	n my	back
pack and found the bread! We let	it	
its head in again. It ate all of the bread! It w	vas funny!	
Write each list word in the shape box the number code to spell out what is in the box 1	backpack.	
29		$\sim - $
an instrument that tells time		
fast		
On another sheet of paper, write the list words in alphabet	tical order.	

Name		- :	Review
These two letters work together to make one sou	Shopping Spree and. th sh	CELEBRO (wh ck
Use the letter sounds to h Read. 1. shop	nelp you spell these r Copy. 1	AL	
 2. chip 3. dish 4. white 	2 3 4	list word	
 5. black 6. math 6. Challenge Words 	5 6	short- <i>i</i> sc 	ound
7. chick8. thank	 7 8 nat fits in each group 		r list words
1	2.	$- 3. \begin{bmatrix} 2 \\ 3 \end{bmatrix} \\ - 6. \begin{bmatrix} x \\ y \end{bmatrix}$	
I got the <u>black</u> and <u>whit</u>	e dish at the shop.	L	

Name				-	Review
3 Write three	ee sentence	es. Use two	list words i	n each or	ne.
bla	ack dish	shop	white	math	chip
How do					
To find out, w the words fro			•	•	ture. Then write
$\langle n \rangle$					Contraction (Contraction Contraction Contr
	\overrightarrow{R}	r			
				е	
		e			
			s		
Answer					I
0					·
00	e two letters	to turn eac			enge word.
thing			crae	СК	
On another	sheet of paper, v	write a definition	n for each list	word.	

Name			r-Controlled ar
The letters ar m	Under the Ar make the sound at the beginning of		
Read each list wo	ord. Circle the letters ar in	each word.	
Read.	Copy.	A BUCIO	rganize.
1. are	1		ords with he middle
2. hard	2		
3. star	3		
4. jar	4		
5. part	5	other	list words
6. farm	6		
Challenge W	/ords		
7. start	7		
8. shark	8		
R Write the list	word that rhymes with ea	ach word.	
1. card	2. art	3. harm	ו
4. car	and	and	
That part of t	the <u>star</u> is <u>hard</u> to see.		

Name				r-Controlled ar
1.	two list words in t	hese boxes.		
Find	cle the words.	hidden two times. pahardorare	et	rape
	fastararfarm	arfarmareth		
	stjartstarernt	tehardetpar	t	
Uns	cramble the lette	ers to spell the list v	words.	
raj		amrf	dhr	a
trap		rea	_ rast	
Chc Chc	w a picture show Illenge word as c	ring each challenç ı title for its matchi	ge word. Write ng picture.	e each
Γ				



On another sheet of paper, change one letter in each list word to make a new word. For example: jar becomes jam or far.

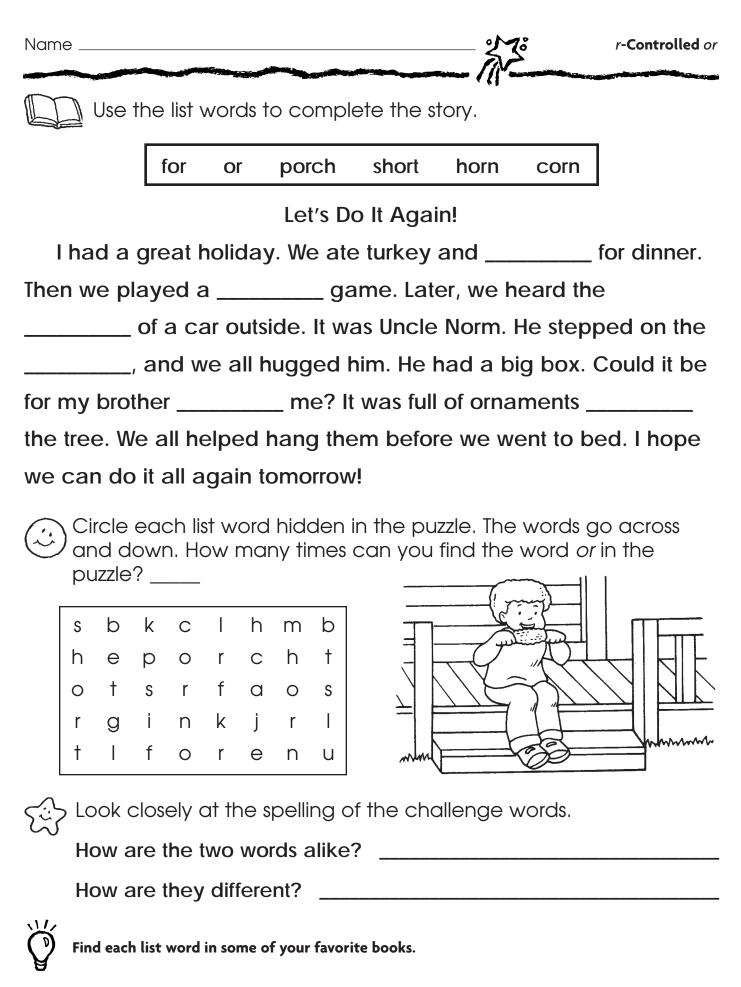
Name		r-Controlled or
Ornal The letters or make the sound at a	ments Galore	nent.
Read each list word. Circle the	e letters <i>or</i> in each word	
Read. 320	Copy.	Organize.
1. or 1. _	 list wo	or three-letter ords
2. corn 2		
3. porch 3		
4. horn 4. _		or five-letter
5. for 5	list wo	ords
6. short 6. _		
Challenge Words	-	
7. your 7		
8. horse 8		
Write the list word that beg	gins with the same soun	d as each picture.

) E We eat <u>corn or</u> cake on the <u>porch</u> for lunch.

5.

6.

4.



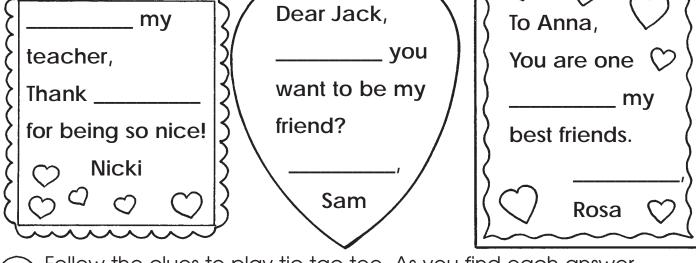
To You, From Me

The letter \circ can be used to make other sounds such as $\circ\circ$ like in the words **to** and **do** and \cup like in the words **of**, **from**, and **love**.

Read each list word. Circle the letter o in each word.

Read.	3 D Cor	oy.	AL	Orga	nize.
1. to	1			t words nort- <i>u</i> so	
2. do	2		-		
3. you	3		-		
4. of	4		-		
5. from	5		lis	t words	; with
6. love	6		00	0 (moo) sound
Challenge Words			-		
7. come	7		-		
8. some	8		-		
ÔÔ Draw a heart aro	und the list w	ord that is s	pelled	correc	tly.
1. luv love	-	уоо	3.	uv	of
4. to tu	5. frum	from	6.	du	do
Do you love to get c	ards from your frie	nds?			

Use the list words to complete the valentine cards. Be careful! These words are not spelled the way they sound.



Follow the clues to play tic-tac-toe. As you find each answer, $\xrightarrow{}$ mark an X or O. The first to get three in a row is the winner!


- I look like the word *dove* except I begin with *I*. Mark an *X* on me.
- 2. I rhyme with the word *love*. Mark an O.
- **3.** I begin like the word *time*. Mark an *X*.
- 4. I have three letters. Mark an O.
- 5. I begin like the word *dog*. Mark an X.
- 6. I am the opposite of *to*. Mark an *O*.
- 7. I am a challenge word that begins with the letter *c*. Mark an *X*.
- 8. I am a challenge word that begins with the letter s. Mark an O.

On another sheet of paper, write the list words in alphabetical order.

Write the challenge words in all uppercase letters. Then write them in all lowercase letters. Circle the word that shows your best handwriting.



Name ____



love

come

you

Different ways to use o

C'

Review

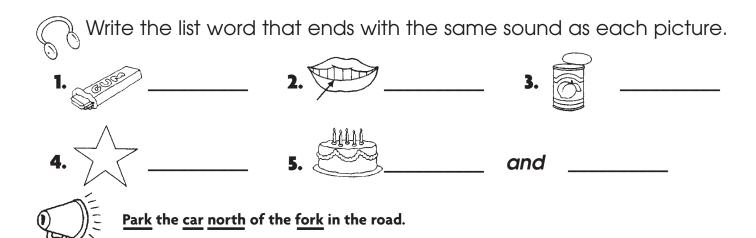
Under Control

The letters ar make the sound at the beginning of the word **arch**. The letters or make the sound at the beginning of the word **ornament**.

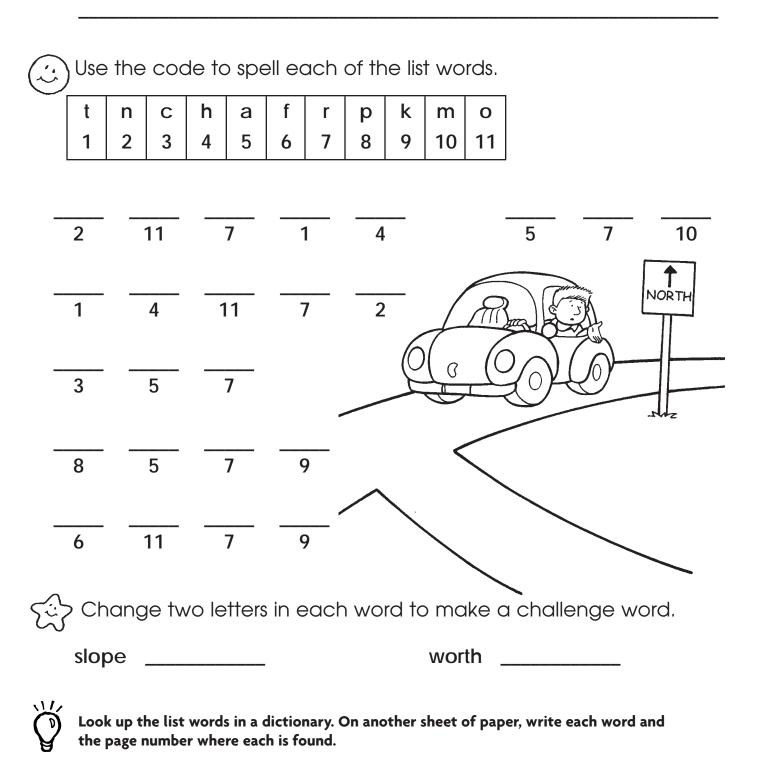


Use the letter sounds to help you spell these new words.

Read.	Copy.	BIC Organize.
1. car	1	list words with <i>ar</i> sound
2. fork	2	
3. arm	3	
4. thorn	4	
5. north	5	link a seconda a situ
6. park	6	list words with <i>or</i> sound
Challenge Words		
7. store	7	
8. world	8	



 $\sqrt{2}$ Write three sentences using as many list words as you can.



Review

Master Spelling List

an	do	if	or	tape
and	dog	inch	pack	ten
are	duck	is	park	that
arm	end	jar	part	the
as	farm	jump	play	then
at	feet	kite	porch	this
ate	fish	let	rain	thorn
back	fly	like	red	to
bath	for	love	rock	top
big	fork	make	rope	tray
black	fox	math	run	tree
bone	from	me	see	up
brush	gave	men	seed	wait
bug	get	mud	shape	We
but	go	my	she	whale
by	got	nail	ship	when
cake	had	name	shop	which
		name	shop	WHICH
came	hand	neck	short	white
came can	hand hard		-	
		neck	short	white
can	hard	neck need	short sit	white wish
can car	hard hat	neck need nine	short sit six	white wish with
can car chin	hard hat him	neck need nine north	short sit six so	white wish with yes
can car chin chip	hard hat him his	neck need nine north nose	short sit six so star	white wish with yes
can car chin chip chop	hard hat him his home	neck need nine north nose not	short sit six so star stay	white wish with yes
can car chin chip chop corn	hard hat him his home hop	neck need nine north nose not note	short sit six so star stay stick	white wish with yes





Page 4

begin with a: an, at, as, and; a in the middle: can, had; 1. an; 2. can; 3. at; 4. had; 5. as; 6. and

Page 5

1. an; 2. and; 3. as; 4. had; 5. at; 6. can; hidanaastcan; kuhadtatiand; ashadinande; dahcaniatean; lamp, fast

Page 6

en: end, ten; et: get, let; other: red, yes; 1. red; 2. yes; 3. get; 4. let; 5. ten; 6. end

Page 7

1. yes; 2. ten; 3. end; 4. red; 5. get, let; ten, red, get, end, yes, let

Page 8

i: if, is; h: him, his; other: big, sit; 1. big; 2. him; 3. if; 4. sit; 5. is, his

Page 9

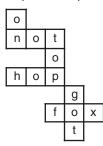
is; 2. His; 3. him; 4. sit;
 If; 6. big;
 big, sit, him; if, is, his;
 efliplithwill;
 thewilltflip; theriwillertt;
 triflip witrei

Page 10

op: hop, top; ot: got, not; other: on, fox; 1. top; 2. fox; 3. hop; 4. on

Page 11

got, top, fox, hop, on, not

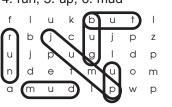


Page 12

two-letter: up; three-letter: but, run, bug, mud; fourletter: jump; 1. mud; 2. jump; 3. but; 4. run; 5. bug; 6. up

Page 13

Sentences will vary. 1. jump, 2. bug; 3. but, 4. run; 5. up, 6. mud

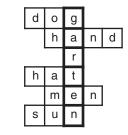


Page 14

a: hat, hand; e: men; i: six; o: dog; u: sun; 1. sun; 2. six; 3. hat; 4. hand; 5. men; 6. dog

Page 15

Sentences will vary.



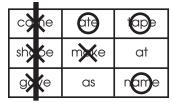
kitty-garten!; happy, desk

Page 16

rhyme: came, name; do not rhyme: ate, make, gave, tape; 1. ate; 2. tape; 3. gave; 4. came; 5. make; 6. name

Page 17

name, ate, came, gave



snake, frame

Page 18

ay: day, play, stay; ai: rain, tail, wait; 1. wait; 2. day; 3. rain; 4. tail; 5. stay; 6. play

Page 19

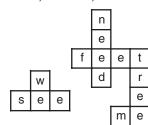
1. rain; 2. tail; 3. day; 4. play; 5. wait, stay; aplayranwait, taywaitpday; watailinrain, plydayraintal; dystayentail, nplaysstayen

Page 20

ee: tree, need, see, feet; e: me, we; 1. see; 2. tree; 3. we; 4. feet; 5. me; 6. need

Page 21

1. me; 2. see; 3. tree; 4. feet; 5. need; 6. We



sleep; sheep

Page 22

i_e: like, kite; y: by, my, fly; shortest: l; 1. like; 2. kite; by, l, my, fly

Page 23

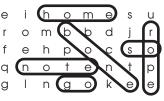
I, my, by, fly, kite, like; my, like, fly; I, kite, by

Page 24

o_e: home, bone, note, rope; o: so, go; 1. note; 2. rope; 3. home; 4. bone; 5. so, go

Page 25

Sentences will vary. 1. bone; 2. so; 3. home; 4. rope; 5. note; 6. go

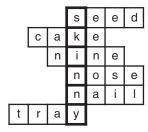


Page 26

a: cake, nail, tray; e: seed; i: nine; o: nose; 1. nose; 2. nail; 3. seed; 4. nine; 5. cake; 6. tray

Page 27

Sentences will vary.



skinny; have, here

Page 28

begin with th: the, this, then, that; end with th: with, bath; 1. bath; 2. then; 3. that; 4. the; 5. with; 6. this

Page 29

this, that, the, Then, with, bath; 1. that; 2. bath; 3. this; 4. then; 5.the; 6. with; They both begin with the letters **the**. One ends with m, and one ends with y.

Page 30

begin with sh: ship, she,shape; end with sh: fish,wish, brush; 1. ship;2. shape; 3. she; 4. fish;5. brush; 6. wish

Page 31

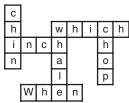
 fish; 2. she; 3. brush;
 ship; 5. shape; 6. wish; shiwishashem, beshapeshwish; fibrushshipe, shfishishapen; weshelshipsho, brushshifish; shoe, shine

Page 32

begin with ch: chin, chop; begin with wh: whale, when, which; end with ch: inch, which; 1. whale; 2. chop; 3. inch; 4. which; 5. when; 6. chin

Page 33

1. whale; 2. inch; 3. When; 4. chin; 5. which



whiwhatwhtat, whtwhywhyatt; whywhttwhatt, wywhtwhatwy

Page 34

short a: pack, back; short e: neck; short i: stick; short o: rock; short u: duck; 1. neck; 2. duck; 3. stick; 4. rock; 5. pack; 6. back

Page 35

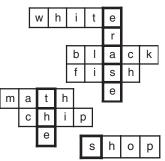
pack, rock, duck, neck, back, stick; rock, stick, neck; pack, duck, back; snack; clock, quick

Page 36

short **a**: black, math; short **i**: chip, dish; other: white, shop; 1. shop; 2. dish; 3. math; 4. chip; 5. white; 6. black

Page 37

Sentences will vary.



erase the s; thank, chick

Page 38

ar in the middle: hard, part, farm; other: are, star, jar; 1. hard; 2. part; 3. farm; 4. are, star, jar

Page 39

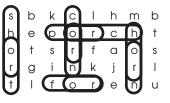
1.-2. Answers will vary. hapartjardar, pahardoraret, fastararfarm, arfarmareth, stjartstarernt, tehardetpart; jar, farm, hard; part, are, star

Page 40

two- or three-letter: or, for; four- or five-letter: corn, porch, horn, short; 1. short; 2. porch; 3. corn; 4. horn; 5. or; 6. for

Page 41

corn, short, horn, porch, or, for



5 times;

They both have the **or** sound. **Your** is spelled **our** and **horse** is spelled **or**.

Page 42

short u: of, from, love; oo: to, do, you; 1. love; 2. you; 3. of; 4. to; 5. from; 6. do

Page 43

To you; Do, From; of, Love

	IXe	c X ie
\$ € ₽₽		I
	×	×

Page 44

ar: car, arm, park; or: fork, thorn, north; 1. arm; 2. north; 3. thorn; 4. car; 5. fork, park

Page 45

Sentences will vary. north, arm, thorn, car, park, fork; store, world