Topics Include:

- ✓ Sentence Types
- ✓ Parts of Speech
- ✓ Common & Proper
- ✓ Sentence Structure
- ✓ Tenses
- ✓ Subject-Verb Agreement
- ✓ Capitalization
- ✓ Punctuation

And Lots More!

■SCHOLASTIC

success With

GRADE

SC-520102

VERB TENSES

A. Underline each verb. Write whether it is present, past, or future.

RETEACHING: The tense of a verb shows the time of the action. The present tense shows that the action is happening now. The past tense shows that the action happened in the past. The future tense shows the action will happen in the future.

ADJECTIVES

A. Complete the following phrases. For 1-4, write an adjective. For 5-8, write the article

a or an and a noun. game incredible beautiful

book

exciting colorful

3. an dog

RETEACHING: A

word that tells

place, or thin

and the are

B. In each sentence, underline each adjective and circle

 Alice visited an interesting museum. describes.

2. The museum was filled with fascinating art. 3. The guide provided detailed descriptions.

4. The bronze statue was her favorite.

5. One entire floor was devoted to bright paintings 6. The top floor contained ten enormous sculpture

7. The museum is a popular tourist stop. 8. Visitors can buy a delicious lunch in the cafe

Beautiful gifts are sold in the shop.

10. Many visitors spend a full day in the mus

I. My friend Miles stopped by my house.

2. He is a serious computer whiz.

3. We chatted with some of our classmates on the Internet.

4. We also downloaded the lyrics to our favorite song.

5. I study the unusual rhymes in the lyrics.

6. Someday I will write great songs like that, too.

7. Later in the afternoon, we finished our homework together.

8. Tomorrow we will attend a concert.

B. Write each of the verbs from Part A in the correct column below. Then fill in the chart with the other tenses of that verb. The first one is done for you.

Present Tense	Past Tense	E m
Istop		Future Tenso
2	stopped	will stop

■ SCHOLASTIC

success With Grand Control Grand C

State Standards Correlations

To find out how this book helps you meet your state's standards, log on to **www.scholastic.com/ssw**

Scholastic Inc. grants teachers permission to photocopy the reproducible pages from this book for classroom use. No other part of this publication may be reproduced in whole or in part, or stored in a retrieval system, or transmitted in any form or by any means, electronic, mechanical, photocopying, recording, or otherwise without written permission of the publisher. For information regarding permission, write to Scholastic Inc., 557 Broadway, New York, NY 10012.

Cover design by Ka-Yeon Kim-Li

ISBN-13 978-0-545-20102-5 ISBN-10 0-545-20102-0

Copyright © 2002, 2010 Scholastic Inc. All rights reserved. Printed in the U.S.A.

1 2 3 4 5 6 7 8 9 10 40 17 16 15 14 13 12 11 10

TABLE OF CONTENTS

Introduction 4
Types of Sentences 5
Complete and Simple Subjects 8
Complete and Simple Predicates
Compound Subjects and Predicates
Compound Sentences
Common and Proper Nouns
Singular and Plural Nouns
Possessive Nouns
Action Verbs With Direct Objects
Verb Tenses
Linking Verbs
Main and Helping Verbs38
Irregular Verbs41
Pronouns
Subject and Object Pronouns47
Possessive Pronouns
Subject-Verb Agreement 53
Dialogue and Quotations55
Adjectives 57
Prepositions58
Adverbs
Commas and Colons 60
Diagramming Sentences
Answer Key

INTRODUCTION

"Nothing Succeeds Like Success."

-Alexandre Dumas the Elder, 1854

And no other resource boosts kids' grammar skills like Scholastic Success With Grammar! For classroom or at-home use, this exciting series for kids in grades I through 6 provides invaluable reinforcement and practice in grammar topics such as:

- sentence types
- parts of speech
- common and proper nouns
- **♦** sentence structure
- verb tenses
- subject-verb agreement
- punctuation
- capitalization and more!

Each 64-page book contains loads of clever practice pages to keep kids challenged and excited as they strengthen the grammar skills they need to read and write well.

For almost every topic, you'll also find an assessment page that gives kids realistic practice in taking standardized tests—and helps you see their progress!

What makes Scholastic Success With Grammar so solid?

Each practice page in the series reinforces a specific, age-appropriate skill as outlined in one or more of the following standardized tests:

- Iowa Tests of Basic Skills
- California Tests of Basic Skills
- California Achievement Test
- Metropolitan Achievement Test
- Stanford Achievement Test

Take the lead and help kids succeed with Scholastic Success With Grammar. Parents and teachers agree: No one helps kids succeed like Scholastic.

Types of Sentences

A. Identify each type of sentence by writing declarative, interrogative, imperative, or exclamatory on the line.

RETEACHING: A declarative sentence makes a statement and ends with a period. An **interrogative** sentence asks a question and ends with a question mark. An **imperative** sentence gives a command and ends with a period or an exclamation point. An **exclamatory** sentence shows strong feeling and ends with an exclamation mark.

1.	Are you ready to write a story?		
2.	I need help!		
3.	Not every story gets printed.		
4.	Tell me a good ending.		
5.	We ate salad and roast beef.		
6.	I couldn't wait for lunch!		
В.	Read each group of words be and expresses a complete the If it is not a complete sentence	ought, write complete on	
1.	With my fork.		
2.	She liked my poem.		
3.	Was proud.		
4.	I'll write another letter.		
C.	Rewrite the incomplete thou sentences. Remember to cap	_	-
_			

Types of Sentences

A. Rewrite each sentence, using capitalization and the correct end punctuation. Then write declarative, interrogative, imperative, or exclamatory to tell what kind of sentence each one is.

RETEACHING: A **declarative** sentence makes a statement and ends with a period. An **interrogative** sentence asks a question and ends with a question mark. An **imperative** sentence gives a command and ends with a period or an exclamation point. An **exclamatory** sentence shows strong feeling and ends with an exclamation mark.

1.	do you like to write poems
2.	I can't believe my story won
3.	he asked me a lot of questions
4.	write back to me soon
В.	Write about an animal that interests you. Use each phrase in the type of sentence shown in parentheses ().
1.	(Declarative) I know about
2.	(Exclamatory) That's the best
3.	(Interrogative) Where is
4	(Imperative) Tell me

Types of Sentences

Read each sentence. Decide how the underlined words should be written. Fill in the bubble next to your answer.

- 1. Go to the library and check out a few books on wolves?
 - a wolves!
 - b wolves.
 - c correct as is
- 2. you will learn that the gray wolf and the red wolf are distant relatives of domestic dogs.
 - (a) You will learn
 - **Will** you learn
 - c correct as is
- **3.** <u>a wolf will</u> not attack a human unless it is provoked.
 - (a) Will a wolf
 - **b** A wolf will
 - c correct as is
- 4. Tell me what wolves eat besides rabbits.
 - a rabbits?
 - (b) rabbits!
 - c correct as is
- **5.** wolves eat deer, snakes, insects, and sometimes fruit?
 - Do wolves
 - **b** Wolves
 - c correct as is

- 6. What an eerie sound a wolf howl is!
 - a is?
 - **b** is
 - c correct as is
- 7. red wolves are being bred in zoos because the wolf is almost extinct.
 - Are red wolves
 - **b** Red wolves are
 - c correct as is
- 8. What happens to the red wolves when they're old enough to care for themselves.
 - (a) themselves?
 - b themselves!
 - c correct as is
- **9.** The young wolves are released in forests.
 - a forests?
 - **b** forests!
 - c correct as is
- **10.** Working with wolves is such an interesting job
 - a interesting job!
 - **b** interesting job?
 - c correct as is

COMPLETE AND SIMPLE SUBJECTS

RETEACHING: The complete subject is all the words in the subject of a sentence. The **simple subject** is the main word or words in the subject of the sentence. It tells who or what the sentence is about.

- A. Draw a line between the subject and the predicate of each sentence.
 - 1. This story tells about Jamie and Grama Bowman.
 - 2. Grama Bowman used to tell Jamie stories.
 - 3. Jamie's great-grandmother loved to see the fox's tracks.
 - 4. Her best friend, Wokwses the Fox, left the tracks.
 - 5. That clever fox delighted Grama.
 - 6. Grama's song is a kind of fox song.

B. Underline the complete subject once and the simple subject twice.

- 1. The autumn leaves were blowing in the wind.
- 2. The old Indian people told a story about the leaves.
- **3.** The fall season is the time for leaf dances.
- 4. The leaves put on their best colors at that time.
- **5.** The cold, autumn wind comes to take them.
- 6. Grama Bowman, a wise woman, told Jamie this.
- 7. The old leaves are like old people.
- 8. Their final dances are very beautiful.
- 9. The very best dances occur in autumn.
- **10.** Grama Bowman's story explains a natural event.

COMPLETE AND SIMPLE SUBJECTS

RETEACHING: The complete subject is all the words in the subject of a sentence. The **simple subject** is the main word in the subject of the sentence. It tells who or what the sentence is about.

- A. Read the sentences below. Underline each complete subject once.
- 1. Old, wise Grama Bowman teaches Jamie a song.
- 2. The first line of the song is "Hey, kwah nu deh."
- 3. The words of the song repeat.
- 4. This song, a kind of chant, stays in Jamie's memory forever.
- 5. Her dream includes this song.
- **6.** A fox with glistening eyes appears in the answer to the song.
- 7. The fox, a mysterious animal, disappears again.

B. Read the sentences below. Underline each simple subject twice.

- 1. The events in Jamie's dream tell a great deal.
- 2. Her conversations in the dream show her relationship to Grama Bowman.
- 3. Their actions reveal a loving closeness.
- 4. Jamie, Grama Bowman's great granddaughter, learns from her.
- 5. Both characters enjoy each other's company.
- **6.** Grama's lessons to her will live on in Jamie's memory.
- 7. Grama Bowman, a guide and teacher, shares her knowledge.
- 8. The world of nature is Grama's home.

COMPLETE AND SIMPLE SUBJECTS

- A. Fill in the bubble next to the complete subject of each sentence.
- 1. Jamie's great-grandmother was an Abenaki Indian.
 - a Jamie's great-grandmother
 - **b** Abenaki Indian
 - © great-grandmother
- **2.** This old woman moved in with Jamie's family.
 - a woman
 - **b** old woman
 - © This old woman
- **3.** Their house on the Winooski River had a maple woods behind it.
 - Winooski River
 - Their house on the Winooski River
 - c had a maple woods
- **4.** The woods up the hill contained birch trees.
 - The woods
 - **b** contained birch trees
 - The woods up the hill
- **5.** Sweet, wild blueberries grew there.
 - a blueberries
 - **b** Sweet, wild blueberries
 - © wild blueberries

- B. Fill in the bubble next to the simple subject of each sentence.
- 1. Early settlers from France learned from the Abenaki Indians.
 - a settlers
 - **b** France
 - © Early settlers from France
- 2. The Native Americans taught the settlers about blueberries.
 - (a) Americans
 - **b** The Native Americans
 - © Native Americans
- **3.** The dead blueberry bushes are burned each fall.
 - a blueberry
 - **b** are burned
 - © bushes
- **4.** The new, green plants will be stronger in the spring.
 - a green plants
 - **b** plants
 - © spring
- 5. Proper care of plants makes a difference.
 - a care
 - **b** makes
 - © plants

COMPLETE AND SIMPLE PREDICATES

A. Underline the complete predicate once and the simple predicate twice. Then write A if the simple predicate is an action verb, or B if it is a state-of-being verb.

1. Listening to the radio is popular among my classmates.

RETEACHING: The **complete predicate** is all the words in the
predicate of a sentence. The simple
predicate is the main word in the
complete predicate. It is the verb,
the word that shows action or state
of being.

2.	My friends and I listen to the latest pop music on the radio.
3.	Our class danced in the gym last Friday afternoon.
4.	Some of the teachers at the dance sang some "oldies."
5.	The dance was a huge success among students and teachers.
6.	Some parents stood along the side of the gym.
7.	They seemed amused by the music and dancing.
В.	For each complete subject, write a complete predicate. Then underline the complete predicate once and the simple predicate twice. Use action verbs and state-of-being verbs.
1.	My fifth-grade class
2.	Some of the younger students in my school
3.	My favorite book
4.	The movie

COMPLETE AND SIMPLE PREDICATES

A. Read the sentences below. Underline each complete predicate once.

RETEACHING: The complete predicate is all the words in the predicate of a sentence. It tells what the subject does or is. The **simple** predicate is the main word in the complete predicate. It shows an action or state of being.

- 1. The game against the Kansas City Royals would start soon.
- 2. The left fielder was running out to the field beside Ken.
- 3. A tingle of excitement ran down Ken junior's back.
- 4. The new left fielder was none other than his dad.
- **5.** The crowd at the stadium let out a roar.
- 6. All the fans, in the stadium and out of it, knew this was a great moment.
- 7. Ken, the left fielder's son, felt so happy!

B. Read the sentences below. Underline each simple predicate twice.

- 1. I read the story of Ken Griffey, Junior and Senior.
- 2. These two famous players are father and son.
- 3. They even played on the same team together.
- **4.** Both men were in the Seattle Mariners line-up.
- **5.** This father-son team made history.
- 6. The President of the United States sent them a telegram after one great game.
- 7. The Griffeys appeared together on a few television shows.
- 8. These two great athletes remain famous today.



On a separate piece of paper, write about something you enjoy doing with your family. Underline each complete predicate once and each simple predicate twice.

COMPLETE AND SIMPLE PREDICATES

- A. Read each sentence. Fill in the bubble next to the complete predicate.
- 1. Our fifth-grade class performed a musical Friday.
 - a fifth-grade class
 - **b** performed a musical Friday
 - c performed
- **2.** Parents and teachers attended the event, too.
 - (a) attended the event, too
 - (b) attended
 - © Parents and teachers
- **3.** Mr. Stein, our teacher, was the musical director.
 - a Mr. Stein, our teacher
 - (b) was the musical director
 - c the musical director
- 4. He also chose the musical numbers.
 - He also chose
 - **b** chose
 - c chose the musical numbers
- **5.** Some of us worked behind the scenes.
 - (a) worked behind the scenes
 - **Some of us**
 - c worked

- B. Read each sentence. Fill in the bubble next to the simple predicate.
- 1. Some students were in charge of building the stage sets.
 - Some students
 - **b** were
 - c in charge of
- 2. Others collected costumes.
 - (a) collected
 - (b) collected costumes
 - © Others
- **3.** Any kind of performance is definitely a group effort!
 - a performance
 - **b** is definitely
 - c is
- **4.** Everyone was a little nervous before the performance.
 - a was
 - **b** Everyone
 - c nervous
- **5.** Mr. Stein congratulated us after the thunderous applause.
 - a thunderous applause

 - c congratulated

COMPOUND SUBJECTS AND PREDICATES

A. If the sentence has a compound subject, underline each simple subject once.

Circle the conjunction. If the sentence has a compound predicate, underline each verb twice. Circle the conjunction.

retreaching: A compound subject is two or more simple subjects that share the same predicate. The simple subjects are joined by the conjunction and or or. A compound predicate is two or more simple predicates that share the same subject. The simple predicates are joined by the conjunction and or or.

- 1. Families and friends often help each other during times of hardship.
- 2. During a war, people sometimes leave their homes and lose their belongings.
- 3. Intelligence, courage, and luck can help people survive.
- 4. Food and clean water may become scarce.
- **5.** Many young people join the army or work in factories.
- B. Read each pair of sentences. Then combine them to form a compound subject or a compound predicate. Write your new sentence on the line.
- 1. Annemarie played with the dolls. Ellen played with the dolls.
- 2. Kirsti cried about the shoes. Kirsti complained about the shoes.
- 3. Annemarie brushed her hair. Annemarie handed the brush to Ellen.
- 4. Families hid in the house. Families fled to the forest.

COMPOUND SUBJECTS AND PREDICATES

- A. Read the sentences. Underline compound subjects once and compound predicates twice. Circle the conjunctions.
- 1. Annemarie and Ellen are good friends.
- 2. Their homes and families are in Denmark.
- 3. The girls sometimes talk or giggle with Annemarie's sister.
- 4. All three children joke, laugh, and play games together.
- **5.** The Rosens or the Johansens will be there.
- 6. Families and friends help each other in time of war.
- 7. The Johansens hide Ellen and keep her safe.
- **8.** Ellen reads and sings to Kirsti.
- 9. Denmark, Holland, and other countries struggled during the war.
- **10.** People succeed or fail in surprising ways.
- B. Select two sentences from Part A, one with a compound subject and one with a compound predicate. Rewrite each sentence with your own compound subject or predicate.



On a separate piece of paper, write a paragraph about someone who might help you carry out a difficult task. Tell what they might do. Use compound subjects and predicates.

RETEACHING: A compound subject is two or more simple subjects joined

A **compound predicate** is two or

more simple predicates joined by the

by the **conjunction** and or or.

conjunction and or or.

COMPOUND SUBJECTS AND PREDICATES

- A. Decide if the underlined part of each sentence is correct. Fill in the bubble next to the correct answer.
- 1. <u>I, George, and Tina</u> are playground monitors.
 - George and I and Tina
 - **b** George, Tina, and I
 - c correct as is
- 2. We watch for problems and solve them.
 - a watch solve for problems,
 - **b** watch for problems or solve.
 - c correct as is
- **3.** <u>Keith and Tracy</u> asked me for help with a problem.
 - (a) Keith, and Tracy
 - **b** Keith, Tracy
 - c correct as is
- **4.** Their friend Matt <u>hit a ball lost it</u> on the school roof.
 - a hit a ball, lost it
 - b hit a ball and lost it
 - c correct as is
- 5. <u>I and Tina</u> found Matt in a corner of the playground.
 - ^a Tina and I
 - **b** I or Tina
 - c correct as is

- 6. He pointed showed us where it went.
 - a pointed and showed us
 - **b** pointed or showed us
 - c correct as is
- 7. Tina <u>looked up, turned, walked</u> over to Ms. Weiss.
 - a looked up, turned, and walked
 - **b** looked up and turned, walked
 - c correct as is
- 8. Ms. Weiss joined us or helped with the discussion.
 - (a) joined us and helped
 - **b** joined us, helped
 - c correct as is
- **9.** Ms. Weiss said we could get the custodian, find another ball.
 - a get the custodian, and find
 - **b** get the custodian or find
 - c correct as is
- **10.** Matt <u>smiled and went to find</u> the custodian.
 - a smiled, and went to find
 - smiled and, went to find
 - c correct as is

COMPOUND SENTENCES

RETEACHING: A compound sentence is a sentence made up of two simple sentences joined by a comma and the conjunction *and*, *but*, or *or*.

A. Circle the conjunction in parentheses () that makes sense. Then rewrite the sentence using the conjunction.

1. I want to go to the movies, _____ my friend Pat does not. (or, but) 2. It rained last night, _____ we had to stay home. (and, but) **3.** Ed will drive to Texas, _____ he will take the train. (or, and) 4. It snowed this morning, _____ the sun came out this afternoon. (but, or) B. Write a compound sentence from the two simple sentences. Use the conjunction shown in parentheses (). 1. We wanted to ride our bikes home. Mine had a flat tire. (but) 2. The whistle blew. The train pulled out of the station. (and) **3.** I will finish the job today. Bob will finish it tomorrow. (or)

COMPOUND SENTENCES

A. In the space provided, combine each pair of sentences into one compound sentence.

Use a comma and choose the conjunction (and, but, or or) that makes the most sense.

RETEACHING: A compound

sentence is a sentence made up of two independent thoughts joined by a comma and the conjunction *and*, *but*, or *or*.

1.	Our cousins arrived. We were very happy to see them.
•	Eileen had cut her hair short. Her twin sister Emily still had long hair.
•	They had always looked exactly alike. I could not get used to them!
•	Would they play with me? Would they play only with my older sisters?
•	First Eileen gave me a hug. Then Emily did the same.
•	Our parents went into the kitchen to talk. The rest of us preferred to be outside.
•	We used to have a hiding place. I was not sure if Eileen and Emily would remember it.
•	At dinner, Mom said the twins could stay with us. We could go stay with them.
•	Write a paragraph about a skill or sport you have learned. Use different types of sentences to make your writing interesting.

COMPOUND SENTENCES

Decide if there is an error in the underlined part of each compound sentence. Fill in the bubble next to the correct answer.

- We cleaned our house last weekend and <u>I</u> threw out some old books and toys.
 - (a) weekend but I
 - **b** weekend, and I
 - c correct as is
- 2. Old toys went in a big plastic <u>bag</u>, but old books went in a box.
 - a bag, old books
 - **bag** or old books
 - c correct as is
- **3.** I could have cleared my book <u>shelf</u>, and I wanted to keep a few old favorites.
 - a shelf, but I
 - **b** shelf, And I
 - c correct as is
- **4.** I gave some toys to a <u>neighbor but, most</u> went to the thrift store.
 - a neighbor, but most
 - **b** neighbor and most
 - c correct as is
- **5.** We drove to the thrift store, and I helped carry the boxes inside.
 - a store and I
 - **b** store, But I
 - c correct as is

- **6.** I wanted to look around the <u>store but</u> we didn't have time.
 - (a) store and we
 - **b** store, but we
 - c correct as is
- 7. I saw an old typewriter there, and no one uses those things anymore!
 - (a) there, but no one
 - **b** there but No one
 - c correct as is
- **8.** We stopped at the <u>library</u>, and each of us checked out some books.
 - a library, Each
 - **b** library and each
 - c correct as is
- 9. My shelves looked empty, the library books helped fill them up a little.
 - a empty, but the library books
 - **b** empty, or the library books
 - c correct as is
- **10.** I loved my old <u>books but, my interests</u> have changed as I've gotten older.
 - a books but my interests
 - **b** books, but my interests
 - c correct as is

COMMON AND PROPER NOUNS

RETEACHING: A common noun names any person, place, or thing. A proper noun names a specific person, place, or thing and begins with a capital letter.

- A. Read the sentences below. Underline any common nouns in each sentence once and any proper nouns twice.
- 1. Mr. Sherlock Holmes is a famous fictional detective.
- 2. This character was created by the author Sir Arthur Conan Doyle.
- **3.** Holmes appeared in 56 stories and several novels written by Doyle, including *The Sign of Four*.
- 4. He was often assisted by his friend Dr. John Watson.
- 5. They worked together on mysteries throughout the city of London.
- B. Read the sentences below. Identify the underlined words in each sentence as proper or common nouns.
- 1. Peter Jones is a detective who works at Scotland Yard.
- 2. Yesterday Mr. Reginald Merryweather came to him with a very strange story.
- 3. It seems that rare coins are missing from the Bank of London where he works.
- 4. The money was kept in a safe at the bank.
- 5. Peter Jones decided to call Sherlock Holmes to assist him with the case.

COMMON AND PROPER NOUNS

RETEACHING: A common noun names any person, place, or thing. A proper noun names a specific person, place, or thing and begins with a capital letter.

- A. Read the following sentences. Circle the proper noun(s) in each sentence and then write what it names on the line. The first one has been done for you.
- 1. I read the Dallas Morning News every day.

newspaper

- 2. We have two dogs, named Archie and Samantha.
- 3. In the fall, I will attend Nichols Middle School.
- **4.** We are going to read about the Industrial Revolution.
- **5.** Did you have a good time at our Fourth of July picnic this year?
- 6. I want to join the National Geographic Society.
- B. Complete the chart by filling in each missing common or proper noun.

 The first one has been done for you.

Common Noun	Proper Noun
newspaper	Daily News
era	
	Chicago
pet	
president	
	Memorial Day
	Best Toy, Inc.

COMMON AND PROPER NOUNS

Decide if there is an error in the underlined nouns. Fill in the bubble next to the correct answer.

- 1. I think aunt Anita made tacos.
 - Aunt Anita
 - **b** aunt anita
 - c correct as is
- 2. We take a vacation in <u>Redwood</u>
 <u>National Park</u> every summer.
 - Redwood National park
 - **b** Redwood national park
 - c correct as is
- **3.** I have a doctor's appointment on tuesday, May 9.
 - a tuesday, may 9
 - **Tuesday, May 9**
 - c correct as is
- 4. The civil war period is fascinating.
 - Civil war
 - **b** Civil War
 - c correct as is
- **5.** Albert bought take-out food last night from Grandma's good eats.
 - Grandma's Good Eats
 - **b** grandma's Good Eats
 - c correct as is

- **6.** Josie learned <u>French in France</u>.
 - a french in France
 - **b** french in france
 - c correct as is
- 7. Large cats can be found in both <u>north</u> and south America.
 - North and South America
 - (b) north and south america
 - c correct as is
- 8. Carla moved to el Paso, Texas.
 - a El paso, Texas
 - **b** El Paso. Texas
 - c correct as is
- 9. I'm planning to take a raft trip down the Colorado river next month.
 - (a) Colorado River
 - **b** colorado river
 - c correct as is
- **10.** I read an interesting story in the *Houston Chronicle* the other day.
 - (a) Houston chronicle
 - **b** houston Chronicle
 - c correct as is

SINGULAR AND PLURAL NOUNS

A. Read the sentences below. Circle any singular nouns in each sentence and underline any plural common nouns.

RETEACHING: A singular noun names one person, place, thing, or idea. A plural noun names more than one person, place, thing, or idea. A plural noun is most often formed by adding -s to the singular. Some nouns add -es to form the plural.

- 1. He loved walking in the park, taking pictures.
- 2. He had taken several photographs with his camera when he stopped to rest on a bench.
- **3.** A rabbit scurried through the bushes, and several birds sang in the branches above his head.
- 4. Then, suddenly, two strangers came down the path and headed toward him.
- 5. As they ran past, they dropped some notes near his right foot.
- 6. He picked them up and saw that the paper was in code.
- 7. "I guess this is another case for the members of our agency," he said.
- B. Rewrite each sentence using the plural form of the underlined nouns.
- 1. Ricardo snapped on the <u>light</u> and studied the coded <u>message</u>.
- 2. Vikki gave him the snapshot of the suspect.
- 3. He was carrying his <u>newspaper</u> and his <u>suitcase</u>.

SINGULAR AND PLURAL NOUNS

RETEACHING: A singular noun names one person, place, or thing. A noun that names more than one is plural. A plural noun is often formed by adding -s or -es.

A. Underline the singular noun in each sentence.

- 1. My brothers and parents decided to take a scenic ride.
- 2. They chose a winding route that went over the mountains.
- 3. Of all the things they saw, a deserted mining town was the best.
- 4. They also saw two foxes standing near the pine tree.
- 5. Later, the moon made the hills and valleys glow.
- 6. After it was all over, the boys said, "That was a fantastic trip! Let's go again soon."

B. Underline the plural noun in each sentence.

- 1. Two sixth grade classes are touring our city.
- 2. It's amazing how interesting some of the buildings are.
- **3.** Last week, we visited two old libraries.
- 4. We also saw a temple, a mosque, and two churches.
- **5.** We also discovered a fancy iron fence and beautiful iron benches.
- 6. Are other cities as amazing as our city?



On a separate piece of paper, write a brief description of some sights in your hometown. Make sure to include singular and plural nouns to describe people, places, and things.

SINGULAR AND PLURAL NOUNS

Decide if there is an error in the underlined nouns. Fill in the bubble next to the correct answer.

- 1. Deirdre took a trip to several <u>city</u> on the east coast last summer.
 - (a) cities
 - **b** citys
 - c correct as is
- 2. Rudy saves spare change like pennies.
 - a penny
 - **b** pennys
 - c correct as is
- **3.** Annie bought two biscuit <u>mixs</u> when she went to the store.
 - a mixes
 - **b** mix
 - c correct as is
- **4.** We looked for different kinds of <u>shelles</u> as we walked along the beach.
 - (a) shell
 - **b** shells
 - c correct as is
- **5.** Quite a few <u>classes</u> in our school went on a field trip yesterday.
 - (a) class
 - **b** classess
 - c correct as is

- 6. Brian bought supply for his trip.
 - supplys
 - **b** supplies
 - c correct as is
- 7. Miko saw a lark hopping among the branchs of a willow tree.
 - (a) branches
 - **b** branch
 - c correct as is
- **8.** All the <u>birds</u> scattered when Enrico jogged past a small bush.
 - a birdes
 - **b** bird
 - c correct as is
- 9. She made two wishs before blowing out the candles on her birthday cake.
 - (a) wishes
 - **b** wish
 - c correct as is
- **10.** We have a few <u>holidays</u> this month when school will not be in session.
 - a holiday
 - **b** holidayes
 - c correct as is

Possessive Nouns

A. Underline the possessive noun in each sentence. On the line following each sentence, write S if the possessive noun is singular and P if it is plural.

RETEACHING: A possessive noun shows ownership. To form the possessive of a singular noun, add 's. To form the possessive of a plural noun ending in -s, add an apostrophe. To form the possessive of a plural noun that does not end in -s, add 's.

1.	Amelia's record flight acros	ss the Atlantic occurred in 1932.		
2.	During the Atlantic crossir	ng, ice formed on the plane's wings.		
3.	Mexico's president greeted flight from California to M	Amelia when she completed another fexico City.		
4.	Amelia Earhart was always	s interested in women's roles in aviation.		
5.	Men's career choices in av	iation were more numerous at the time.		
6.	A university's financial sup attempting a flight around	pport helped Amelia realize her dream of the world.		
В.	. Complete each sentence below using the possessive form of the noun in parentheses ().			
1.	The	runway was closed because of the storm. (air	port)	
2.	We could see severalin for a landing. (bird)	nests in the trees as our plan	ne came	
3.	The the flight. (ship)	crew had to make quite a few preparations be	efore	
4.	The two	attempts to land the planes were success	ful. (pilot)	
5.	Thea cart. (man)	luggage was collected by the ground crew an	d placed on	
6.	Theairplane. (student)	coats were stored in an overhead bin on the		

Possessive Nouns

A. Underline the possessive noun in each sentence. On the line following each sentence, write the word that names what the possessive noun owns.

RETEACHING: Possessive nouns show ownership. To form the possessive of a singular noun, add 's (boy's). To form the possessive of a plural noun ending in -s, add an apostrophe (girls'). To form the possessive of a plural noun that does not end in -s, add 's (men's).

1.	Greenwood Elementary School's physical education	
	program has been very successful during the past year.	
2.	The physical education teacher's records show that the students have excelled in many areas.	
3.	Many students were excited about Mrs. Rubowski's plans for physical education at Greenwood.	
4.	The teacher was ensuring that the Greenwood students met their state's physical fitness standards.	
5.	We're supposed to do twenty sit-ups by year's end.	
6.	John Davis's record for push-ups beat the previous record by four.	d
7.	Yesterday, Lisa's speed in a race earned her a blue ribbon	n
8.	The students' overall performance ranked fifth in the stat	e
В.	On the line, write the possessive form of each prop	er noun.
1.	Chicago	
2.	Statue of Liberty	
3.	Yellowstone National Park	
4.	St. Louis	
5.	South Dakota	

6. Mississippi River

Possessive Nouns

- A. Read each sentence. Then fill in the bubble next to the correct possessive form.
- 1. The ten explorer's equipment had been carefully selected and packed.
 - (a) explorers
 - **b** explorers'
 - c correct as is
- **2.** The journeys destination was the North Pole.
 - a journey's
 - **b** journeys'
 - c correct as is
- **3.** Two boats sailed through the region's icy water.
 - a regions'
 - **b** regions
 - c correct as is
- **4.** The two boats's designs enabled them to plow through thick ice floes.
 - a boat's
 - **b** boats'
 - c correct as is
- **5.** The explorers took photos for the Arctic Institutes's study group.
 - Arctic Institutes
 - Arctic Institute's
 - c correct as is

- **6.** A storms winds forced them to stop.
 - a storm's
 - **b** storms's
 - c correct as is
- 7. The leader of the expedition began to worry about the groups food supply.
 - a groups'
 - **b** group's
 - c correct as is
- **8.** The next days' calm weather made everyone more confident.
 - a day's
 - **b** days's
 - c correct as is
- **9.** The womens' cabins were packed with flashlights and radios.
 - a womens's
 - b women's
 - c correct as is
- **10.** Dr. Lewis's journal detailed the progress of the expedition.
 - a Dr. Lewis'
 - Dr. Lewi's
 - c correct as is

ACTION VERBS WITH DIRECT OBJECTS

RETEACHING: An **action verb** is a word that shows action. It is the simple predicate of the sentence. A **direct object** is a noun or pronoun that follows an action verb. It receives the action.

- A. Underline the action verb in each sentence below.
- 1. One morning, Paul Bunyan's daughter Teeny took Slink for a walk.
- 2. Slink pushed a boulder down the path with his tail.
- 3. Teeny saw a large dead tree in the middle of the path.
- 4. Slink grabbed a huge branch off the tree.
- **5.** Teeny observed the giant puma with amusement.
- **6.** Then Teeny lifted the tree with just one hand.
- 7. She used it as a toothpick.
- B. Complete each sentence with an action verb. The first one has been done for you.
- 1. Paul Bunyan _____ discovered _____ the opening to a large cave one day.
- 2. Carrie ______ a huge cavern with her enormous ax.
- 3. Beautiful crystals ______ like thousands of lights.
- 4. Slink _____ his long tail.
- 5. The giant puma ______ syrup on Teeny's head.
- **6.** Paul Bunyan ______ a hole out of the riverbed.
- 7. Ma and Pa ______ Teeny's hair in Niagara Falls.
- 8. The Bunyan family ______ across the country from coast to coast.

ACTION VERBS WITH DIRECT OBJECTS

RETEACHING: An **action verb** is a word that shows action. It is the simple predicate of the sentence. A **direct object** is a noun or pronoun that follows an action verb. It receives the action.

- A. Read each sentence below. Underline the action verb. Then circle the direct object.
- 1. Yvonne carried the groceries to the car.
- 2. Michael photographed many animals yesterday at the zoo.
- 3. I opened my present on the day before my birthday.
- **4.** Lisa saw a turtle beside a rock in the pond.
- 5. I found the book on a shelf in my closet.
- B. Complete each sentence below with a direct object that makes sense.
- 1. I found a ______ by the fountain in the park.
- 2. Jerry bought a ______ the day before he left on his trip.
- 3. Teresa made a ______ in art class yesterday.
- 4. Andy played the ______ at our school talent show.
- **5.** Darlene took her ______ out of her locker before class.
- C. Write two sentences, each with an action verb and a direct object.

 Underline the action verb and circle the direct object in your sentences.
- 1. ______
- 2. _____

ACTION VERBS WITH DIRECT OBJECTS

- A. Fill in the bubble next to the direct object that appears in each sentence.
- 1. My brother collects baseball cards.
 - a baseball cards
 - **b** brother
 - c collects
- **2.** Jan's dog chased the ball down the garden path.
 - a ball
 - **b** garden path
 - © dog
- **3.** I prepared spaghetti for dinner this evening.
 - a dinner
 - **b** spaghetti
 - © I
- 4. Carlos gave his old bicycle to a friend.
 - a bicycle
 - **b** his
 - © friend
- **5.** Should we take Willa to the park this afternoon?
 - a park
 - **b** we
 - © Willa

- B. Read each sentence. Fill in the bubble next to the more vivid action verb.
- 1. The hungry dog quickly _____ its food.
 - a gobbled
 - **b** ate
- 2. The ferocious storm _____ a window in the old hotel.
 - a broke
 - **b** shattered
- 3. Matt _____ cold water after finishing the long, hot race.
 - a drank
 - ъ gulped
- **4.** Donna _____ the map closely, looking for clues.
 - (a) studied
 - **b** read
- **5.** She _____ the ball across the plate with lightning speed.
 - a threw
 - **b** hurled

VERB TENSES

A. Underline each verb. Write whether it is present, past, or future.

RETEACHING: The **tense** of a verb shows the time of the action. The **present tense** shows that the action is happening now. The **past tense** shows that the action happened in the past. The **future tense** shows the action will happen in the future.

- My friend Miles stopped by my house.
 He is a serious computer whiz.
 We chatted with some of our classmates on the Internet.
 We also downloaded the lyrics to our favorite song.
 I study the unusual rhymes in the lyrics.
 Someday I will write great songs like that, too.
 Later in the afternoon, we finished our homework together.
 Tomorrow we will attend a concert.
- B. Write each of the verbs from Part A in the correct column below. Then fill in the chart with the other tenses of that verb. The first one is done for you.

Present Tense	Past Tense	Future Tense
1stop	stopped	will stop
2		
3		
4		
5		
6		
7		
8		

VERB TENSES

The verbs in the following sentences are underlined. Read each sentence.

Then write the tense (past, present, future) of each verb on the line.

RETEACHING: The **tense** of a verb shows the time of the action. The **present tense** shows action that is happening now. The **past tense** shows action that happened in the past. The **future tense** shows action that will happen in the future.

1.	The family <u>arrived</u> in San Francisco.	
2.	The boat stopped there.	
3.	Soon the family will drive across the country.	
4.	They <u>travel</u> for several days.	
5.	The author's father <u>crosses</u> an old bridge.	
6.	The car practically <u>raced</u> across the bridge.	
7.	This action scared both mother and daughter.	
8.	They will remember it forever!	
9.	They will hope for no more similar events.	
10.	The family <u>settled</u> in an overnight cabin.	
11.	Jean and her mother step out of the car.	
12.	They see so many new places.	
13.	They enjoyed their stop in the Ozark Mountains.	
14.	Jean will reach her grandparents' house soon.	
15.	Everyone greets the family there.	



On a separate piece of paper, write a paragraph that describes how you felt about your home in the past, how you feel about it right now, and how you will probably regard it in the future.

VERB TENSES

- A. Fill in the bubble that correctly identifies the tense of the underlined word or words.
- **1.** My brother and I <u>explored</u> our new neighborhood today.
 - a present
 - **b** past
 - © future
- 2. I really <u>like</u> the bicycle path along the main street.
 - a present
 - **b** past
 - © future
- **3.** We <u>asked</u> some kids about basketball courts in the area.
 - a present
 - **b** past
 - © future
- **4.** There <u>is</u> a nearby park with a swimming pool and basketball courts.
 - a present
 - **b** past
 - © future
- 5. We will spend a lot of time there!
 - a present
 - **b** past
 - © future

- B. Fill in the bubble beside the verb that completes each sentence correctly.
- 1. I _____ the bus trip we took a week ago.
 - a enjoy
 - **b** will enjoy
 - c enjoyed
- **2.** My family and I _____ the Baseball Hall of Fame last weekend.
 - a visit
 - **b** visited
 - © will visit
- **3.** Last Saturday, we _____ a lot of new information about baseball.
 - a learn
 - **b** learned
 - c will learn
- 4. In the years ahead, many new players _____ members of the Hall of Fame.
 - (a) becomes
 - **b** become
 - c will become
- **5.** Tomorrow I _____ my friend Pat to tell her about this fantastic trip.
 - (a) will call
 - **b** called
 - c call

LINKING VERBS

- A. Underline the verb in each sentence below.

 Then draw an arrow between the two words that the verb connects. The first one has been done for you.
- **RETEACHING:** A **linking verb** shows a state of being rather than an action. It links, or connects, the subject of a sentence with a word or words in the predicate.

- 1. The dog seemed upset by the storm.
- 2. Marcia's new kitten feels fluffy.
- 3. The cake in the bakery window looks delicious.
- 4. Ray's new CD player sounds terrific.
- 5. Sarah appeared relieved after the test.
- B. Complete each sentence. Use one of the verbs from part A. Use each verb only once. The first one done for you.
- 1. After riding his bike all day, Marty _____ appeared ____ tired.
- 2. That new movie I heard about last week ______ terrific.
- 3. Joanne ______ nervous just before the race.
- 4. Arthur _____ great in his new suit.
- 5. The new spring grass ______ soft under my feet.
- C. Complete each sentence with a linking verb and a word that describes the subject.
- 1. John _____ with his performance on the test.

- 4. Our school band ______
- 5. The squawking parrot ______

LINKING VERBS

am was look taste
are were feel smell
is will sound seem

RETEACHING: A **linking verb** shows a state of being rather than an action. It links the subject of a sentence with a word or words in the predicate.

Read each sentence. Underline each linking verb. Then draw an arrow between the two words that it connects.

Example This adventure <u>was</u> risky.

- 1. I am curious about Ernest Shackleton.
- 2. His life sounds interesting.
- 3. Shackleton's Antarctic adventure was dangerous.
- 4. Still, the men seemed cheerful through it all.
- **5.** The photographs in the selection are fascinating.
- 6. You almost feel the bitter cold.
- 7. Here are some facts I learned.
- 8. Seal meat tastes oily.
- 9. The sea smells salty.
- **10.** Antarctica looks lonely.



Work with a partner to write a description of Antarctica or of one adventure Shackleton and his men experienced. Use linking verbs.

LINKING VERBS

- A. Fill in the bubble next to the linking verb that is in each sentence.
- 1. The soda in the refrigerator is very cold.
 - a is
 - **b** in
 - c very
- **2.** Rose seems confident on the pitcher's mound.
 - (a) confident
 - **b** Rose
 - c seems
- **3.** The air feels warm this beautiful spring morning.
 - a this
 - **b** warm
 - © feels
- **4.** The violent storm appears to be over now.
 - a appears
 - **b** storm
 - c over
- **5.** Stuart was bored and restless during the long movie.
 - a restless
 - **b** was
 - c during

- B. Fill in the bubble next to the linking verb that correctly completes each sentence.
- 1. There _____ a concert in the park tomorrow afternoon.
 - a will be
 - **b** was
 - c has been
- 2. I _____ certain that the mayor will attend our play.
 - a are
 - **b** am
 - © were
- **3.** The thunderstorm _____ very loud last night.
 - (a) will be
 - **b** is
 - c was
- **4.** That exhibit _____ postponed.
 - a has been
 - **b** were
 - © had
- **5.** The batter at the plate _____ eager to score a run.
 - (a) were
 - **b** seems
 - c am

MAIN AND HELPING VERBS

A. In each sentence, underline the main verb twice and the helping verb once.

RETEACHING: A main verb shows the action or state of being in a sentence. A **helping verb** such as am, are, has, have, had, or will works with the main verb to show when the action or state of being occurs.

- 1. I am studying the amazing life of Wilma Rudolph.
- 2. My class will write reports about this sports legend.
- 3. We have read an exciting account of her triumphs.
- **4.** Teresa is painting a picture of the famous runner.
- 5. Matthew and I are working on a poster about Wilma's victories.
- 6. Wilma had overcome serious physical problems.
- 7. Her mother had given her a great deal of support.
- 8. The people in Wilma's hometown were cheering for her.
- 9. People will remember Wilma Rudolph's accomplishments for many years.
- 10. Her story has inspired young athletes around the world.
- B. Use one of the helping verbs in the box to complete each sentence. Then underline the main verb in each sentence twice. One helping verb will be used more than once.

am are is will

- I. I _____ reading a book about Wilma Rudolph's determination.
- 2. Wilma _____ practicing exercises for her leg.
- 3. She and her mother ______ traveling to the nearest hospital.
- **4.** In spite of the difficulties, Wilma ______ fight back.
- 5. I ______ rooting for Wilma to succeed.

MAIN AND HELPING VERBS

Read the sentences below. Underline the main verbs and write the helping verbs on the lines provided.

RETEACHING: A main verb shows the action or state of being in a sentence. A **helping verb** such as am, is, are, has, have, or will works with the main verb to show when the action or state of being occurs.

1.	Wilma had weighed only four pounds at birth.	
2.	Others have expected little from her.	
3.	She is becoming a great athlete.	
4.	Not a single problem has stopped her.	
5.	People are noticing her skill in basketball.	
6.	Wilma will surprise everyone.	
7.	They are urging her to run races.	
8.	The sweat is flying off her face.	
9.	She has lunged across the finish line.	
10.	She is not thinking about her fear or pain.	
11.	She was forgetting all her problems.	
12.	People in the crowd were cheering for her.	
13.	No American woman had captured three gold medals at one Olympics.	
14.	She has changed sports history.	
15.	We will tell others about Wilma Rudolph's accomplishments.	

Imagine that you were at the Olympics on the day that Wilma Rudolph won three gold medals. Write a paragraph describing the reaction of the crowd. What were people doing, thinking, and feeling? Use main and helping verbs in your writing.

MAIN AND HELPING VERBS

Fill in the bubble next to the helping verb that correctly completes each sentence.

- **1.** Lily, Frank, and I _____ joining a neighborhood swimming team.
 - a am
 - **b** is
 - c are
- **2.** I _____ thought about joining the team for a couple of months.
 - a was
 - **b** had
 - © has
- **3.** Frank _____ taken diving lessons at a YMCA indoor pool.
 - a has
 - **b** have
 - © is
- 4. We _____ practiced a great deal.
 - a will
 - b has
 - © have
- **5.** The team's coach _____ analyzing everyone's strengths and weaknesses.
 - (a) is
 - **b** are
 - © have

- 6. The coach _____ post the results on the bulletin board in two weeks.
 - (a) will
 - **b** have
 - © had
- 7. Our team's season _____ not begun.
 - a is
 - (b) have
 - © has
- 8. Our team _____ probably compete with other teams from the area.
 - a have
 - **b** had
 - © will
- 9. We _____ going with my mother to a sports equipment store tomorrow.
 - a was
 - **b** are
 - c is
- **10.** I _____ outgrown the swimsuit I wore last summer.
 - a have
 - **b** was
 - c will

IRREGULAR VERBS

RETEACHING: An **irregular verb** does not form the past tense or past participle by adding -ed. The **past participle** is the form of the verb used with *have*, *has*, or *had*.

A. On the line, write the past tense or the past participle form of the verb in parentheses ().

1.	I	I lost my math book. (think)
2.	My friend had	a fancy seashell. (find)
3.	Ed	his new CD to my house. (bring)
4.	Have you	the new coach? (meet)
5.	She	she would get the team in shape. (say)
6.	My neighbors	me for baby-sitting. (pay)
7.	John	the football. (catch)
8.	The little boy	his balloon tightly. (hold)
9.	I have	about learning a new sport. (think)
10.	The first night, I	the new puppy in my room. (keep)
11.	Denise	a gold locket in the park the other day. (find
12.	We have already	for our tickets. (pay)
13.	My sister has	a cold. (catch)
14.	Maya has	a journal for many years. (keep)
15.	Steve and I	in first grade. (meet)

B. Use each of the following verbs in a sentence.

wrote

write

have written

IRREGULAR VERBS

Read each sentence. On the line, write the past tense or past participle form of the verb in parentheses.

RETEACHING: An **irregular verb** does not form the past tense or the past participle by adding -ed. The **past participle** is the form of the verb used with has, have, or had.

1.	They had	home to America. (come)
2.	They	about their trip across the ocean. (speak)
3.	They	many things to do. (find)
4.	They	and danced on the ship. (sing)
5.	They	pictures, too. (take)
6.	Jean Fritz has	about the journey. (write)
7.	She has	some good moments to retell. (chose)
8.	Some events are	in her memory. (freeze)
9.	Time has not	them from her. (steal)
10.	She	her first sight of America very exciting. (find)
11.	She	a glimpse of the Hawaiian Islands. (catch)
12.	She has never	sight of them in her memory. (lose)
13.	Lines of poetry	from her lips. (spring)
14.	Many people have	this is a good story. (say)
15.	Jean Fritz has	a reputation as a good author. (build



On a separate piece of paper, write about an exciting adventure in your own past. Use at least one past tense form and one past participle form.

IRREGULAR VERBS

Choose the verb form that correctly completes each sentence. Fill in the bubble next to your answer.

- 1. My friend Alex _____ several National Parks.
 - a see
 - **b** has saw
 - c has seen
- 2. He _____ an arrowhead in Montana.
 - a find
 - **b** has find
 - © found
- **3.** In Colorado, he _____ a real dinosaur fossil in his hand.
 - a held
 - **b** hold
 - © has hold
- **4.** He _____ a visit to Abraham Lincoln's birthplace in Kentucky.
 - a pay
 - ъ paid
 - c has pay
- **5.** He was on Assateague Island when wild ponies _____ ashore.
 - (a) swims
 - **b** swam
 - c has swum

- **6.** I _____ him that next time I would go with him.
 - a tells
 - **b** has told
 - © told
- 7. Once I _____ home shells from the ocean.
 - a brings
 - **b** has bring
 - © brought
- 8. I _____ many souvenirs from the trips I have taken.
 - a have kept
 - b has kept
 - © keeps
- 9. Where were you when the bell ____?
 - a ring
 - **b** rang
 - © rings
- 10. Oh no, I ____ my souvenir!
 - a has broke
 - **b** have broken
 - © breaks

PRONOUNS

RETEACHING: A **pronoun** is a word that takes the place of a noun or nouns. Pronouns show number. They indicate one or more than one.

A. Underline the pronoun in each sentence.

Then circle the word or words to which the pronoun refers.

- 1. Savannah and Elana agreed to eat lunch together. They decided to meet at noon.
- 2. "Which train should I take?" David wondered, studying the train schedule.
- **3.** Melanie opened the door. She was surprised when people shouted, "Happy birthday!"
- 4. The barn might look deserted, but it has become a home to many birds.
- 5. Frank has already eaten half of the bread he baked this afternoon.
- B. Read each sentence pair. Underline the pronouns. On the lines, write the pronouns and the nouns they replace. The first one is an example.
- 1. Joe bought a gift last week. He gave it to Margarita yesterday.

He = Joe it = gift

- 2. Many people are in line, waiting to buy this book. They have been waiting to buy it all afternoon.
- **3.** Amy and Duncan paddled the canoe upriver for three hours. "We have been paddling all afternoon," said Amy, "and I am getting tired."
- 4. Did Emma get the eggs? She will need them for dinner.

PRONOUNS

Read the sentences. Write a pronoun on the line that could take the place of the underlined words. **RETEACHING:** A **pronoun** is a word that takes the place of a noun or nouns. Pronouns show number. They indicate one or more than one.

1.	<u>Talent shows</u> can make people nervous.	
1.	Takent shows can make people hervous.	
2.	A talent show gives people a chance to show off.	
3.	My younger brother was in the talent show at my school.	
4.	Lots of people clapped loudly for my brother.	_
5.	My older sister did not want to be in the show.	
6.	I did not blame my older sister.	
7.	I was nervous about being in the talent show, too.	
8.	Pam, Alicia, and I decided to sing a round.	
9.	People clapped politely for Pam, Alicia, and me.	
10.	We thanked the audience members for applauding.	
11.	You can ask Mrs. Renko about how well we did!	
12.	Now my sister is thinking about being in a show.	
13.	I asked <u>my parents</u> if my brother, sister, and I could practice at home.	
14.	Next year, the talent show will be even better!	



Imagine that you are dancing or singing in a talent show and the music suddenly stops or begins to skip. On a separate piece of paper, write two or three sentences telling how you feel and how others react. Underline all the pronouns that you use.

PRONOUNS

- A. Fill in the bubble next to the pronoun that correctly replaces the underlined words in each sentence.
- 1. Lou picked some flowers in the garden and put the flowers in a vase.
 - a it
 - **b** them
 - © her
- **2.** Don't buy those shoes if <u>the shoes</u> don't feel comfortable.
 - a it
 - **b** I
 - c they
- **3.** Sarah said <u>Sarah</u> would help wash the car today.
 - a I
 - **b** we
 - © she
- 4. Mel made a surprise dinner for Laura.
 - a her
 - **b** him
 - © them
- **5.** Will played a great game, and everyone patted Will on the back.
 - (a) them
 - **b** him
 - c us

- B. Fill in the bubble next to the pronoun that correctly completes each sentence.
- 1. Cindy, Jon, and I decided that _____ would all meet after school.
 - a we
 - ъ he
 - © she
- **2.** The ball flew overhead, and then _____ disappeared into the trees.
 - a it
 - **b** they
 - c we
- 3. Leo told all nine of _____ the news.
 - (a) me
 - **b** him
 - © us
- **4.** I thanked my parents for the present they gave _____.
 - a it
 - **b** me
 - © them
- 5. The coach said, "_____ am sure we'll win!"
 - (a) we
 - **७** I
 - © me

SUBJECT AND OBJECT PRONOUNS

- A. Read the sentence pairs below. Underline the pronoun in the second sentence. Then circle the noun it replaces in the first sentence.
- **RETEACHING:** A **subject pronoun** indicates who or what performs the action of a sentence. *I, you, he, she, it, we,* and *they* are subject pronouns. An **object pronoun** indicates who or what receives the action. *Me, you, him, her, it, us,* and *them* are object pronouns.
- 1. The woodcutter saw a neighbor working in the garden. The woodcutter approached him.
- 2. "Those roses are beautiful," said the woodcutter. "They have a wonderful scent."
- 3. "This garden is a joy," said the woodcutter's neighbor. "It gets a lot of sun."
- **4.** "There's an easier way to dig holes," said the woodcutter. "A shovel could dig them in half the time."
- 5. The neighbor just smiled at the woodcutter and said, "Good day to you, sir."
- **6.** The woodcutter shrugged. Then he walked away.
- B. Underline all pronouns in each sentence below. Then, above each one, write S if it is a subject pronoun, or O if it is an object pronoun.
- 1. The woodcutter's wife asked him to go to the woods.
- 2. "I want you to chop some wood," she said.
- 3. "We have guests coming to visit us," said the woodcutter's wife.
- **4.** "They will be here soon. Let's serve them dinner," his wife continued.
- 5. The woodcutter found an ax, and he picked it up.
- 6. "I will be back in a jiffy," the woodcutter told her.
- 7. "I will be here," the wife answered. "Don't make me wait too long."

SUBJECT AND OBJECT PRONOUNS

In each sentence, circle the correct pronoun in parentheses ().

- 1. The woodcutter's wife warns (he, him).
- 2. The woodcutter does not hear (she, her).
- **3.** The woodcutter and (she, her) often ignore each other.
- **4.** (They, Them) do not see eye to eye.
- **5.** The woodcutter just watched (them, they).
- **6.** Amy and (I, me) felt sorry for the woodcutter.
- 7. (Us, We) might have done the same thing.
- 8. (He, Him) did not seem like such an unlikeable character.
- 9. We told Katie and (she, her) about this story.
- 10. (They, Them) had different ideas about the story.
- 11. Matt wanted Katie and (I, me) to agree with him.
- 12. We asked (he, him) to explain his ideas.
- **13.** Then he told Katie and (I, me) his opinion.
- **14.** The opinions were different. We couldn't change (they, them)!
- **15.** (He, him), Katie, and I will have to read it again.



Why don't some people listen to good advice? On a separate piece of paper, write two or three sentences explaining why this might be so. Use as many subject and object pronouns as possible.

RETEACHING: A subject pronoun indicates who or what performs the

action of a sentence. The pronouns I, you, he, she, it, we, and they are subject

pronouns. An **object pronoun** receives the action and may follow an

action verb. The pronouns me, you, him, her, it, us, and them are object pronouns.

SUBJECT AND OBJECT PRONOUNS

- A. Fill in the bubble next to the pronoun that correctly completes each sentence.
- 1. ____will all meet at my house after the game.
 - a We
 - **b** Them
 - © Us
- 2. _____ decided to hold a meeting tomorrow after school.
 - a Us
 - **b** Them
 - © They
- **3.** Lydia and _____ are going to be in the play.
 - a me
 - **b** I
 - © us
- 4. Bruce met _____ at the football game.
 - a we
 - (b) I
 - © me
- **5.** Jeff bought a used bike and painted red.
 - a it
 - ⓑ him
 - c them

- B. Decide if the underlined part of each sentence is correct. Fill in the bubble next to the right answer.
- 1. They tried out for the basketball team.
 - (a) Them
 - **b** Us
 - c correct as is
- **2.** Susan promised to take <u>they</u> to the lake tomorrow.
 - (a) them
 - (b) we
 - c correct as is
- 3. Dad took I and Mark to the beach today.
 - (a) Mark and I
 - ⓑ Mark and me
 - c correct as is
- **4.** Her and me have been friends for a long time.
 - Me and she
 - **b** She and I
 - c correct as is
- 5. Me and him are exactly the same age.
 - (a) He and I
 - ⓑ Him and me
 - c correct as is

Possessive Pronouns

A. Circle the possessive pronoun in each sentence. Then draw an arrow to the noun that it describes.

RETEACHING: A possessive pronoun shows ownership. The possessive pronouns my, your, his, her, its, our, and their come before nouns.

Mine, yours, hers, his, ours, and theirs are used alone. His can be used before a noun or alone.

- 1. My family is moving next summer, so we're cleaning out the house.
- 2. You wouldn't believe what we found in our attic!
- 3. Mom and Dad discovered a stack of old photos from their honeymoon.
- 4. Ella found her first bicycle.
- 5. Adam found his diary from third grade.
- 6. Now he is looking for its key.
- 7. What do you think you would find in your house?
- B. Write the possessive pronoun that goes with each subject pronoun.
- 1. I _____
- **4.** she _____
- **6.** we _____

- **2.** you _____
- 5. it _____
- 7. they _____

- 3. he _____
- C. Choose three pairs of pronouns from the list above. Then write a sentence using each pair.
- 1. ______
- 2. _____
- 3. _____

Possessive Pronouns

- A. Circle the pronoun in parentheses () that correctly completes each sentence.
- 1. They practiced (their / theirs) lines over and over again.
- 2. She uses (her/hers) talent to create beautiful heroines.
- 3. "Is that (my/mine) playbook?" asked Lily.
- 4. "No! It is (my / mine)," replied Sean.
- 5. The play is about a woman's struggle to find (her/hers) missing sister.
- B. Rewrite the sentences, using possessive pronouns in place of the underlined words.
- 1. Which dresses in the closet are Barbara's?
- 2. This is Ken and Tony's collection of dried flowers.
- 3. I am enjoying Paul's book.
- **4.** Elizabeth's disappointment showed clearly.
- 5. Is this Kevin's idea of a joke?



Cut out a newspaper or magazine article. Underline all the possessive pronouns.

RETEACHING: Possessive pronouns show ownership. You can use a

possessive pronoun to replace a possessive noun. The pronouns my, your, his, her, its, our, and their

come before nouns. The pronouns mine, yours, his, hers, ours, and theirs

stand alone.

Possessive Pronouns

- A. Fill in the bubble next to the pronoun that correctly completes each sentence.
- 1. Every night, the older children on block get together.
 - (a) mine
 - **b** my
 - c ours
- 2. If Lila is there, we play basketball at house.
 - a her
 - **b** hers
 - © its
- **3.** When Ray and Maria are home, we play at _____.
 - a its
 - **b** theirs
 - c their
- **4.** Tonight, Al and Rob are bringing soccer ball.
 - a his
 - **b** theirs
 - c their
- **5.** Tomorrow night, I will bring _____.
 - a mine
 - **b** my
 - c our

- B. Decide which pronoun correctly replaces the underlined words. Fill in the bubble next to your answer.
- 1. Mr. and Mrs. Espy's daughter Tracy won a trophy for soccer.
 - (a) Theirs
 - **b** Their
 - © Her
- 2. "This Year's Most Valuable Player" is written on the trophy's base.
 - a my
 - **b** its
 - © her
- 3. <u>Tracy's</u> team will play in the State Championship.
 - a Our
 - **b** Her
 - © Hers
- **4.** Last year, <u>Alan's</u> school won the championship.
 - a him
 - **b** his
 - © its
- **5.** This year, victory will be <u>Tracy's</u>.
 - a her
 - **b** theirs
 - © hers

SUBJECT-VERB AGREEMENT

A. Draw one line under the subject in each sentence. Draw two lines under the verb. Then write S if the subject and verb are singular or P if they are plural.

RETEACHING: The **subject** and **verb** in a sentence must agree in person (first, second, or third) and in number. A singular subject takes a singular verb, and a plural subject takes a plural verb.

1.	A conductor beats time with a	baton		
2.	Many musicians memorize their music.			
3.	The principal violinist leads the other musicians.			
4.	The concert hall buzzes with ve	oices.		
5.	Mariachi bands consist of violi	ns, guitars, trumpets, and singers.		
6.	The singers and lead guitarist of	often practice together.		
7.	Jazz groups perform at the State	e Theater in our city.		
8.	A pianist works hard to prepare for a performance.			
В.	Write the present tense form correctly completes each sen	m of the verb in parentheses () that ntence.		
1.	Mariachi bands	all over the world. (play)		
2.	My cousin	everywhere with the band. (go)		
3.	The trumpet player always	a radio with him. (take	;)	
4.	The guitarist in this band also	music. (write)		
5.	The drummer	the conductor carefully. (watch)		
6.	My favorite singer	two songs on the Top Ten list.	(have)	
7.	My brother and I	to them every morning. (listen)		

SUBJECT-VERB AGREEMENT

A. Write the correct present tense form of the verb in parentheses () to complete each sentence.

RETEACHING: The **subject** and **verb** in a sentence must agree in person (first, second, or third) and in number. A singular subject takes a singular verb. A plural subject takes a plural verb.

1.	Advertisements sometimes people to buy things they don't need. (persuade)
2.	Wendy usually at the library on Saturday. (study)
3.	Please the missing locket. (describe)
4.	When the cat, I will take good care of it. (arrive)
5.	No one ever the clock in our class. (watch)
6.	I write to him often, but he seldom (reply)
7.	Mr. Swanson landscapes on Sunday afternoons. (paint)
8.	He to San Francisco tomorrow. (fly)
9.	The races at Barrow Street. (end)
10.	Mary and Denise always school baseball games. (attend)
В.	Complete each sentence using a present tense action verb.
1.	My friends and I on Saturdays.
2.	Jeff every summer.
3.	Anna always on the weekend.
C.	Write one sentence describing your best friend and another sentence about someplace you like to go together. Use present tense verbs in both sentences.
1.	
2.	

DIALOGUE AND QUOTATIONS

- A. In each sentence, underline the words that the speaker or speakers actually said. Then add quotation marks where they belong.
- 1. Can't we stay up just five more minutes? the children begged.
- 2. Shoo Kate replied, That's another story.
- 3. What's for lunch? Bob asked.
- 4. I am so excited! Betsy cried.

RETEACHING: Quotation marks are used to show the beginning and end of someone's exact words. An **indirect quotation** is a summary of what someone has written or said. Quotation marks are not used in indirect quotes.

- B. The following dialogue is missing commas, question marks, and other necessary punctuation. Write the correct punctuation on each line.
- 1. Poissant said_ "I remember once when Duke Ellington stayed at my house_"
- 2. "Was Duke Ellington famous_" Punkin asked_
- 3. "He sure was_" Miss Ida exclaimed_
- **4.** "I not only met him_" Poissant explained_ "but I was sitting in the parlor when he sat down at the piano and started to play_"
- C. All the punctuation, including quotation marks, is missing from this dialogue. Write the missing punctuation marks on the lines.
- 1. _Duke's playing sure heated up that little room__ exclaimed Poissant_
- 2. __Did any other famous people stay at your house___ asked Freda__
- 3. __No___ said Poissant___but Lena Horne once stayed at Miss Jackson's house___
- 4. Then he added __ However __ that is a story for another day ___

DIALOGUE AND QUOTATIONS

A. Write *direct* next to the direct quotation, which shows the speaker's exact words.

Write *indirect* next to the indirect quotation.

RETEACHING: Quotation marks are used to show the beginning and end of someone's exact words. An indirect quotation is a summary of what someone has written or said. Quotation marks are not used in indirect quotations.

1	a. "I have a dream," Martin Luther King, Jr., stated.
	b. Martin Luther King, Jr., said that he had a dream.
2	a. Aesop said that kindness is never wasted.
	b. "No act of kindness is ever wasted," said Aesop.
В.	Add punctuation to these direct quotations. Be sure to capitalize proper names and words at the beginning of sentences. Use the proofreading mark (≡) for a capital letter.
1.	Franklin Delano Roosevelt stated, the only thing we have to fear is fear itself
2.	You must do the thing you think you cannot do Eleanor Roosevelt advised.
3.	whoever is happy will make others happy Anne Frank wrote
4.	If winter comes, can spring be far behind asked the poet Shelley
5.	Mark Twain joked everyone talks about the weather, but no one does anything about it
C.	. Rewrite each indirect quotation as a direct quotation.
1.	I told my friends that I was glad they came.
2.	John asked me what I thought of the movie.

ADJECTIVES

RETEACHING: An **adjective** is a word that tells more about a person, place, or thing. The adjectives *a*, *an*, and *the* are articles.

- A. Complete the following phrases. For 1–4, write an adjective. For 5–8, write the article *a* or *an* and a noun.
 - 1. a _____ game
- **5.** _____ incredible _____
- **2.** a ______ street
- 6. _____ beautiful _____
- 3. an ______ book
- 7. _____ exciting _____
- **4.** an _____ dog
- 8. _____ colorful _____
- B. In each sentence, underline each adjective and circle the noun that it describes.
 - 1. Alice visited an interesting museum.
 - 2. The museum was filled with fascinating art.
 - 3. The guide provided detailed descriptions.
 - 4. The bronze statue was her favorite.
 - 5. One entire floor was devoted to bright paintings of blue flowers.
 - 6. The top floor contained ten enormous sculptures.
 - 7. The museum is a popular tourist stop.
 - 8. Visitors can buy a delicious lunch in the cafeteria.
 - **9.** Beautiful gifts are sold in the shop.
- **10.** Many visitors spend a full day in the museum.

PREPOSITIONS

A. Complete each sentence with one of the prepositional phrases. Use each phrase only once. Then write whether the phrase tells where or when something took place.

RETEACHING: Prepositions show the relationship between a noun or pronoun and another word or group of words in a sentence such as *in*, *on*, *of*, *for*, or *at*. Groups of words introduced by a preposition are called **prepositional phrases**.

during the summer in the afternoon in the ocean to the neighborhood pool in Nebraska

- B. In each sentence, circle the prepositional phrase and underline the preposition.
 - 1. Gerard is giving a party for Maria.
 - 2. Norma sent invitations to all their friends.
 - 3. The food was made by Josue.
 - **4.** Rebecca decorated the room with streamers.
 - 5. Mela sat next to Danielle.
 - **6.** Kama played a song on her guitar.
 - 7. Terry arrived late with Deborah.
 - 8. Adriane brought a huge chocolate cake from the bakery.
 - 9. The celebration lasted until dinnertime.
- 10. Sarah and Joanna took the train home with Liza.

Adverbs

A. Complete the chart by writing the comparative and superlative form of each adverb. Use *more* or *most*. Then complete each sentence with a comparison, using an adverb from the chart.

RETEACHING: An **adverb** is a word that describes a verb, an adjective, or another adverb. Some adverbs tell when or where something happens.

Adverb	Comparative Adverb	Superlative Adverb
slowly		
gracefully		
fiercely		
swiftly		

- 1. A dolphin swims _____
- 2. A turtle moves _____
- 3. Tyrannosaurus rex roared _____
- B. In each sentence, underline the adverb and circle the verb it describes.
- 1. Anna jumped quickly into the pool.
- 2. Danny sat quietly on the sidelines.
- **3.** The dog gently pushed open the door.
- 4. The animal waited patiently to be fed.
- **5.** Laurie tenderly petted the puppy.
- **6.** The crowd cheered loudly when the team scored a goal.
- 7. Joseph told him later about the party.
- 8. Lucy immediately volunteered to make invitations.
- 9. The cat boldly climbed the tree.

COMMAS AND COLONS

A. Answer the questions, paying careful attention to your use of commas and colons.

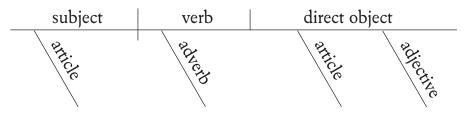
RETEACHING: Commas are used to separate items in a series, to separate parts of dates, to separate parts of names when the last name is written first, and to follow the greeting and closing of letters. Colons are used to separate hours and minutes in expressions of time, to introduce a list, and to follow the greeting of a business letter.

- B. Read each sentence. Add a comma or colon where needed. Write *correct* if the sentence is correct.
 - 1. Luke Sam and Nick are putting on a play.
 - **2.** The play will begin at 800 PM.
 - 3. Yalixa his sister wrote the play.
 - 4. They will perform the play Wednesday and Thursday.
 - 5. Amy can you make the costumes?
 - 6. Like her mom Luisa is a good singer.
 - 7. Our flag is red white and blue.
 - 8. Michael plays baseball and soccer.
 - 9. Nathan will visit on March 28 2004.
- 10. We are always happy when he comes but sad when he leaves.

DIAGRAMMING SENTENCES

RETEACHING: Diagramming a sentence shows how all the words in the sentence work together.

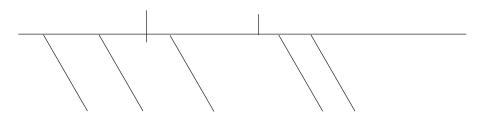
A. Underline the articles and adjectives in each sentence. Circle any adverbs. Then diagram each sentence. The model diagram will help you.



1. The dancer made a graceful movement.



2. The tiny cricket slowly ate the green leaf.



- B. Complete the diagram for the following sentence.
- 1. The playful kitten gleefully chased the red ball.

Answer Key

Page 5

- A. 1. interrogative 4. imperative 2. exclamatory 5. declarative 3. declarative 6. exclamatory
- B. 1. incomplete 3. incomplete 4. complete 2. complete
- 1. I ate the salad with my fork. 2. My mother was proud of my award.

Page 6

- A. 1. Do you like to write poems? interrogative 2. I can't believe my story won! exclamatory
 - 3. He asked me a lot of questions. declarative imperative 4. Write back to me soon.
- B. Answers will vary.

Page 7

0 -	_			
1. b	3. b	5. a	7. b	9. c
2. a	4. c	6. c	8. a	10. a

- Page 8 A. 1. This story | tells about Jamie and Grama
 - Bowman. 2. Grama Bowman | used to tell Jamie stories.
 - 3. Jamie's great-grandmother | loved to see the fox's tracks.
 - 4. Her best friend, Wokwses the Fox, | left the tracks.
 - 5. That clever fox | delighted Grama.
 - 6. Grama's song is a kind of fox song.
- B. 1. The autumn leaves were blowing in the wind.
 - 2. The old Indian people told a story about the leaves.
 - 3. $\underline{\text{The fall }}\underline{\text{season}}$ is the time for leaf dances.
 - 4. The leaves put on their best colors at that time.
 - 5. The cold, autumn wind comes to take them.
 - 6. Grama Bowman, a wise woman, told Jamie this.
 - 7. The old leaves are like old people.
 - 8. Their final dances are very beautiful.
 - 9. The very best dances occur in autumn.
 - 10. Grama Bowman's story explains a natural event.

Page 9

- A. 1. Old, wise Grama Bowman teaches Jamie a song.
 - 2. The first line of the song is "Hey, kwah nu deh."
 - 3. The words of the song repeat.
 - 4. This song, a kind of chant, stays in Jamie's memory forever.
 - 5. Her dream includes this song.
 - 6. A fox with glistening eyes appears in the answer to the song.
 - 7. The fox, a mysterious animal, disappears again.
- B. 1. The events in Jamie's dream tell a great deal.
 - 2. Her conversations in the dream show her relationship to Grama Bowman.
 - 3. Their actions reveal a loving closeness.
 - 4. Jamie, Grama Bowman's great granddaughter, learns from her.
 - 5. Both characters enjoy each other's company.
 - 6. Grama's lessons to her will live on in Jamie's
 - 7. Grama Bowman, a guide and teacher, shares her knowledge.
 - 8. The world of nature is Grama's home.

Page 10

A.	1. a	2. c	3. b	4. c	5. b
В.	1. a	2. c	3. c	4. b	5. a

Page II

- A. 1. Listening to the radio is popular among my classmates. B
 - 2. My friends and I listen to the latest pop music on the radio. A
 - 3. Our class danced in the gym last Friday afternoon. A
 - 4. Some of the teachers at the dance sang some "oldies." A
 - 5. The dance was a huge success among students and teachers. B
 - 6. Some parents stood along the side of the gym. A
 - 7. They seemed amused by the music and dancing. B
- B. Answers will vary.

Page 12

- A. 1. The game against the Kansas City Royals would start soon.
 - 2. The left fielder was running out to the field beside Ken.
 - 3. A tingle of excitement went down Ken junior's back.
 - 4. The new left fielder was none other than his dad.
 - 5. The crowd at the stadium let out a roar.
 - 6. All the fans, in the stadium and out of it, knew this was a great moment.
 - 7. Ken, the left fielder's son, felt so happy!
- B. 1. I read the story of Ken Griffey, Junior and Senior.
 - 2. These two famous players are father and son.
 - 3. They even played on the same team together.
 - 4. Both men were in the Seattle Mariners line-up.
 - 5. This father-son team made history.
 - 6. The president of the United States sent them a telegram after one great game.
 - 7. The Griffeys appeared together on a few television shows.
 - 8. These two great athletes remain famous today.

Page 13

A. 1. b	2. a	3. b	4. c	5. a
B. 1. b	2. a	3. c	4. a	5. c

Page 14

- A. 1. Families (and) friends often help each other during times of hardship.
 - 2. During a war, people sometimes leave their homes (and) lose their belongings.
 - 3. Intelligence, courage, (and) luck can help people survive.
 - 4. Food (and) clean water may become scarce.
 - 5. Many young people join the army (or) work in factories.
- **B.** 1. Annemarie and Ellen played with the dolls.
 - 2. Kirsti cried and complained about the shoes.
 - 3. Annemarie brushed her hair and handed the brush to Ellen.
 - 4. Families hid in the house or fled to the forest.

Page 15

- A. 1. Annemarie and Ellen are good friends.
 - 2. Their homes and families are in Denmark.
 - 3. The girls sometimes talk or giggle with Annemarie's sister.
 - 4. All three children joke, <u>laugh</u>, and <u>play</u> games together.
 - 5. The Rosens (or) the Johansens will be there.
 - 6. Families and friends help each other in time of war.
 - 7. The Johansens hide Ellen and keep her safe.
 - 8. Ellen <u>reads</u> and <u>sings</u> to Kirsti.
 - 9. Denmark, Holland, and other countries struggled during the war.
- 10. People <u>succeed(or) fail</u> in surprising ways.
- B. Answers will vary.

Page 16

0					
1. b	3. c	5. a	7. a	9. Ъ	
2 c	4 b	6 2	8 2	10 c	

Page 17

- A. 1. I want to go to the movies, but my friend Pat does not.
 - 2. It rained last night, and we had to stay home.
 - 3. Ed will drive to Texas, or he will take the train.
 - 4. It snowed this morning, but the sun came out this afternoon.
- **B.** 1. We wanted to ride our bikes home, but mine had a flat tire.
 - 2. The whistle blew, and the train pulled out of the station.
 - 3. I will finish the job today, or Bob will finish it tomorrow

Page 18

- A. 1. Our cousins arrived, and we were very happy to
 - 2. Eileen had cut her hair short, but her twin sister Emily still had long hair.
 - 3. They had always looked exactly alike, and I could not get used to them!
 - 4. Would they play with me, or would they play only with my older sisters?
 - 5. First Eileen gave me a hug, and then Emily did
 - 6. Our parents went into the kitchen to talk, but the rest of us preferred to be outside.
 - 7. We used to have a hiding place, but I was not sure if Eileen and Emily would remember it.
 - 8. At dinner, Mom said the twins could stay with us, or we could go stay with them.

Page 19

1. b	3. a	5. c	7. a	9. a
2. c	4 a	6 h	8 c	10 b

Page 20

- A. 1. Mr. Sherlock Holmes is a famous fictional detective.
 - 2. This character was created by the author Sir Arthur Conan Doyle.
 - 3. Holmes appeared in 56 stories and several novels written by Doyle, including The Sign of Four.
 - 4. He was often assisted by his friend Dr. John Watson.
 - 5. They worked together on mysteries throughout the city of London.
- B. 1. proper, common, proper
 - 2. proper, common
 - 3. common, proper
 - 4. common, common, common
 - 5. proper, proper, common

Page 21

- A. 1. I read the Dallas Morning News) every day.
 - 2. We have two dogs, named (Archie) and Samantha.) pet names
 - 3. In the fall, I will attend Nichols Middle School
 - 4. We are going to read about the (Industrial Revolution) historical era
 - 5. Did you have a good time at our Fourth of July picnic this year? holiday
 - 6. I want to join the National Geographic Society organization
- **B.** Some answers will vary.

Common noun: city, holiday, business Proper noun: Ice Age, Rover, George Washington

1. a	3. b	5. a	7. a	9. a
2. c	4. b	6. c	8. b	10. c

Page 23

- A. 1. (park), pictures
 - 2. photographs, camera), bench
 - 3. (rabbit), bushes, birds, branches, (head)
 - 4. strangers, (path)
 - 5. <u>notes</u>, (foot)
 - 6. paper), code
 - 7. case), members, (agency)
- B. 1. Ricardo snapped on the lights and studied the coded messages.
 - 2. Vikki gave him the snapshots of the suspects.
 - 3. He was carrying his newspapers and his suitcases.

Page 24

A.	I. ride	town	5. moon
	2. route	4. tree	6. trip
B.	1. classes	libraries	5. benches
	2. buildings	4. churches	6. cities

Page 25

1. a	3. a	5. c	7. a	9. a
2. c	4. b	6. b	8. c	10. c

Page 26

A. 1. Amelia's, S 3. Mexico's, S 5. Men's, P 2. plane's, S 4. women's, P 6. university's, S **B.** 1. airport's 3. ship's 5. man's 2. birds' 4. pilots' 6. students'

Page 27

A.	 School's program 	5. <u>year's</u> end
	2. teacher's records	6. <u>Davis's</u> record
	3. Mrs. Rubowski's plans	7. <u>Lisa's</u> speed
	4. state's standards	8. students' performan
R.	1 Chicago's	4. St. Louis's

5. South Dakota's

Page 28

6 -				
1. b	3. c	5. b	7. b	9. b
2. a	4. b	6. a	8. a	10. c

3. Yellowstone National Park's 6. Mississippi River's

Page 20

	ge 23			
A.	1. took	3. saw	observed	7. used
	2. pushed	4. grabbed	6. lifted	

B. Sample answers are given.

2. Statue of Liberty's

- 1. discovered 5. dumped, spilled 2. made, hammered, dug 6. scooped, dug
- 3. sparkled, glittered, shone 7. washed, scrubbed
- 4. flicked, swished, moved 8. walked, traveled

Page 30

	8	
A.	1. carried, (groceries)	4. saw, (turtle)
	2. photographed, (animals)	5. found, book
	3. opened, present)	

- B. Answers will vary.
- C. Answers will vary.

Page 3 I

6				
A. 1. a	2. a	3. b	4. a	5. c
B. 1. a	2. b	3. b	4. a	5. b

Dogo '				
B. 1. a	2. b	3. b	4. a	5. b
A. I. d	∠. a	J. D	т. а	J. C

Page 32

A.	l. <u>stopped</u> , past	study, present
	2. is, present	6. will write, future
		- 4

- 3. chatted, past 7. finished, past
- 4. downloaded, past 8. will attend, future
- B. 2. is, was, will be
 - 3. chat, chatted, will chat
 - 4. download, downloaded, will download
 - 5. study, studied, will study
 - 6. write, wrote, will write
 - 7. finish, finished, will finish
 - 8. attend, attended, will attend

rage 33		
1. past	6. past	11. present
2. past	7. past	12. present
3. future	8. future	13. past
4. present	9. future	14. future
5. present	10. past	15. present

Page 34

A.	1. b	2. a	3. b	4. a	5. c
B.	1. c	2. b	3. b	4. c	5. a

Page 35

- A. 1. dog seemed upset 4. player sounds terrific. 2. kitten feels fluffy 5. Sarah appeared relieved
 - 3. cake in the bakery window looks delicious.
- B. Answers may vary.
 - 3. seemed 1. appeared 5 feels 2. sounds
- **C.** Sample answers given.
 - 1. was, pleased 3. looks, beautiful 5. seems, angry
 - 2. feels, soft 4. sounds, great

Page 36

- 1. I am curious
- 2. life sounds interesting
- 3. adventure was dangerous.
- 4. men <u>seemed</u> cheerful
- 5. photographs in the selection <u>are</u> fascinating
- 6. You almost feel the bitter cold.
- 7. Here are some facts
- 8. meat tastes oilv.
- 9. sea smells salty.
- 10. Antarctica looks lonely.

Page 37

	•				
A.	1. a	2. c	3. c	4. a	5. b
B.	1. a	2. b	3. c	4. a	5. b

Page 38

	80.00	
A.	1. am studying	6. had overcom
	2. will write	7. <u>had</u> <u>given</u>
	3. <u>have</u> <u>read</u>	8. were cheerin
	4. is painting	9. will rememb
	5. are working	10. has inspired
В.	1. am reading	4. will fight
	2. is practicing	5. am rooting
	3. are traveling	

Page 30

i age 37					
1. weighed	had	6. <u>surprise</u>	will	11. forgetting	was
2. expected	have	7. urging	are	12. cheering	wer
3. becoming	is	8. flying	is	13. captured	had
4. stopped	has	9. <u>lunged</u>	has	14. changed	has
5. noticing	are	10. thinking	is	15 tell	will

Page 40

1. c	3. a	5. a	7. c	9. Ъ
2. b	4. c	6. a	8. c	10. a

Page 41

- A. 1. thought 6. paid 11. found 2. found 7. caught 12. paid 3. brought 8. held 13. caught 9. thought 4. met 14. kept 5. said 10. kept 15. met
- B. Answers will vary.

Page 42

1. come	5. took	stolen	13. sprang
2. spoke	written	10. found	14. said
3. found	7. chosen	11. caught	15. built
4. sang	8. frozen	12. lost	

Page 43

1. c	3. a	5. b	7. c	9. ь
2. c	4. b	6. c	8. a	10. b

A. 1. (Savannah and Elana), They 4. (barn), it

Page 44

2. <u>I</u> , (David)	5. (Frank), he
3. (Melanie),	<u>She</u>
2. They, it	They = Many people, it = book

- 3. We, I We = Amy and Duncan, I = Amy
 - 4. She, them She = Emma, them = eggs

Page 45

3. He 6. her 9. us 12. she	
2. It 5. She 8. We 11. her 14	ł. it
1. They 4. him 7. it 10. them 13	. them

A. 1. b	2. c	3. c	4. a	5. b
B. 1. a	2. a	3. c	4. b	5. b

Page 47

A.	1. neighbor him	4. (holes) them
	2. roses They	5. woodcutter you
	3. (garden) It	6. (woodcutter) he

- **B.** 1. <u>him</u> : O 5. <u>he</u> : S, <u>it</u> : O
 - 2. I: S, you: O, she: S 6. I: S, her: O 3. We: S, us: O 7. <u>I</u>: S, <u>me</u>: O
 - 4. They: S, them: O

Page 48

1. him	They	7. We	10. They	13. me
2. her	5. them	8. He	11. me	14. them
3. she	6. I	9. her	12. him	15. He

Page 49

A.	1. a	2. c	3. b	4. c	5. a
В.	1. c	2. a	3. b	4. b	5. a

Page 50

A. 1. My family	5. his diary
2. our attic	6. (its) key

- 3. their honeymoon 7. (your) house
- 4. her) first bicycle
- 3. his 5. its 7. their 1. mv 4. her 2. your 6. our
- C. Answers will vary.

Page 51

- 2. her 5. her **A.** 1. their 3. my 4. mine
- B. 1. Which dresses in the closet are hers?
 - 2. This is their collection of dried flowers.
 - 3. I am enjoying his book.
 - 4. Her disappointment showed clearly.
 - 5. Is this his idea of a joke?

Page 52

	0					
A.	1. b	2. a	3. b	4. c	5. a	
B.	1. b	2. b	3. b	4. b	5. c	

Page 53

١.	1. conductor beats	S
	2. musicians memorize	P
	3. violinist <u>leads</u>	S
	4. concert hall buzzes	S
	5. Mariachi bands consist	P
	6. singers and lead guitarist practice	P
	7. Jazz groups perform	P
	8. pianist works	S

3. takes 5. watches

4. writes 6. has

Page 54

B. 1. play

2. goes

- A. 1. persuade 4. arrives 7. paints 10. attend 2. studies 5. watches 8. flies 3. describe 6. replies 9. end
- B. Answers will vary. C. Answers will vary.

Page 55

- A. 1. "Can't we stay up just five more minutes?"
 - 2. "That's another story."
 - 3. "What's for lunch?"
 - "I am so excited!"
- B. 1. Poissant said, "I remember once when Duke Ellington stayed at my house."
 - 2. "Was Duke Ellington famous?" Punkin asked.
 - 3. "He sure was!" Miss Ida exclaimed.
 - 4. "I not only met him," Poissant explained, "but I was sitting in the parlor when he sat down at the piano and started to play."
- C. 1. "Duke's playing sure heated up that little room!" exclaimed Poissant.
 - 2. "Did any other famous people stay at your house?" asked Freda.
 - 3. "No," said Poissant, "but Lena Horne once stayed at Miss Jackson's house."
 - 4. Then he added, "However, that is a story for another day.'

Page 56

- A. 1. a. direct 2. a. indirect b. indirect b. direct
- B. 1. Franklin Delano Roosevelt stated, "the only thing we have to fear is fear itself."
 - 2. "You must do the thing you think you cannot do," Eleanor Roosevelt advised.
 - 3. "whoever is happy will make others happy," Anne Frank wrote.
 - 4. "If winter comes, can spring be far behind?" asked the poet Shelley.
 - 5. Mark Twain joked, "everyone talks about the weather, but no one does anything about it."
- C. 1. "I'm glad you came," I said.
 - 2. John asked me, "What did you think of the movie?"

Page 57

- A. Sample answers are given.
 - 1. thrilling 4. adorable 7. an, movie
 - 2. crooked 5. an, view 8. a. shirt
 - 3. exciting 6. a, painting
- B. 1. Alice visited an interesting museum.
 - 2. The museum was filled with fascinating art.
 - 3. The guide provided detailed descriptions.
 - 4. The bronze (statue) was her (favorite).
 - 5. One entire floor was devoted to bright paintings) of blue (flowers).
 - 6. The top (floor) contained ten enormous (sculptures).
 - 7. The museum is a popular tourist stop.
 - 8. Visitors can buy a delicious (lunch) in the (cafeteria)
 - 9. Beautiful (gifts) are sold in the (shop).
 - 10. Many (visitors) spend a full (day) in the museum

Page 58

- A. 1. in Nebraska, where
 - 2. during the summer, when
 - 3. to the neighborhood pool, where
 - 4. in the afternoon, when
 - 5. in the ocean, where

- B. 1. Gerard is giving a party (for Maria).
 - 2. Norma sent invitations (to all their friends).
 - 3. The food was made by Josus
 - 4. Rebecca decorated the room (with streamers).
 - 5. Mela sat next (to Danielle)
 - 6. Kama played a song (on her guitar).
 - 7. Terry arrived late with Deborah.
 - 8. Adriane brought a huge chocolate cake (from the bakery)
 - 9. The celebration lasted (until dinnertime).
 - 10. Sarah and Joanna took the train home (with Liza.)

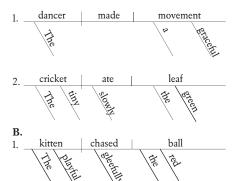
Page 59

- A. more slowly, most slowly more gracefully, most gracefully
 - more fiercely, most fiercely
 - more swiftly, most swiftly Sample answers are given.
 - 1. the most gracefully of all mammals.
 - 2. more slowly than a snake.
 - 3. the most fiercely of all the dinosaurs.
- **B.** 1. Anna (jumped) quickly into the pool.
 - 2. Danny (sat) quietly on the sidelines.
 - 3. The dog gently (pushed) open the door.
 - 4. The animal (waited) patiently to be fed.
 - 5. Laurie tenderly petted the puppy.
 - 6. The crowd cheered loudly when the team scored a goal.
 - 7. Joseph (told) him later about the party.
 - 8. Lucy immediately (volunteered) to make invitations.
 - 9. The cat boldly (climbed) the tree.

Page 60

- A. Answers will vary.
- B. 1. Luke, Sam, and Nick are putting on a play.
 - 2. The play will begin at 8:00 PM.
 - 3. Yalixa, his sister, wrote the play.
 - 4. correct
 - 5. Amy, can you make the costumes?
 - 6. Like her mom, Luisa is a good singer.
 - 7. Our flag is red, white, and blue.
 - 8. correct
 - 9. Nathan will visit on March 28, 2004.
 - 10. We are always happy when he comes, but sad when he leaves.

Page 61



7. listen

8. visit