Practice Makes Perfect

se de

mly ch More Than One Million Books Sold!



SECOND EDITION

Mark Lester



Expand

your basic grammar knowledge Learn

more complex sentence structures

Practice

with skill-building exercises

– more in this new edition

Practice
Makes
Perfect

ubj<mark>e</mark>ge

repitru

nly

y th

dirhac

More Than One Million Books Sold!

Cawanced English Grammar for ESL Learners

SECOND EDITION

Mark Lester

Mc Graw Hill Education **Expand**

your basic grammar knowledge

Learn

more complex sentence structures

Practice

with skill-building exercises

– more in this new edition



Advanced English Grammar for ESL Learners



Advanced English Grammar for ESL Learners

Second Edition

Mark Lester



New York Chicago San Francisco Athens London Madrid Mexico City Milan New Delhi Singapore Sydney Toronto Copyright © 2017 by McGraw-Hill Education. All rights reserved. Printed in the United States of America. Except as permitted under the United States Copyright Act of 1976, no part of this publication may be reproduced or distributed in any form or by any means, or stored in a database or retrieval system, without the prior written permission of the publisher.

123456789 LCR 222120191817

ISBN 978-1-260-01086-2 MHID 1-260-01086-4

e-ISBN 978-1-260-01087-9 e-MHID 1-260-01087-2

Trademarks: McGraw-Hill Education, the McGraw-Hill Education logo, Practice Makes Perfect, and related trade dress are trademarks or registered trademarks of McGraw-Hill Education and/or its affiliates in the United States and other countries and may not be used without written permission. All other trademarks are the property of their respective owners. McGraw-Hill Education is not associated with any product or vendor mentioned in this book.

McGraw-Hill Education products are available at special quantity discounts to use as premiums and sales promotions or for use in corporate training programs. To contact a representative, please visit the Contact Us pages at www.mhprofessional.com.

Contents

Preface

I Nouns, Pronouns, and Noun Modifiers

Diagnostic exercises

1 Noun plurals

The spelling and pronunciations of regular nouns
Irregular plurals of English and Latin origin
Noncount nouns

2 Possessive nouns and personal pronouns

The correct forms of possessive nouns and personal pronouns
The different meanings of possessive nouns and personal pronouns
Possessive formed with *of*

3 Articles and quantifiers

Articles

Quantifiers

4 Adjectives

Forming the comparative and superlative forms of adjectives Deriving adjectives from verb participles

II Verbs and Verb Tenses

Diagnostic exercises

5 Verb forms and tenses

Rule #1: The first verb, and only the first verb, is tensed

Rule #2: All verb constructions except for the simple present and simple past consist of two verb components

Rule #3: If both the perfect and the progressive aspects are used in the same verb sequence, the perfect always comes first

6 Talking about present time

The present and present progressive tenses

The present perfect tense

7 Talking about past time

The past tense

The past perfect tense

8 Talking about future time

Using the present and present progressive tenses for future time

9 Causative verbs

Older causative verbs

More modern causative verbs

10 The passive

How the *be* passive is formed

Reasons for deleting the agent

Get passives

III Clauses and Phrases

Diagnostic exercises

11 The structure of adjective clauses

The internal structure of adjective clauses

Creating and moving relative pronouns

Deleting relative pronouns

Moving objects of prepositions

12 Restrictive and nonrestrictive adjective clauses

The differences in meaning between restrictive and nonrestrictive adjective clauses

The reduction of adjective clauses to participial phrases

13 Gerunds

Identifying gerunds

Determining the expressed and unexpressed subjects of gerunds

14 Infinitives

Identifying infinitives

Determining the expressed and unexpressed subjects of infinitives

15 Noun clauses

Where noun clauses can be used

That clauses

Wh- clauses

Answer key

Preface

Practice Makes Perfect: Advanced English Grammar for ESL Learners is designed to help advanced-level learners gain control over difficult areas of English grammar. This book is not a systematic treatment of all areas of English grammar. Instead, it deals in depth with selected grammar topics that pose special problems for nonnative speakers. These topics fall into two areas: (1) areas of grammar that are the source of persistent error and (2) areas of grammar that are so complex that even advanced nonnative speakers almost always avoid them.

Examples of the first type of persistent error would be using wrong articles, misusing the present and present progressive tenses, confusing present and past participles of verbs used as adjectives, and using the wrong relative pronoun in adjective clauses.


Examples of the second type of constructions that are avoided because of their complexity would be gerunds and infinitives used as nouns, participial phrases, and *wh*- infinitive phrases.

Each topic is explained in detail, often going far beyond what would be found in a more general grammar book. My hope is that by fully understanding the technical grammatical issues involved, you will feel much more confident in using these difficult constructions. Each bit of grammatical analysis is supported by a series of practice exercises that will help you gain practical control over the issues covered in the analysis.

New to this second edition, each of the three parts of the book begins with a set of diagnostic exercises. These exercises cover the main topics in each chapter, with answers to all questions given at the end of the exercises. Use any wrong answers to identify topics that you need to pay special attention to.



Advanced English Grammar for ESL Learners



NOUNS, PRONOUNS, AND NOUN MODIFIERS

Diagnostic exercises 1

These exercises cover the main topics in chapters 1–4; the answers to all questions are given at the end of the exercises. Use any wrong answers to identify topics that you need to pay special attention to.

1

Chapter 1 Noun plurals

Draw a line through the incorrect words or phrases and write the corrected form below the incorrect one. If there is no error, write "OK."

1.	It took me three trys to get the program to run.
2.	You can never have enough informations
3.	The company's gradual accumulations of bad debts led to disaster.
4.	The school is having a fund raiser to buy arts by local artists.
5.	Please write down the ages of all your childrens.
6.	We have to raise more monies.

Chapter 2 Possessive nouns and personal pronouns

Draw a line through the incorrect words or phrases and write the corrected form below the incorrect one. If there is no error, write "OK."

1.	I couldn't find my fathers' new telephone number.
2.	All of the student's were given new ipads.
3.	In general, womens' shoes are more expensive than mens'.
4.	Sarahs' commute is longer than your's.
5.	Its going to be a nice day for their picnic.
6.	The doctor is concerned about its possible side effects.
7.	I always try to put the key back in it's place.
8.	Its' got to be a big problem for them.
9.	This is not my phone. I think I took theirs by mistake.
10.	We cannot meet our deadline with a two months delay.

Chapter 3 Articles and quantifiers

Draw a line through the incorrect words or phrases and write the corrected form below the incorrect one. If there is no error, write "OK."

We should have some answer by the end of the day.
I don't think there is some easy way to say this.
Fortunately, there was not some problem installing the new software
The athletic records are made to be broken.
The Asian food often contains a lot of salt.
I'm afraid I have some problem with the assignment.
There was few love lost between them.

4

Chapter 4 Adjectives

Draw a line through the incorrect words or phrases and write the corrected form below the incorrect one. If there is no error, write "OK."

1. We are more busy during the school year.

2.	The police warned of an escaping criminal.
3.	The contract was in the most tiny print I have ever seen.
4.	His story was really touched.
5.	A watching pot never boils.
6.	Breakfast is including in the price of the room.
7.	We got caught in a driving rain storm.

Diagnostic answer key 1

Chapter 1 Noun Plurals

- **1.** It took me three trys tries to get the program to run. *See* Plural of regular nouns, page 11.
- **2.** You can never have enough informations information. *See* Noncount nouns, page 18.
- **3.** The company's gradual accumulations accumulation of bad debts debt led to disaster.
 - See Noncount nouns, page 18.
- **4.** The school is having a fund raiser to buy arts art by local artists.

- See Noncount Nouns, page 18.
- **5.** Please write down the ages of all your childrens children. *See* Irregular plural of English origin, page 14.
- **6.** We have to raise more monies money. *See* Noncount nouns, page 18.

Chapter 2 Possessive nouns and personal pronouns

- **1.** I couldn't find my fathers' father's new telephone number. *See* Possessives of nouns, page 21.
- **2.** All of the student's students were given new ipads. *See* Possessives of nouns, page 21.
- **3.** In general, women's shoes are more expensive than men's men's.
 - *See* Possessives of nouns, page 21.
- **4.** Sarahs' Sarah's commute is longer than your's yours. *See* Possessives of nouns and personal pronouns, page 23.
- **5.** It's going to be a nice day for their picnic. *See* Distinguishing between *its* and *it's*, page 25.
- **6.** The doctor is concerned about its possible side effects. *OK See* Distinguishing between *its* and *it's*, page 25.
- **7.** I always try to put the key back in it's its place. *See* Distinguishing between *its* and *it*'s, page 25.
- **8.** Its' It's got to be a big problem for them. *See* Distinguishing between *its* and *it's*, page 25.
- **9.** This is not my phone. I think I took theirs by mistake. OK *See* Possessive pronouns, page 27.
- **10.** We cannot meet our deadline with a two months month's delay. *See* Measurement, page 31.

Chapter 3 Articles and quantifiers

- **1.** We should have some an answer by the end of the day. *See* Using indefinite articles, page 37.
- **2.** I don't think there is some an easy way to say this. *See* Using indefinite articles, page 37.
- **3.** Fortunately, there was not some any problem installing the new software.


See Using indefinite articles, page 37.

- **4.** The athletic records are made to be broken. *See* Making categorical statements without any articles, page 43.
- **5.** The Asian food often contains a lot of salt. *See* Making categorical statements without any articles, page 43.
- **6.** I'm afraid I have some a problem with the assignment. *See* Using indefinite articles, page 37.
- **7.** There was few little love lost between them. *See* Using *few* and *little*, page 48.

Chapter 4 Adjectives

- **1.** We are more busy busier during the school year. *See* Comparative and superlative forms of adjectives, page 53.
- **2.** The police warned of an escaping escaped criminal. *See* Deriving adjectives from verb participles, page 57.
- **3.** The contract was in the most tiny tiniest print I have ever seen. *See* Comparative and superlative forms of adjectives, page 53.
- **4.** His story was really touched touching. *See* Deriving adjectives from verb participles, page 57.
- **5.** A watching watched pot never boils.

- *See* Deriving adjectives from verb participles, page 57.
- **6.** Breakfast is including included in the price of the room. *See* Deriving adjectives from verb participles, page 57.
- **7.** We got caught in a driving rain storm. OK *See* Deriving adjectives from verb participles, page 57.



Noun plurals

This chapter deals with three topics: (1) the spelling and pronunciation of the regular plural, (2) irregular plurals of English and Latin origin, and (3) noncount nouns, an important group of nouns that are always singular in form but not in meaning.

The spelling and pronunciations of regular nouns Spelling

Most regular nouns form their plural spelling by adding -s to the singular form. For example:

SINGULAR	PLURAL	
boat	boats	
plane	planes	
ski	skis	

If the regular plural is pronounced as a separate syllable rhyming with *fizz*, the regular plural is spelled *-es*. For example:

SINGULAR	PLURAL
batch	batches

boxes
buses
wishes

There is a special spelling rule for the plural of words that end in a consonant + y: change the y to i and add -es. For example:

SINGULAR	PLURAL	
baby family lady story	babies families ladies stories	

However, if the *y* follows a vowel, the *y* is part of the spelling of the vowel and cannot be changed. For example:

SINGULAR	PLURAL
day	days
key	keys
toy	toys

EXERCISE



Write the correct form of the plural in the second column. The first question is done as an example.

flash	flashes
SINGI II AR	PITIRΔI

1. delay _____

2. tool	 -	
3. stone	 -	
4. fly	 -	
5. neck	 -	
6. switch	 -	
7. library	 -	
8. path	 -	
9. guess	 -	
10. valley	 -	

Pronunciation

The regular plural has three different pronunciations: /s/, /z/, and /9z/ (rhymes with *fizz*). Which one we use is totally governed by the sound that immediately precedes it according to the following three rules:

- **1.** If the singular noun ends in a voiceless consonant sound (except a voiceless sibilant sound like the *s* in *bus* or *sh* in *wish*), then the plural is formed with the voiceless sibilant /s/. The voiceless consonants are spelled *p* (*stop*); *t* (*hat*); *c* (*comic*); *ck* (*clock*); *k* (*lake*); *f* (*cliff*); *gh* (if pronounced as an /f/ sound as in *cough*); and *th* (if voiceless like *path*).
- **2.** If the singular noun ends in a vowel sound or a voiced consonant sound (except a voiced sibilant sound like in *fuzz*), then the plural is formed with the voiced sibilant /z/. The voiced consonants are spelled *b* (*tube*); *d* (*road*); *g* (*fog*), *dge* (*hedge*); *ve* (*wave*), *l* (*bell*); *m* (*home*); *n* (*tune*); and *ng* (*ring*).
- **3.** If the singular noun ends in a consonant with a sibilant sound, either voiceless or voiced, then the plural is pronounced as a separate

unstressed syllable /əz/ rhyming with *buzz*. The most common sibilant consonants are spelled *ce* (*face*); *s* (*bus*); *sh* (*dish*); *tch* (*watch*); *ge* (*page*); *z* (*blaze*); *se* (*nose*).

EXERCISE



Write the correct form of the plural in the correct column. (Hint: Say the words out loud. If you whisper or say them to yourself, voiced sounds will be automatically devoiced so they will sound the same as voiceless sounds.) The first question is done as an example.

SINGULAR FORM	/s/	/z/	/əz/
face			faces
1. clock			
2. hedge			
3. colleague			
4. phone			
5. allowance			
6. song			
7. river			
8. moth			
9. tree			
10. mist			
11. garage			
12. box			

13. love	 	
14. trick	 	
15. zoo	 	

Irregular plurals of English and Latin origin

English origin

Not surprisingly, most irregular plurals are of English origin. Three different types of plurals retain archaic patterns of forming plurals that were common in older forms of English. Seven nouns form their plurals by a vowel change alone:

SINGULAR PLURA	L
foot feet (s	ee note)
goose geese	
louse lice	
man men	
mouse mice	
tooth teeth	
woman wome	n

Note: In addition to the usual plural form *feet*, the noun *foot* has a second plural form *foot*. We use this plural to refer to length or measurements. For example:

We need a ten-foot ladder.

Harry is now six **foot** four inches tall.

A small number of nouns that refer to fish and animals retain an old zero-form plural that makes plural nouns look just like singular nouns. For example:

SINGULAR	PLURAL

one cod	two cod
one fish	two fish
one sheep	two sheep
one shrimp	two shrimp

Since the singular and plural forms of these nouns are identical, the actual number of the noun can only be determined by subject-verb agreement or by the use of articles. For example:

Three nouns retain the plural ending *-en* that in Old English was standard for regular nouns:

SINGULAR	PLURAL
OX	oxen
child	children
brother	brethren (see note)

Note: *Brethren* is used only for members of a religious order or congregation of men. The more commonly used plural is *brothers*.

Finally there is a fourth group of irregular plurals that reflects a phonological rule in Old English. In Old English, the letter f had two completely predictable pronunciations: f at the beginning and ends of words, and f in the middle of words. We can still see today this alternation between f and f in the singular and plural of most native English words that end in f: the f changes to f (reflecting the pronunciation) when we add the f in the middle of the word. For example:

SINGULAR	PLURAL
half	halves
life	lives
thief	thieves

EXERCISE



Write the correct form of the plural in the second column. The first question is done as an example.

deer	<u>deer</u>
SINGULAR	PLURAL
1. tooth	
2. loaf	
3. goose	
4. shelf	
5. ox	
6. trout	
7. knife	
8. mouse	
9. wolf	
10. cliff	

Latin plurals

Beginning in the Renaissance, English adopted thousands of words directly from classical Latin. Often the original Latin forms of the plural were also borrowed. While the irregularity of Latin grammar is astonishing, there are two patterns of forming the plural of Latin nouns that are common enough to be well worth knowing:

• **Plurals of Latin nouns ending in -***us***.** The plurals of these nouns typically end in -*i*. For example:

SINGULAR	PLURAL
alumnus	alumni
focus	foci
locus	loci

• **Plurals of Latin nouns that end in -***um***.** The plurals of these nouns typically end in -*a*. For example:

SINGULAR	PLURAL
addendum	addenda
curriculum	curricula
datum	data (see note)

Note: The Latin plural *data* is used in formal academic and scientific writing. For example:

The **data** are very clear.

However, in conversation and informal writing, we often use *data* as a kind of collective singular. For example:

The **data** is very clear.

EXERCISE



Write the correct form of the plural in the second column. The first question is done as an example.

stratum	stra	ta
SINGULAR	PLURAL	-
1. stimulus		
2. memorandum		
3. syllabus		
4. spectrum		
5. consortium		

Noncount nouns

Noncount nouns are names for categories of things. For example, the noncount noun *housing* is a collective term that refers to an entire category of places where people temporarily or permanently reside, such as *room*, *house*, *apartment*, *flat*, *dormitory*, *condo*, *tent*, and so on. The distinctive grammatical feature of noncount nouns is that they cannot be counted with number words or used in the plural, as opposed to **count** nouns, which can be used with number words and be used in the plural. For example:

Noncount X one housing, X two
Count housings.
one room, two rooms
one house, two houses
one apartment, two
apartments

one flat, two flats
one dormitory, two
dormitories
one condo, two condos
one tent, two tents

Note: the symbol X is used throughout the book to indicate that the following word, phrase, or sentence is ungrammatical.

An especially important feature of noncount nouns is that they cannot be used with the indefinite article *a*/*an* because *a*/*an* are historically forms of the number *one*. So, for example we can say *a room*, *a house*, *an apartment*, and so forth, but we cannot say X *a housing*.

English has a large number of noncount nouns. Most noncount nouns fall into one of the ten semantic categories listed below:

CATEGORY	EXAMPLES
Abstractions	beauty, faith, luck
Academic fields	chemistry, economics,
	physics (see note)

Note: Despite the final -s, economics and physics are singular.

Food	butter, meat, salt
Gerunds (-ing verb forms	running, smiling, winning
used as nouns)	
Languages	Arabic, English, Spanish
Liquids and gases	air, blood, gasoline
Materials	cement, paper, wood
Natural phenomena	electricity, matter, space
Sports and games	baseball, chess, soccer
Weather words	fog, rain, wind

EXERCISE



The following words are all noncount nouns. Put each noun into the category that is most appropriate for it. The first word is done as an example.

beer, charity, cheese, Chinese, coffee, football, geology, glass, gold, gravity, hope, knowledge, laughing, literature, oxygen, pepper, poker, rice, Russian, sleeping, snow, sunshine, talking, time, wool

C	at	е	g	o	ry	•

Abstractions:	
Academic fields:	<u>-</u>
Food:	
Gerunds:	
Languages:	
Liquids and gases: <u>beer</u>	
Materials:	
Natural phenomena:	
Sports and games:	
Weather words:	



Possessive nouns and personal pronouns

This chapter deals with three topics: (1) the correct forms of possessive nouns and personal pronouns, (2) the different meanings of possessive nouns and personal pronouns, and (3) possessives formed with *of*.

The correct forms of possessive nouns and personal pronouns

Possessive nouns and pronouns have the same functions but are formed in very different ways.

The possessive form of nouns

Up until the sixteenth century the plural -s and the possessive -s were spelled exactly the same way: -s. Beginning in the sixteenth century, people began distinguishing the two different grammatical endings by marking the possessive -s with an apostrophe. For example:

Plural -s boys girls friends schools

Possessive -s: boy's girl's friend's school's

Note: The origin of this use of the apostrophe is odd. In the late middle ages, people (mistakenly) thought that the possessive -s was a contraction of *his*. For example, *John's book* was thought to be a contraction of *John*, *his book*. Thus the apostrophe was introduced to indicate the missing letters of *his* in the same way that the apostrophe in *doesn't* indicates the missing *o* in the contraction of *not*. Despite the nonsensical rationale for this use of the apostrophe, the idea of using the apostrophe to distinguish between the two *meanings* had become firmly established by Shakespeare's time. The use of the apostrophe *after* the -s to signal the possessive use of the plural noun did not become universally accepted until the nineteenth century.

We now have this apparent three-way distinction among the three *forms*: plural -s, singular possessive -'s, and plural possessive -s':

Plural	boys	girls	friends	schools
Singular possessive	boy's	girl's	friend's	school's
Plural possessive	boys'	girls'	friends'	schools'

While it is correct to call -s' the plural possessive, it is a mistake is to think of the -'s as the singular possessive. The problem with this definition arises with the possessive forms of irregular nouns that become plural without adding a plural -s, for example:

NOUN POSSESSIVE NOUN POS	SSESSIVE
woman woman's women wo datum datum's data da t	en's men's ta's eep's

As you can see, -'s is used with these plural possessive nouns, not -s'. This is not some kind of strange exception to the general rule about plurals and possessives. It actually makes perfect sense: if we used -s' with these irregular nouns, it would mean (incorrectly, of course) that this -s is what

makes these nouns plural. Actually, the -*s* has nothing to do with these nouns being plural; the only function of this -*s* is to show possession.

A much better way to think of the plural and possessive -s' is the following:

		BOTH PLURAL AND
PLURAL ONLY	POSSESSIVE ONLY	POSSESSIVE
-S	-'s	-s'

Usually -'s is attached to singular nouns. However, in the case of irregular nouns, -'s is attached to the plural form to show that the plural form is possessive. In other words, -'s means that whatever kind of noun the -'s is attached to (singular regular noun or plural irregular noun), that noun is now marked as being possessive. The -s' is really the special case in which the -s is playing two different and unrelated roles at the same time: (1) making the noun plural and (2) making the noun possessive. This analysis will ensure that you will always use the right form for both regular and irregular nouns.





Fill in the correct forms of the plural and possessives. An example is provided.

	SINGULAR	PLURAL		
NOUN	POSSESSIVE	NOUN	POSSESSIVE	
teacher	teacher's	teachers	teachers'	
 mouse thief child goose ox 				

6. deer	 	
7. foot	 	
8. tooth	 	
9. fish	 	
10. wolf	 	

The possessive form of personal pronouns

Like other personal pronouns, the possessive pronoun has two numbers (singular and plural) and three persons: first person (speaker); second person (person spoken to); and third person (person or thing spoken about). Possessive personal pronouns differ from possessive nouns in that there are two distinct forms for each possessive pronoun. One form functions as an adjective; that is, the pronoun modifies a following noun. The other form functions as a true pronoun; that is, the pronoun stands by itself in place of a noun. Here is an example using the first person singular pronoun:

Adjective function That is **my** coat.

Pronoun function That coat is **mine**.

The two forms are not interchangeable:

X This is **mine** coat.

X That coat is **my**.

There is no standard terminology for the two different pronoun functions. In this book we will refer to possessive pronouns that function as adjectives as **adjectival possessive pronouns**. We will refer to possessive pronouns that function as true pronouns as **pronominal possessive pronouns**. Here is a complete list of both types of possessive pronouns:

VOCABULARY

Possessive pronouns

ADJECTIVAL FORM PRONOMINAL FORM

Singular		
First person	my	mine
Second person	your	yours
Third person	his	his
	her	hers
	its	its
Plural		
First person	our	ours
Second person	your	yours
Third person	their	theirs

There are several common mistakes with apostrophes when we use the possessive pronominal forms that end in -s (yours, hers, its, ours, yours, and theirs). We so strongly associate apostrophes with possessive noun forms that end in -s that it is easy to mistakenly extend the apostrophe to possessive pronouns that also end in -s. For example:

I found John's books. X Did you find **your's**?
Our friends' reservation is for Tuesday. X When is **their's** for?

Distinguishing between its and it's

One of the most common errors in written English is confusing the third person singular pronoun *its* with *it's*, the contracted form of *it is*. The major causes of the confusion is that the apostrophe in *it's* is associated with the meaning of possession so that as a result we incorrectly use *it's* as the possessive. For example:

X My car lost **it's** windshield wiper.

X The dog already got **it's** treat.

The simplest and most reliable way to distinguish the contracted form of *it is* from the uncontracted possessive pronoun *its* is to see if you can expand *its* or *it's* to *it is*. If the expanded two-word expression makes sense, then you know that you should use the contracted form *it's*. If the expanded two-word expression makes no sense at all, then you know that you are dealing with the possessive pronoun and that you should NOT use the apostrophe.

Here is this test applied to the two example sentences above:

X My car lost **it's** windshield wiper.

Expanded

X My car lost **it is** windshield wiper.

The expanded form *it is windshield wiper* makes no sense, so we know that *it's* is actually a possessive pronoun that should be spelled without the apostrophe:

My car lost **its** windshield wiper.

Here is the same technique applied to the second example:

X The dog already got **it's** treat.

Expanded

X The dog already got **it is** treat.

The expanded form *it is treat* makes no sense, so again we know that *it's* is really an uncontracted possessive pronoun:

The dog already got **its** treat.

EXERCISE

Expand the its and it's in the following sentences and then write the corrected form under the expanded form. If the original is already correct, write "OK" under the expanded form. The first two questions are done as examples.

Our team lost it's best player.
Expanded <u>it is</u>
Correction <u>its</u>
It's a beautiful day for an outing.
Expanded <u>It is</u>
Correction OK
1. The train just came in. Its on Track 7. Expanded
2. The kitchen needs its windows cleaned. Expanded
3. The store is cutting back on it's hours. Expanded Correction
4. I think its a big mistake to do it. Expanded
5. The drug will lose it's effectiveness with extensive use. Expanded

Correction
6. Its a good investment.
Expanded
Correction
7. The government expressed its opposition to the treaty.
Expanded
Correction
8. The city had totally redesigned it's website.
Expanded
Correction
9. The balloon was slowly losing its air.
Expanded
Correction
10. Its not easy to cash a check from a foreign bank.
Expanded
Correction

The different meanings of possessive nouns and personal pronouns

There are a number of different meanings in the way possessive nouns and personal pronouns are used. Listed below are the five most common.

1. Possession. The single most common use of possessive nouns and pronouns—to show ownership or possession. For example:

The family's car / **their** car

2. Association. People or things associated with the possessive noun or pronoun. For example:

Ralph's neighborhood / **his** neighborhood **Susan's** doctor / **her** doctor

Note: Ralph does not own his neighborhood nor does Susan own her doctor.

3. Attribute. A characteristic, part, or feature of the possessive noun or pronoun. For example:

Emily's red hair / **her** red hair **Jack's** quick temper / **his** quick temper

4. Action. Some mental or physical action performed by the noun or pronoun. For example:

The editor's decision / **her** decision **The company's** determination to succeed / **its** determination to succeed

5. Measurement. An expression of value or time. For example:

The dollar's declining worth / **its** declining worth **An hour's** delay / **its** delay

EXERCISE



In the blank space after each sentence, write the meaning of the underlined phrase. Use one of the following five categories: (1) possession, (2) association, (3) attribute, (4) action, (5) measurement. The first question is done as an example.

Alice's determination grew even stronger. (3) <u>attribute</u>

1. The lawyer asked for a week's postponement of the trial.

2.	<u>Joan's friends</u> discouraged her from seeing him again.
3.	
4.	This morning, I took <u>Sally's lunch</u> by mistake.
5.	The court's refusal to hear the case came as a shock.
6.	Jason's cheerful nature made everyone like him.
7.	We sent out invitations to the couples' friends and relatives.
8.	They decided to take <u>a week's vacation</u> in Colorado.
9.	The judge's decisions are final
10.	Everyone's investments had declined about 40 percent.

Possessive formed with of

In addition to the kinds of possessives we have examined so far (which we will now call **s possessives**), English can also show possession by the use of the preposition *of*. We will call possessives formed this way **of possessives**. Here are some examples where both types of possessives can be used:

S POSSESSIVE	OF POSSESSIVE
today's newspaper headlines	the newspaper headlines of today
the city's population	the population of the city
Shakespeare's plays	the plays of Shakespeare

The court's decision	the decision of the court

While the *s* and *of* possessives mean the same thing and are usually interchangeable, there are a number of cases in which they are not interchangeable. To a large extent, the meaning of the possessive determines whether the two forms of the possessive are interchangeable or not. Let us look at the five different meanings of the possessive we discussed above and see how compatible they are with the *of* possessive:

Possession

Here are some examples of possession with both types of possessives.

S POSSESSIVE	<i>OF</i> POSSESSIVE
the family's car	X the car of the family
the dog's bone	X the bone of the dog
the company's trucks	X the trucks of the company

Clearly, the *s* possessive is strongly preferred in the meaning of possession.

Associations

Here are some examples of associations with both types of possessives.

S POSSESSIVE	OF POSSESSIVE
Ralph's neighborhood Susan's doctor	X the neighborhood of Ralph X the doctor of Susan
the building's neighborhood	The neighborhood of the building

With this group, there is distinction between animate and inanimate possessive nouns. When the possessive noun is inanimate, both *s* and *of* possessives are used.

Attributes

Here are some examples of attributes with both types of possessives.

S POSSESSIVE	<i>OF</i> POSSESSIVE
Emily's red hair	X the red hair of Emily
Jack's quick temper	X the quick temper of Jack
the building's entryway	the entryway of the building

With this group also, there is distinction between animate and inanimate possessive nouns. When the possessive noun is inanimate, both *s* and *of* possessives are permitted.

Action

Here are some examples of action with both types of possessives.

S POSSESSIVE	OF POSSESSIVE
the editor's decision	the decision of the editor
the company's determination	the determination of the
	company
the government's reaction	the reaction of the
	government

This group permits both *s* and *of* possessives equally.

Measurement

Here are some examples of measurement with both types of possessives.

S POSSESSIVE	OF POSSESSIVE
the dollar's declining worth	the declining worth of the dollar
an hour's delay	the delay of an hour
the stock's value	the value of the stock
a second's hesitation	the hesitation of a second

This group also permits both *s* and *of* possessive equally.

EXERCISE



Below are s possessive phrases. In the space provided, write the of possessive form if it is grammatical. If it is not, write "ungrammatical." The first two questions are done as examples.

the game's rules my parents' bank	the rules of the ga ungrammatical	<u>me</u> _	
 two years' duration William's backyard the lawyer's recommendation 			_
4. the yen's status5. the airport's runway			
6. Mary's knee7. Roberta's boss			
8. my aunt's best dishes9. the tissue's firmness			
10. Mr. Brown's proposal			



Articles and quantifiers

This chapter focuses on two types of noun modifiers that are very troublesome for nonnative speakers: (1) articles and (2) quantifiers.

Articles and quantifiers are types of **determiners**, a collective term for all noun modifiers that precede adjectives. There are four types of determiners: **articles**, **possessives**, **demonstratives**, and **quantifiers**:

Article the book
Possessive my book
Demonstrative this book
Quantifier many books

This chapter focuses on the two types of determiners that are most likely to cause you problems: (1) **articles** and (2) **quantifiers.** Here is an example of each type:

Article I got **a** good seat for the flight.

article adj noun

Quantifier We don't have **many** good options left.

quantifier adj noun

Articles and quantifiers are different from adjectives and other determiners in that the choice of article and quantifier is determined in part by whether the noun being modified is **count** or **noncount**. (Neither possessives nor demonstratives are affected by this distinction.)

Most common nouns are count nouns, that is, they can be used with number words like *one*, *two*, *three*, and the nouns can be used in either the singular or the plural. For example the nouns *book* and *woman* are count nouns:

one book, two books, three books one woman, two women, three women

Note that even nouns like *deer* and *fish* that have no distinct plural forms are still count nouns:

one deer, two deer, three deer one fish, two fish, three fish

We can also see that irregular nouns like *deer* and *fish* have both singular and plural uses by whether the singular or plural verb form is used. For example, using the noun *deer* as a subject, we can see the verb *be* changes form, from singular to plural, in agreement with the number of the subject:

Singular The deer **is** in the garden again.

Plural The deer **are** in the garden again.

English has a large number of noncount nouns. These nouns cannot be used with number words. Here are some examples with the noncount nouns *luck*, *air*, and *butter*:

X one luck, two lucks, three lucks

X one air, two airs, three airs

X one butter, two butters, three butters

Noncount nouns are always used in agreement with singular verb forms, for example:

Luck **has** not been good to me lately.

Warm air **carries** more moisture than dry air.

Butter **is** probably better for you than margarine.

The fact that these nouns agree with singular verbs does not mean that the nouns are singular in meaning. They are neither singular nor plural in meaning; they stand outside the concept of number altogether.

Chapter 1, "Noun plurals," contains a detailed discussion of noncount nouns. Repeated below for your convenience is the key chart that lists the most common types of noncount nouns.

Most noncount nouns fall into one of the ten semantic categories listed below:

CATEGORY	EXAMPLES
Abstractions	beauty, faith, luck
Academic fields	chemistry, economics,
	physics (See note)

Note: Despite the final -s, economics and physics are singular.

Food	butter, meat, salt
Gerunds (-ing verb forms	running, smiling, winning
used as nouns)	
Languages	Arabic, English, Spanish
Liquids and gases	air, blood, gasoline
Materials	cement, paper, wood
Natural phenomena	electricity, matter, space
Sports and games	baseball, chess, soccer
Weather words	fog, rain, wind

Articles

There are two types of articles: **definite** and **indefinite**.

Using the definite article

The definite article is *the*. The definite article can be used with all types of common nouns: singular, plural, and noncount. For example:

Singular nouns The **book** is on the desk.

The **woman** was obviously

new to the area.

Plural nouns The **books** are on the desk.

The **women** were obviously

new to the area.

Noncount nouns He has all the **luck**.

The **air** was getting hotter by

the minute.

The **butter** is always kept in

the refrigerator.

The definite article is easy to use since it does not change form. The hard part is knowing WHEN to use it.

Use the definite article only if BOTH of the following conditions are met:

- You have a specific person, place, thing, or idea in mind, and
- You can reasonably assume that the reader or listener will know which specific person, place, thing, or idea you mean.

The second of these two conditions is usually met in one of the following four ways:

1. Previous mention. Use the definite article with a noun if you have already introduced the noun to the reader or listener. For example:

I just heard about Tom's accident. Do you know when **the** accident happened?

We use the definite article with the noun *accident* in the second sentence because the noun had already been introduced in the first sentence.

2. Defined by modifiers. Use the definite article with a noun if that noun is followed by modifiers that serve to uniquely define the noun. For example:

The printer that I bought on sale last week turned out to be defective.

Even if the printer has not been mentioned previously, the adjective clause *that I bought on sale last week* tells the reader or listener which printer is being talked about.

3. Uniqueness. Use the definite article with nouns that refer to things that are one of a kind. For example:

The sun had already set by the time we got home.

There is only one sun, so it is defined by its own uniqueness.

4. Normal expectations. Use the definite article with a noun if that noun is something that we would reasonably expect to find or to occur in the context of the sentence. Here are some examples:

I opened the book and looked at **the** table of contents.


We expect books to have tables of contents.

The laces on my shoes came untied.

We expect shoes to have laces.

I went into my office and turned on **the** computer.

We expect offices to have computers.



articles in bold: (1) previous mention, (2) defined by modifiers, (3) uniqueness, or (4) normal expectations. The first question is done as an example. We were driving in **the** left lane when we had a flat tire. (4) normal expectaions 1. We need to deposit all **the** checks that we received yesterday. _____ 2. Storms were forming along **the** equator. 3. I never found **the** necklace I bought in Greece. 4. You should replace **the** windshield wiper in your car. 5. Olympia is **the** capital of Washington state. 6. I just got **the** memo that you sent this morning. 7. Are you connected to **the** Internet? 8. They just bought a new boat. They hope to use **the** boat this summer. 9. A waiter I hadn't seen before handed out **the** menus. 10. **The** verbs in most languages distinguish between present and past time. 11. His performance was disappointing. I thought the performance lacked conviction. 12. Take **the** bus that goes down Elm Street.

State which of the four reasons for using the definite article applies to the definite

13. Our kids love to go to Sunset Beach and play in the sand.
14. There is a package here for Ms. Brown. Take the package to her office.
15. I need to have a doctor look at the mole on my left hand.

Using indefinite articles

There are two indefinite articles: *a*/*an* (used with singular count nouns) and *some* (used with plural count nouns and all noncount nouns). Here are some examples:

Singular count nouns

I have **a** problem.

There is **a** truck parked in front of our house.

I thought of **an** answer to the question.

Plural count nouns

I have **some** problems with that.

There are **some** trucks parked in front of our house.

I thought of **some** answers to the question.

Noncount nouns

Would you like **some** coffee?

There is **some** confusion about the time of the meeting.

People need to have **some** protein every day.

We use indefinite articles in two situations:

1. When we are speaking hypothetically or in general terms and do not have a specific noun in mind, or more commonly

2. When we have a specific noun in mind but know that the listener or reader cannot possibly know which noun it is.

Here is an example of the first situation:

When you fly these days, you have to expect **some** delays.

In this example, the speaker does not have any specific delay in mind because the speaker is talking hypothetically about all airplane travel.

More often, however, we use indefinite articles to signal to readers or listeners that we do not expect them to know which noun we are talking about. Here are some examples:

I would like you to meet **a** friend of mine. (singular count noun)

I would like you to meet **some** friends of mine. (plural count noun)

I need to get **some** information from you. (noncount noun)

The speaker of these sentences uses the indefinite articles because the speaker knows that the audience cannot possibly know which friend or friends the speaker has in mind.

EXERCISE



Fill in the blank with the appropriate indefinite article: a/an or some. The first question is done as an example. Remember, a is used before consonant sounds and an is used before vowel sounds.

He made me \underline{an} offer that I couldn't refuse.

- 1. The forecast is for _____ rain tonight.
- 2. There was _____ note on my desk.

3. I noticed thatreport.	page was missing from the
4. I noticed that report.	pages were missing from the
5. In circ	cumstances, it would be OK.
You need to makepossible.	reservation as soon as
7. The lawyer gave her her will.	advice about drafting
8. It is only	suggestion.
9. There was inconclusive outcome.	disappointment at the
10. We have finally made the dispute.	progress in resolving

Some is used without restriction with both plural nouns and noncount nouns in positive statements:

Plural nouns

We had to get **some** new maps for the trip.

There are **some** apples in the refrigerator.

Noncount nouns

The committee had **some** disagreement about the final wording.

There is **some** fruit in the refrigerator.

However, in negative statements, *any* is used in place of *some*:

Plural nouns

We didn't have to get **any** new maps for the trip.

There aren't **any** apples in the refrigerator.

Noncount nouns

The committee didn't have **any** disagreement about the final wording.

There isn't **any** fruit in the refrigerator.

The use of *some* in negative statements is ungrammatical:

- X We didn't have to get **some** new maps for the trip.
- X There aren't **some** apples in the refrigerator.
- X The committee didn't have **some** disagreement about the final wording.
- X There isn't **some** fruit in the refrigerator.

EXERCISE



here.

Use some or any as appropriate in the following positive and negative statements. The first question is done as an example.

There aren't <u>any</u> meetings scheduled for Friday afternoon.

1	reporters are	beginning to ask questions.
He certainly outcome.	/ didn't show	concern about the
3 cooking pot		ticks to the bottom of the
4. The store d	idn't have	brown rice.

5. There are ______ big mountains to the west of

I certainly didn't receivego ahead.	encouragement to
7 responses	were quite favorable.
8. I didn't like	choices that were open to us.
9. We need to get	gas before we leave town.
10. We won't be able to get gas before we reach Albuquerque.	

Some and *any* can both be used in questions, but with different implications. *Some* has the implication that there will be a positive response to the question. *Some* is also used as a polite invitation to do something. *Any* is much more neutral; the speaker is not necessarily anticipating a positive response. Here are two examples that illustrate the difference:

Would you like **some** coffee? (Waiter asking a customer in a restaurant)

Do you have **any** maps of France? (Customer asking a clerk in a bookstore)

In the first question, the waiter uses *some* in part because the waiter can reasonably assume that the answer to the question will be positive and in part as a polite encouragement for the customer to have more coffee.

In the second question, the customer uses *any* rather than *some* to signal that he genuinely does not know if the store carries maps of France or not. In other words, the customer does not necessarily expect a positive answer. Now suppose the customer in the bookstore asked the question this way:

Could I see **some** maps of France?

In this question, the customer is expressing an expectation that the store does actually have maps of France and that the answer will be positive.

The same set of expectations holds for negative questions. *Some* tends to anticipate a positive response, while *any* is more neutral. To see the difference, compare the following two negative questions asked of a child by a parent:

Don't you have **some** homework?

Don't you have **any** homework?

The use of *some* in the first question assumes a positive response (so much so that this is virtually a rhetorical question). The use of *any* in the second question implies that the parent genuinely does not know whether or not the child has homework to do.

EXERCISE 3-4 Use some or any as appropriate to whether the speaker's expectation is positive or neutral. The first guestion is done as an example. (neutral) Do you think any flights have been canceled? 1. (positive) Aren't there _____ clean shirts in the closet? 2. (neutral) Did he show remorse for what he had done? 3. (neutral) Did you form _____ impression of the judge's response? 4. (positive) Could they have made errors in recording the data? 5. (neutral) Do you have _____ idea about what happened?

passengers injured in the
games more important
ballots been challenged by
passenger trains stop at that
professors still grade on a

EXERCISE



Turn the first five sentences into questions and the second five sentences into negative statements. In both questions and negative statements, assume a positive expectation using any. The first question is done as an example.

Questions

There was some criticism of the proposal.

Was there any criticism of the proposal?

- 1. They came to some agreement about the contract.
- 2. Some cars got stuck in the snow.
- 3. There are some direct flights left.

4. He ordered some soup.
5. There was some frost during the night.
Negative statements
6. She had some congestion this morning.
7. They will take some time off.
8. There are some apartments available.
9. I saw some empty boxes at the grocery store.
10. I have had some pain in my wrist.

Making categorical statements without any articles

Common nouns are so often modified by articles or other determiners that we might conclude that articles or other determiners are obligatory with common nouns. They are with one major exception: when we want to talk about something as a whole category rather than as an individual member

of that category. We do this by using noncount nouns or plural count nouns without articles or any other kind of determiners.

Compare the following sentences that use the same noncount noun *wood*:

The wood on the deck needs refinishing.

We are going to need some **wood**.

Wood is usually more expensive than plastic.

In the first sentence, the use of the definite article *the* signals that the audience of this sentence knows which wood the speaker is talking about—the wood on a particular deck.

In the second sentence, the use of the indefinite article *some* signals that the topic of wood is being introduced for the first time and that the audience of the sentence isn't expected to already know which specific wood the speaker has in mind.

In the third sentence, the absence of any article modifying the noun *wood* means that the speaker is talking in general terms about wood as a category of materials.

Here is another example:

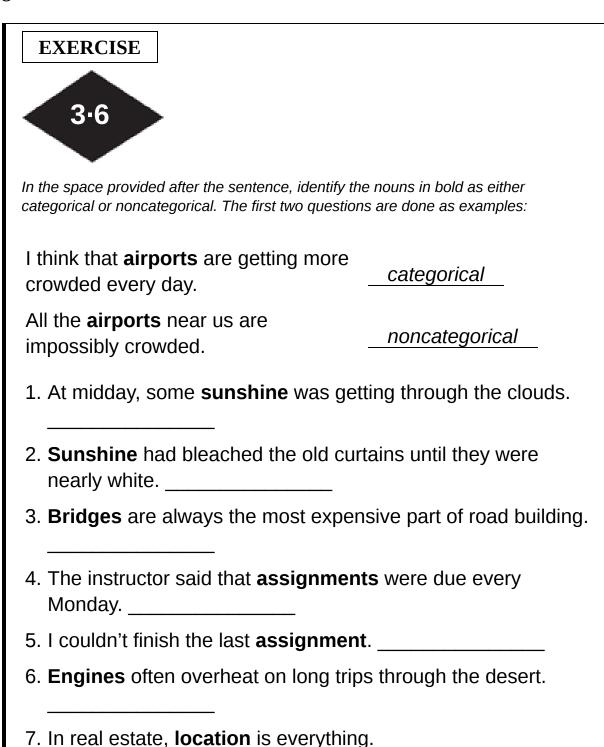
The **textbooks** for my chemistry class are really expensive.

Textbooks are really expensive.

In the first sentence, the noun *textbooks* refers only to the textbooks required for the speaker's chemistry class. However, in the second sentence, the speaker is using the noun *textbooks* in a completely different way: to make a generalization about the category of textbooks as a whole, not any particular group of textbooks.

We often use noncount nouns and plural count nouns without articles or other determiners in a second way: to identify a particular category of things (as opposed to other comparable categories), but not with the intention of generalizing about them. For example, a traffic sign may use a plural count noun to identify a category: The speed limit for **trucks** is 65 miles per hour.

The sign identifies a category of vehicles (*trucks*) without any further generalization about the nature of all trucks.



8. The company was looking for a new location for the plant.	
9. There is a freeze on new hiring.	
10. Success has a thousand fathers, while failure is an orphan.	

Recognizing when nouns are being used to make categorical statements is key to using articles correctly. Here are two important characteristics of sentences that will help you recognize categorical statements:

1. Present tense. Categorical statements are almost always in the present tense because the present tense in English (unlike many languages) is essentially timeless. It is the tense we use to make generalizations. Accordingly, categorical statements will normally be in the simple present, the present progressive, or the present perfect. For example:

Noncount nouns

Present **Depression** is a mental

illness.

Present progressive **Depression** is getting

more common in young

children.

Present perfect **Depression** has become a

major health issue.

Plural count nouns

Present Cherries are in season

now.

Present progressive Cherries are getting

popular as a health food.

Present perfect Cherries have become

more expensive.

2. Adverbs of frequency. Sentences that contain categorical statements often use adverbs of frequency such as the following: *always*, *generally*, *frequently*, *often*, and *usually*, plus the negative adverbs *rarely* and *never*. Note the underlined adverbs of frequency in the following sentences with categorical statements:

Noncount nouns

Comedy <u>always</u> gets a bigger audience than tragedy. **Criticism** is rarely welcomed by the recipient.

Plural count nouns

Highways are <u>usually</u> maintained by gas taxes. **Mosquitoes** are <u>frequently</u> a problem during the cooler parts of the day.

EXERCISE



If a noun is categorical put a \emptyset in the space in front of the noun. If a noun is an indefinite noncategorical noun, put the appropriate article alan or some in the blank space. (Note: For the purpose of this exercise, we will ignore the definite article the.) The first two questions have been done for you.

Did you get <u>an</u> **e-mail** from Louise?

- 1. We need _____ answer as soon as possible.
- 2. I have completely stopped eating _____ **cheese** because it has so many calories.

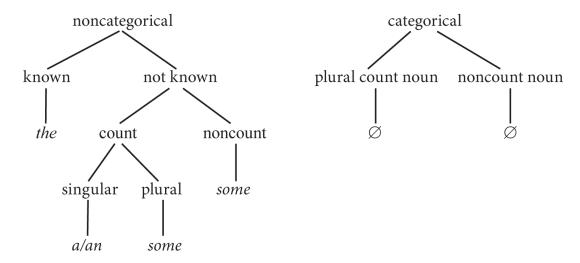
I had to throw gotten moldy.	cheese away because it had
4exciting than stud	live performances are always more io recordings.
5	TV channels came in quite clearly.
6. I have always love	edtraveling.
7 and fall.	conferences are always held in the spring
8. We eliminated	locations as unsuitable.
9	sea birds rarely migrate.
10. Could you get me	glass of water, please?

Summary: Choosing the right article

Anytime you use an article with a common noun in English, you must make some complicated decisions in order to pick the right one. You must take into consideration two things:

- **1. The WAY the article is being used.** Is the article being used to signal that the noun is **known to the hearer** (definite article *the*); that the noun is **not known to the hearer** (the indefinite articles *a/an* or *some*); or that the noun is being used to make a **categorical statement** (no article)?
- **2.** The TYPE of noun it is. Is it a singular count, a plural count, or a noncount noun?

Articles



Quantifiers

The term *quantifier* refers to a number of pre-adjective noun modifiers (meaning they are placed before any adjectives) that express amount or degree. This section refers only to three sets of quantifiers that are affected by whether the noun being modified is count or noncount:

- **1.** *many / much (a lot of)*
- 2. few / little
- **3.** fewer / less

Many / much (a lot of)

Many is used only with plural count nouns; *much* is used only with noncount nouns:

Plural count nouns

His proposal has raised many issues.

There were **many** magazines in the doctor's office.

Many can be used in both questions and negative statements:

Questions

Did his proposal raise **many** issues?

Were there **many** magazines in the doctor's office?

Negative statements

His proposal did not raise **many** issues.

There were not **many** magazines in the doctor's office.

Noncount nouns

There has been **much** confusion about the time of the meeting. It took **much** effort to finish the job on time.

While *much* is grammatical in positive statements, it often has an overly formal, old-fashioned feeling to it. In conversation, native speakers are much more likely to use *a lot of* instead of *much* in positive statements:

There has been **a lot of** confusion about the time of the meeting. It took **a lot of** effort to finish the job on time.

In questions and negative statements, *much* and *a lot of* are used interchangeably:

Questions

Has there been **much** / **a lot of** confusion about the time of the meeting?

Did it take **much** / **a lot of** effort to finish the job on time?

Negative statements

There hasn't been **much** / **a lot of** confusion about the time of the meeting.

It didn't take **much**/ **a lot of** effort to finish the job.

EXERCISE



Fill in the blanks with many or much. In positive statements, use a lot of instead of much when modifying noncount nouns. The first question is done as an example.

Is there *much* information about this on the Web?

1. We didn't see	ducks on the pond.
2. We don't have	coffee left.
3. Not I anymore.	high schools have tennis teams
4. There arewinter.	flu cases going around this
5. I don't have	patience with his problems.
6. The garage doesn't kee parts on hand.	ep replacement
7. Do you get	snow in the winter?
8. Their actions have cau everyone.	sed grief for
9. We need to focus. The	re isn't time.
10. There is	concern about this issue.

Few / little

Few is used only with plural count nouns; *little* is used only with noncount nouns:

Plural count nouns

Few mosquitoes around here carry malaria.

Few computers have adequate protection from spam.

Noncount nouns

We have had **little** information about what happened.

There was **little** public notice of the government's action.

However, for both plural count and noncount nouns, we normally use *any* rather than either *few* or *little* in questions and negative statements:

Questions

Do **any** mosquitoes around here carry malaria?

Do **any** computers have adequate protection from spam?

Negative statements

We have not had **any** information about what happened.

There wasn't **any** public notice of the government's action.

EXERCISE



Fill in the blanks with few or little as appropriate in positive statements. Use any for questions and negative statements. The first question is done as an example.

It was pretty late, so <u>few</u> cars were on the road.

- 1. The medication provided _____ relief from the pain.
- 2. Are _____ judges up for reelection this year?
- 3. _____ buildings had been damaged in the earthquake.

4. I had election.	confidence in the outcome of the	
5. We didn't have picnic.	food left over after the	
Please don't take performance.	pictures during the	
7. Unfortunately, there is handicapped at the site	assistance for the	
8. We were delayed because there weren't pilots available for our flight.		
9. I took	_ pride in the way I behaved.	
10. Are there	messages for me?	

Fewer / less

Like *few* and *little*, the comparative form *fewer* is used with plural count nouns and *less* is used with noncount nouns:

Plural count nouns

Barbara is raising **fewer** sheep this year.

They are spending **fewer** summers at the lake than they used to.

Noncount nouns

There is **less** traffic on the roads since the rail line was opened.

He lost **less** weight this week.

However, unlike *few* and *little*, both *fewer* and *less* can be used in questions and negative statements. Their usage depends on whether they modify count or noncount nouns:

Questions

Is Barbara raising **fewer** sheep this year?

Are they spending **fewer** summers at the lake than they used to? Is there **less** traffic on the roads since the rail line was opened? Did he lose **less** weight this week?

Negative statements

Barbara is not raising **fewer** sheep this year.

They are not spending **fewer** summers at the lake than they used to.

There isn't **less** traffic on the roads since the rail line was opened.

He didn't lose **less** weight this week.

EXERCISE



Fill in the blanks with fewer and less as appropriate. The first question is done as an example.

Building the house took *less* lumber than we had expected.

 There is pressure in my new job

- 2. The company has _____ job openings than before.
- 3. Does the revised plan have _____ floor space?
- 4. We don't have _____ paperwork than we did before we got computers.
- 5. There is ______ inflation than the government predicted.
- 6. _____ accidents mean lower insurance rates.
- 7. The side entryway has ______ steps to climb.

8. The job took	_ time than we had expected.
9. Smoking causes	deaths than before.
10. Since we remodeled, there is _ kitchen.	light in the



Adjectives

In this chapter we deal with two topics: (1) forming the comparative and superlative forms of adjectives, and (2) deriving adjectives from verb participles.

Forming the comparative and superlative forms of adjectives

The comparative and superlative forms of adjectives in English are unusual in that there are two different ways of forming them. One way uses the inflectional endings *-er* and *-est*. The other way uses the adverbs *more* and *most*. For example:

BASE FORM	COMPARATIVE FORM	SUPERLATIVE FORM
tall rude beautiful valuable	taller ruder more beautiful more valuable	

The reason English has two different ways of forming the comparative and superlative is historical. Modern English is a mixture of two different languages: Old English (Anglo-Saxon) and French. In Old English, all adjectives formed their comparative and superlative with -*er* and -*est*. The many hundreds of French adjectives that came into English in the Middle Ages tended to follow the French way of forming comparative and superlative by using adverbs, *more* and *most* in the case of English. Since most adjectives of Old English origin are one and two syllables and most adjectives of French origin are two, three, and even four syllables, people gradually came to associate length with the way of forming comparative and superlative forms regardless of historical origin: short words use -*er* and -*est*; long words use *more* and *most*. As a result, nearly all one-syllable adjectives in Modern English use -*er* and -*est* to form their comparative and superlative, and nearly all three- and four-syllable adjectives use *more* and *most*. The problem is that we cannot reliably predict how any particular two-syllable adjectives will form their comparative and superlative forms.

We can divide two-syllable adjectives into three groups: a large group that always uses *more/most*; a somewhat smaller second smaller group that can use either *more/most* or *-er/-est*; and a quite small third group that can only use *-er/-est*.

Two-syllable adjectives that always use more/most

This is by far the largest group. If you are not sure which form of the comparative and superlative to use, your best bet is always *more/most*. Here are some characteristics of the adjectives in this group:

Nearly all two-syllable adjectives that consist of only a single word part (i.e., not built with a stem + a suffix like, for example, *lonely*) must use *more/most*. For example:

BASE	COMPARATIVE	SUPERLATIVE
civil	more civil	most civil
modern	more modern	most modern
recent	more recent	most recent

Two-syllable adjectives made up of a certain stem + a suffix or inflectional ending also must use *more/most*.

Two-syllable adjectives that use the suffixes *-ful* and *-less* use *more/most*. For example:

careful	more careful	most careful
hopeless	more hopeless	most hopeless

Two-syllable adjectives ending in *-ed* or *-ing* that are derived from verbs must use *more/most*. For example:

amused	more amused	most amused
amusing	more amusing	most amusing
trusted	more trusted	most trusted
trusting	more trusting	most trusting

Two-syllable adjectives that can be used with either *more/most* or *-er/-est*.

The majority of adjectives in this group end in unstressed second syllables. The largest single group ends in *-ly*. For example:

	-ER/-EST	MORE/MOST
costly	costlier, costliest	more costly,
		most costly
deadly	deadlier, deadliest	more deadly,
		most deadly
lonely	lonelier, loneliest	more lonely,
		most lonely
ugly	uglier, ugliest	more ugly,
		most ugly

Note: The change of *y* to *i* follows the same spelling pattern we saw in the plural of nouns that end in -*y*. For example: *baby*, *babies*; *lady*, *ladies*.

Adjectives that end in unstressed vowels, -*er*, -*le*, -*el*, -*ere*, -*ure* can also use either pattern:

-ER/-EST	MORE/MOST

W
ender,
er
ntle,
gentle
vere,
severe
scure,
re

Two-syllable adjectives that can only use -er/-est.

The largest group in this category ends in unstressed -y. For example:

BASE	COMPARATIVE	SUPERLATIVE
early	earlier	earliest
happy	happier	happiest
noisy	noisier	noisiest

Another group has the meaning of "small." There is something semantically inconsistent with using *more* and *most* with these words. For example:

X I would like something more little.

X I ended up buying the most little rug.

These words use -er/-est:

I would like something littler.

I ended up buying the littlest rug.

EXERCISE 4-1

Write the comparative and superlative forms of the following two-syllable adjectives in the appropriate column. The first question is done as an example.

	<i>MORE/MOST</i> ONLY	MOREIMOST	-ERI-EST	-ER/-EST ONLY
	noble	more noble, most noble	nobler, noblest	
1. ancient				
2. modern				
3. silly				
4. civil				
5. friendly				
6. ready				
7. common				
8. dreadful				
9. shallow				
10. mindless				
11. private				
12. recent				
13. sincere				
14. tiring				
15. easy				

Deriving adjectives from verb participles

Most languages form adjectives from verb participles. English is somewhat unusual because it uses both the present participle and the past participle to form adjectives. Here are some adjectives derived from present and past participles:

PRESENT PARTICIPLE	PAST PARTICIPLE
amusing	amused
charming	charmed
trusting	trusted

The adjectives derived from present participles and the adjectives derived from past participles have quite different meanings. For example, compare the following two sentences:

Present participle Mr. Smith is a **boring** teacher.

Past participle Mr. Smith is a **bored** teacher.

In the first example, the present participle adjective tells us that Mr. Smith bores his students. In the second example, the past participle tells us the exact opposite: Mr. Smith's students bore him.

These two participles have such dramatically different meanings because the participles maintain the different relationships that the underlying verb *bore* has with the noun *teacher*.

In the case of the present participle, the noun being modified, *teacher*, functions as the SUBJECT of the underlying verb *bore*. In other words, the teacher is doing the boring:

Present participle Mr. Smith is a **boring teacher.** verb subject

In the case of the past participle, the noun being modified, *teacher*, functions as the OBJECT of the underlying verb *bore*. In other words, something or someone (his students presumably) is boring the teacher:

Past participle

Mr. Smith is a **bored teacher**. verb object

To correctly use present and past participles as adjectives, you must ask yourself whether the noun being modified is the subject, the "doer" of the action of the verb underlying the participle, or the object, the "recipient" of the action of the verb underlying the participle.

Here are some more examples.

After their (thrilling/thrilled) ride, the children could talk of nothing else.

What is the relationship of the noun being modified, *ride*, to the verb underlying the participles? Did the ride (subject) thrill the children, or did the children thrill the ride (object)? Once you consciously ask the question, the answer is obvious. The ride is the subject of the verb; the ride is doing the thrilling. Accordingly, we must use the present participle:

After their **thrilling** ride, the children could talk of nothing else.

Be sure you take the (prescribing/prescribed) amount of medicine.

Does the noun being modified, *amount of medicine*, do the prescribing (subject), or does someone (a doctor or pharmacist) prescribe the amount of medicine (object)? Clearly, the noun being modified is the object of the underlying verb. Accordingly, we must use the past participle:

Be sure you take the **prescribed** amount of medicine.

The simplest way to decide which participle form to use is to see if you can use the noun being modified as the subject of an *-ing* form of the verb underlying the participle. If you can, use the present participle. If you cannot, use the past participle.

Here are some examples of the *-ing* test applied to two new examples:

The new bridge is an (amazing/amazed) structure.

Ask yourself this question: is the structure amazing us? The answer is yes, so we know we should use the present participle form *amazing*:

The new bridge is an **amazing** structure.

She proudly waved her newly (issuing/issued) passport.

Ask yourself this question: is the passport issuing something? The answer is no, so we know we should use the past participle form *issued*:

She proudly waved her newly **issued** passport.

EXERCISE



Using the -ing test to pick the right form of the participle, cross out the wrong choice and underline the correct one. The first question is done as an example.

We went to a (charming/charmed) children's recital.

- 1. The (discouraging/discouraged) team left the field.
- 2. It was a very (tempting/tempted) offer.
- 3. Please play the (recording/recorded) message again.
- 4. We bought a new (recording/recorded) machine.
- 5. Her mother was a (respecting/respected) lawyer in the city.
- 6. The movie is set on a (deserting/deserted) island.
- 7. He gave a very (moving/moved) speech.
- 8. The Russians quickly followed Napoleon's (retreating/retreated) army.
- 9. Please stay out of the (restricting/restricted) area.

- 10. The new design incorporates many features of the (existing/existed) building.
- 11. The company fired the (striking/struck) employees.
- 12. We had to replace the (damaging/damaged) curtains.
- 13. We waived down a (passing/passed) taxi.
- 14. We got back a very (encouraging/encouraged) response.
- 15. The (attempting/attempted) coup failed miserably.

VERBS AND VERB TENSES

Diagnostic exercises 2

These exercises cover the main topics in chapters 5–10; the answers to all questions are given at the end of the exercises. Use any wrong answers to identify topics that you need to pay special attention to.

1

Chapter 5 Verb forms and tenses

Using the traditional nine names of tenses (present, past, future, present perfect, past perfect, future perfect, present progressive, past progressive, future progressive) identify the tenses of the underlined verbs.

Example: We <u>had worked</u> all afternoon cleaning off the rust from the tools.

Answer: past perfect

1.	The project <u>was proving</u> to be much more time-consuming that we <u>had thought</u> .
2.	I <u>slept</u> nearly nine hours last night.
3.	We <u>have</u> just <u>heard</u> the news.
4.	We <u>are going</u> out to dinner, <u>would</u> you <u>like</u> to join us?
5.	I <u>urge</u> you to reconsider.

Chapter 6 Talking about present time

Many verbs, called *stative verbs*, cannot be used in the progressive tenses.

All of the underlined verbs are in the progressive tense. If the sentence is grammatical, write *OK*. If the sentence is not grammatical, draw a line though the verbs and replace them with the appropriate simple tense.

Example: We are loving our vacation in Mexico.

Answer: We are loving love our vacation in Mexico.

1. I am hating everything about the new plan.

2. Everyone is fearing that the storm will close the airports.

3. Our school is taking part in a test of the new curriculum.

4. The problem is seeming to be getting worse and worse.

5. I am liking what I am seeing so far.

3

Chapter 7 Talking about past time: Using the past and past perfect tenses

Choose between the past and past perfect by underlining the correct one and drawing a line through the incorrect one.

- **1.** Fortunately, Bob (turned off / had turned off) the alarm system before he (entered / had entered) the building.
- **2.** Even before she (heard / had heard) the evidence, the judge (already decided / had already decided) the case.
- **3.** The plane (just landed / had just landed) when my phone (rang / had rung).
- **4.** Bob (made / had made) the motion as soon as the chair (called / had called) the meeting to order.
- **5.** Even before we (got / had gotten) the results, we (already guessed / had already guessed) what the tests would show.

4

Chapter 8 Talking about future time: Using the present and present progressive for future time

Choose between the present and the present progressive by underlining the correct one and drawing a line through the incorrect one.

- **1.** The senator said that he (accepts / is accepting) the will of the voters.
- **2.** We (debate / are debating) what we should have for dinner tonight.
- **3.** I am usually (work / am working) late on Tuesday nights.
- **4.** We (save / are saving) some money by taking our own lunches to work.
- **5.** The company (upgrades / is upgrading) its software whenever a new version comes out.

5

Chapter 9 Causative verbs

Three pairs of verbs (*raise/rise*; *set/sit*; *lay/lie*) are related in a special way: the first verb in each of the pairs causes the action of the second verb. For example *to raise* someone's salary causes that person's salary *to rise*.

Choose between the two related verbs by underling the correct one and drawing a line through the incorrect one.

- **1.** The strength of the dollar (is raising / is rising) the cost of American goods overseas.
- **2.** We had to (sit/ set) through the whole boring lecture.
- **3.** My keys were (lying / laying) right there where I had put them.
- **4.** Fortunately, I had (sat / set) my snowshoes next to the back door.
- **5.** The builders were (lying / laying) the first row of cement blocks.

6

Chapter 10 The passive

Some active sentences can be paraphrased by putting them into the passive. For example, the following active sentence

The committee discussed the issue

can be paraphrased as the passive sentence

The issue was discussed by the committee.

Label the following sentences as either active or passive.

1. She was held in	
high esteem by all her colleagues.	
2. The experiment had ended in complete failure.	
3. We were treated to	

	a terrific performance.	
4.	The issue was handled with the greatest care.	
5.	We were all touched by their	

Diagnostic answer key 2

Chapter 5 Verb forms and tenses

- **1.** The project <u>was proving</u> to be much more time-consuming that we <u>had thought</u>.

 past progressive past perfect
- **2.** I <u>slept</u> nearly nine hours last night.
- **3.** We <u>have</u> just <u>heard</u> the news.
- **4.** We <u>are going</u> out to dinner, <u>would</u> you <u>like</u> to join us? present progressive future
- **5.** I <u>urge</u> you to reconsider. present

Chapter 6 Talking about present time

- **1.** I am hating hate everything about the new plan.
- **2.** Everyone is fearing fears that the storm will close the airports.
- **3.** Our school <u>is taking</u> part in a test of the new curriculum. [OK]
- **4.** The problem is seeming seems to be getting worse and worse.
- **5.** I am liking like what I am seeing [OK] so far.

Chapter 7 Talking about past time

- **1.** Fortunately, Bob (turned off / had turned off) the alarm system before he (entered / had entered) the building.
- **2.** Even before she (heard / had heard) the evidence, the judge (already decided / had already decided) the case.
- **3.** The plane (just landed / had just landed) when my phone (rang / had rung).
- **4.** Bob (made / had made) the motion as soon as the chair (called / had called) the meeting to order.
- **5.** Even before we (got / had gotten) the results, we (already guessed / had already guessed) what the tests would show.

Chapter 8 Talking about future time

- **1.** The senator said that he (accepts / is accepting) the will of the voters.
- **2.** We (debate / are debating) what we should have for dinner tonight.
- **3.** I am usually (work / am working) late on Tuesday nights.
- **4.** We (save / are saving) some money by taking our own lunches to work.
- **5.** The company (upgrades / is upgrading) its software whenever a new version comes out.

Chapter 9 Causative verbs

- **1.** The strength of the dollar (is raising / is rising) the cost of American goods overseas.
- **2.** We had to (sit/ set) through the whole boring lecture.
- **3.** My keys were (lying / laying) right there where I had put them.
- **4.** Fortunately, I had (sat / set) my snowshoes next to the back door.
- **5.** The builders were (lying / laying) the first row of cement blocks.

Chapter 10 The passive

- **1.** She was held in high esteem by all her colleagues. *passive*
- **2.** The experiment had ended in complete failure. *active*
- **3.** We were treated to a terrific performance. *passive*
- **4.** The issue was handled with the greatest care. *passive*
- **5.** We were all touched by their kindness. *passive*



Verb forms and tenses

In this chapter we will examine the six basic verb forms of English and then explore the three rules that govern how these six verb forms are combined to create twelve verb constructions.

All verbs in English (with the important exception of the modal auxiliary verbs, which are discussed later in this chapter) have six forms: **base form, present tense, past tense, infinitive, present participle,** and **past participle**. The six forms are illustrated below using the regular verb *talk* and the irregular verb *sing*.

Verb forms

BASE	PRESENT	PAST	INFINITIVI	PRESENT	PAST
FORM	TENSE	TENSE		E PARTICIPLE	PARTICIPLE
talk	talk / talks	talked	to talk	talking	talked
sing	sing / sings	sang	to sing	singing	sung

Note that two forms of the verb *sing*, the past tense form *sang* and the past participle form *sung*, are in boxes. The past tense and the past participle forms of irregular verbs are unique in that they cannot be predicted by knowing the base form. All of the other forms are completely predictable from the base form.

The six forms of **base**, **present tense**, **past tense**, **infinitive**, **present participle**, and **past participle** are the building blocks that we use to make up all the verb constructions in English. These verb constructions are traditionally characterized as having nine different **tenses**. (We will see later why there are actually twelve different tenses.) These nine tenses are at the intersections of three **time** divisions (present, past, and future) and three **aspect** categories (simple, perfect, and progressive). The nine tenses arranged by time and aspect are given in the chart below, illustrated by the regular verb *talk* and the irregular verb *sing*:

The traditional nine tense constructions

	SIMPLE CATEGORY	PERFECT CATEGORY	PROGRESSIVE CATEGORY
Present time	he <i>talks</i>	he has talked	he is talking
	he <i>sings</i>	he has sung	he is singing
Past time	he <i>talked</i>	he had talked	he was talking
	he sang	he had sung	he was singing
Future time	he will talk	he will have	he will be
		talked	talking
	he will sing	he will have	he will be
	J	sung	singing

Note: *Will* is a member of a special group of five helping verbs called the **modal auxiliary verbs**. The five modal auxiliary verbs (along with their present and past tense forms) are given below:

MODAL	PRESENT TENSE	PAST TENSE
can	can	could
may	may	might
must	must	
shall	shall	should
will	will	would

The string of up to three verbs in a row looks quite complicated, but the entire verb system in English is governed by three rules:

Rule #1: The first verb, and only the first verb, is tensed

A **tensed verb** is a verb inflected for either present tense or past tense. Only a tensed verb can enter into a subject-verb relationship with the subject. This means, of course, that only the first verb exhibits subject-verb agreement. At first glance, the future tense would seem to be an exception, but it is not. For example, in the sequence *he will talk*, *will* is the present tense of the modal auxiliary verb *will*.

Look at the following sentence:

It **might rain** tomorrow.

Might is the past-tense form of *may*. The meaning and use of the modal auxiliary verbs is discussed in detail in Chapter 8. One of the modal verbs, *will*, the present tense form of the modal verb *will*, has been singled out from the other modal auxiliary verbs in traditional grammar as the marker of the future tense, so *will* has a special status.

This poses a bit of a terminology problem. To keep things simple, we will refer to all the other modal verbs (except *will*) in the class of modals as "modal verbs." When a verb construction in sentence begins with *will*, we will refer to that verb construction as being in the "future tense." When a verb construction begins with any modal EXCEPT *will*, we will simply call it a "present tense modal" or a "past tense modal." All modal forms are shown on the chart of modals on page 52.

Rule #2: All verb constructions except for the simple present and simple past consist of two verb components

The first component is a specific helping verb, and the second component is a particular verb form. Both components are fixed according to the following formula:

HELPING VERB (IN SOME FORM) + SPECIFIC VERB FORM

Future tenses Modal tenses	<pre>will + base form can, could, may, might, shall, should, would + base form</pre>
Perfect tenses	have + past participle
Progressive tenses	be + present participle

Here are examples that illustrate each of these four verb constructions:

Future tense (will + base form)

Harry **will be** late.

I will ask them about it.

Modal tenses (past or present modal + base form)

I **can do** that.

You **might be** right after all.

The team **should**n't **take** the defeat so much to heart.

Perfect aspect (have in some form + past participle)

I **have been** sick lately. (present perfect)

He **had run** all the way from the train station. (past perfect)

I **will have worked** here for ten years. (future perfect)

Progressive aspect (*be* in some form + present participle)

We **are working** late tonight. (present progressive)

I was wondering about that. (past progressive)

John **will be returning** from Los Angeles tomorrow. (future progressive)

EXERCISE



Add either the perfect or progressive aspects to the following sentences as directed. Remember to keep the tense the same: a simple past will become a past perfect, and so forth. The first question is done as an example.

Bob **slept** all through the program. (perfect)

Bob had slept all through the program.

- 1. We will clean the rooms tomorrow. (progressive)
- 2. We **stay** with the Joneses often. (perfect)
- 3. We attracted a crowd. (progressive)
- 4. They will expand the plant in Malaysia. (progressive)
- 5. We **adopted** a new policy. (perfect)
- 6. They **will emerge** from bankruptcy later this year. (progressive)
- 7. FedEx **should deliver** a package to you this morning. (progressive)

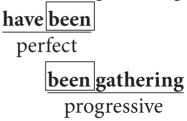
8. You might hear about a problem we've been having. (perfect)
9. They threaten to go to court. (progressive)
10. The spectators couldn't see what actually happened. (perfect)

The traditional chart on page 52 is very misleading in one respect: the chart implies that the perfect and progressive aspects are mutually exclusive. In fact, sentences can be BOTH perfect AND progressive. (This accounts for the extra three verb constructions.) The perfect and progressive aspects are combined according to the following rule:

Rule #3: If both the perfect and the progressive aspects are used in the same verb sequence, the perfect always comes first

When this happens, the helping verb *have* (in whatever form it occurs) must be followed by the past participle *been*, which is the required helping verb for the progressive. At the same time, *been* functions as the helping verb for the progressive. In other words, the perfect and progressive overlap: the second element of the perfect (the verb *be* in the past participle form) is also the first element of the progressive. In all cases, the helping verb *been* must be followed by the main verb in the present participle form. For example:

Rain clouds have been gathering on the western horizon all morning.



This representation shows how *been* plays a double role: it is the second verb in the perfect construction and the first verb in the progressive construction at the same time. In this example the helping verb *have* is in the present tense, so the entire construction is a **present perfect progressive**.

Here are three more examples of sentences that include both the perfect and the progressive:

I **had been leaving** the mail on his desk while he was on vacation.

Comment: *had been* is in the perfect aspect; *been leaving* is in the progressive aspect.

Since the first verb *had* is in the past tense, the entire construction is thus a **past perfect progressive.**

She **has been advising** the new students all afternoon.

Comment: *has been* is in the perfect aspect; *been advising* is in the progressive aspect.

Since the first verb *has* is in the present tense, the entire construction is thus a **present perfect progressive.**

They **will have been traveling** for two weeks now.

Comment: *will have been* is in the perfect aspect; *been traveling* is in the progressive aspect.

Since the first verb *will have* is in the future tense, the entire construction is thus a **future perfect progressive**.

The main verb in a verb sequence can also be *have*, resulting in two uses of the verb *have*, the first as a helping verb and the second as a main verb. For example:

John **has been having** a lot of trouble with his knees lately.

helping main

We <u>had</u> been <u>having</u> some friends over when the fire broke out. helping main

Be can also be used as a main verb with the perfect and progressive. The result is a somewhat awkward combination of two uses of the verb *be* back to back. For example:

The kids **have <u>been being</u>** cooperative all evening. helping main

Bobby has been being a pest ever since he came over. helping main

You will hear this construction in casual conversation, but it is usually avoided in writing and formal conversation.

EXERCISE



Add both the perfect and the progressive to the following sentences with simple verbs. Be sure to keep the tense the same. The first question is done as an example.

They **should keep** us informed.

They should have been keeping us informed.

1. They proposed some important changes to the city charter.
2. The drought affects local agriculture.
3. They will claim damages resulting from the accident.
4. We repaired the deck all afternoon.
5. The company issued new stock recently.
6. They have a lot of visitors lately.
7. Everyone hoped to go on a picnic.
8. They should prepare better.
9. His parents might stay with them.
10. We have too many false alarms lately.

To summarize: the left-to-right order of even the most complicated verb construction is completely determined by a set of three rules that produce the following result:

- **1.** The tensed verb comes first.
- **2.** All verb constructions except for the simple present and simple past consist of two verb components. The first component is a specific helping verb, and the second component is a particular verb form. All helping verbs control the form of the immediately following verb:
 - Modals must be followed by a base form, creating the future tenses.
 - *Have* must be followed by a past participle, creating the **perfect tenses**.
 - *Be* must be followed by a present participle, creating the **progressive tenses**.
- **3.** The perfect always comes before the progressive.

These rules will enable you to correctly identify the name of any verb construction in English (except for passives, which we will deal with later). Here is a set of examples showing the names for all twelve possible constructions:

Simple present	John loses his keys all the

time.

Simple past John **lost** his keys.

Simple future John will/could lose his keys

if he is not careful.

Present perfect John has lost his keys again.

Past perfect John had lost his keys in the

John **had lost** his keys in the parking lot, but soon found

them.

Future perfect John may/might have lost

his keys again.

Present progressive John is always losing his

keys.

Past progressive John was always losing his

keys.

Future progressive John will/could be losing his

keys againif he isn't more

careful.

Present perfect progressive John has been losing his

keys a lot lately.

Past perfect progressive John had been losing his

keys until he got a new

keychain.

Future perfect progressive John may/could have been

losing his keys on purpose.

EXERCISE



Using the twelve names given above, write the name of each construction in the space provided under the sentence. The first question is done as an example.

Harry was returning from work when he got the message.

past progressive

- 1. Are you expecting anyone?
- 2. We **have spoken** before.
- 3. **Should** they **be parking** on the grass?
- 4. They had already been rewriting the contract all week.

It looks good to me.	
We will have been walk home.	king for hours by the time we ge
l've had it!	
Have you been listening	g to anything I've said?

The rules that govern the left-to-right order of English verb constructions is so deterministic that you can actually scramble the word order of the verbs and still figure out what the order must be. For example:

X You **suggested have should** that they start sooner.

First, look at each of the verbs in their existing left-to-right order:

- *Suggested* can be either a past tense or a past participle.
- Have is an infinitive.
- * Should is a past-tense modal.

We know that the modal must come first (since a modal is ALWAYS a tense-carrying verb) (Rule #1) and that the modal must be followed

immediately by a base-form verb (Rule #2), and the only base-form verb is *have*. That means the first two verbs are *should have*. Since the modal *should* is a tensed verb (and there can only be one tensed verb in any verb construction), we know that *suggested* cannot be a past tense; *suggested* must therefore be a past participle following the helping verb *have* (Rule #2). The only possible sequence is the following:

should have suggested

This construction is a **past modal perfect**.

EXERCISE 5-4 The verbs in bold have been scrambled. Write the verbs in the only possible correct order and give the name of the tense in parentheses. The first question is done as an example. The new teacher **using had been** the wrong textbook. had been using past perfect progressive) 1. You have been should more careful. 2. The program **continuing be will** next year. 3. We have been must mistaken. 4. I hearing have been

good things about your work.	
5. They talking be must to each other.)
6. We have having been a very warm summer this year.	a e e e e e e e e e e e e e e e e e e e
7. The students been have should studying financial management.	
8. You working been have too hard.	<u> </u>
9. We had have should a break by now.	
10. I being been might have out of line lately.	



Talking about present time

In this chapter we will examine the many and complicated ways that English uses to talk about present time. We will focus on (1) the present and present progressive tenses, and (2) the present perfect tense.

The present and present progressive tenses

On the face of it, talking about present time seems obvious: just use the present tense. The problem is that the present tense does not really mean present time as we would define it logically as the present moment or point in time. Instead, the English verb system looks at present time in a different way. Present time is an ongoing existing state.

If we want to express that an action is specific to the present moment in time, we don't use the present tense at all: instead we use the **present progressive**. For example, compare the following sentences, the first in the present tense, the second in the present progressive:

Present tense Bob's sister **lives** on Elm

Street.

Present progressive Bob's sister **is living** on Elm

Street.

The use of the present tense in the first sentence tells us that Bob's sister has lived on Elm Street for some time and plans to continue living on Elm Street for a while—the ongoing existing state. The use of the present tense does not mean that she is there at this particular moment. In fact, she could have been away in Florida for the entire winter. In other words, the present tense signals an ongoing, existing, or habitual state, but says nothing about the present moment in time.

The use of the present progressive in the second sentence indicates something else: Bob's sister is living on Elm Street right now at this moment, but either she has not lived there long or she is planning to move, or both. In other words, the present progressive signals that the action is tied to a particular, limited moment in time and is, therefore, temporary.

The moment in time, however, can be quite lengthy. For example:

Louise **is studying** economics at Berkeley this year.

Even though a year is a long time, the use of the present progressive signals that the speaker views Louise's stay in Berkeley as a time-limited (and thus momentary) event. The speaker did not have to set a limit on Louise's time in Berkeley, as in the following example:

Louise **is studying** economics at Berkeley.

The use of the present progressive means that the speaker views Louise's stay in Berkeley as temporary.



Each of the following sentences indicates whether the action is an ongoing state or is momentary. Use the present or present progressive of the base-form verb in bold as appropriate. The first question is done as an example.

Momentary I handle the s	ituation as best I can.	
I am handling the situation as best I can.		
1. Ongoing state	She miss her old school.	
2. Momentary	You miss the point.	
3. Momentary	He avoid crowds during the flu season.	
4. Ongoing state	Her company publish science and medical textbooks.	
5. Momentary	She teach Econ 101 this semester.	
6. Ongoing state	He always enjoy a glass of wine with dinner.	
7. Momentary	I come down with a cold.	
8. Momentary	We think about moving to Florida.	
9. Ongoing	He always put on a tie when he goes out to dinner.	
10. Momentary	I face an important decision.	

The present tense is most commonly used for the following three purposes:

1. To state an objective fact (which, of course, may or may not be correct). For example:

The sun **sets** at 6:35 tonight.

Christmas falls on a Sunday this year.

2. To make an assertion, generalization, or observation. For example:

The American diet **contains** far too much sugar and fat.

The rug **needs** to be vacuumed.

My knee always **hurts** when I walk too far.

3. To describe habitual or repeated actions. For example:

I call my mom every Sunday.

They **go** skiing nearly every winter.

We **stay** with friends whenever we are in town.

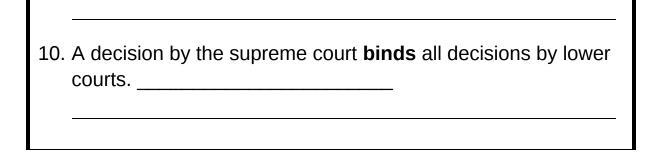
EXERCISE



In each of the following sentences, a present-tense verb in bold is correctly used. For each present-tense verb, indicate which of the three meanings of the present tense best describes the meaning of this verb: **objective fact, assertion**, or **habitual action**. The first question is done as an example.

I always **allow** a few extra minutes when I take the train. *habitual*

1. Exercise reduces the risk of heart disease.
2. The moon determines the rise and fall of the tides.
3. Health insurance costs too much.
4. We always get popcorn when we go to the movies.
5. Water covers 80 percent of the earth's surface.
6. In Japan they drive on the left side of the road.
7. People seldom save enough for their retirement.
8. The recent increase in inflation proves that the government is spending too much
9. Every night we watch a little TV before we go to bed.



While most verbs can be used in either the present tense or the present perfect tense depending on the situation, a number of verbs in English are not normally used in the progressive tenses. These verbs are called **stative** verbs. To see the difference between normal verbs (nonstative) and stative verbs, compare the following sentences with the verbs *drive* and *own*:

Nonstative verb Harry **drives** a red convertible.

Harry **is driving** a red

convertible.

Stative verb Harry **owns** a red convertible.

X Harry **is owning** a red convertible.

The verb *drive* shows the normal distinction between an ongoing state in the first example (present tense) and a temporary condition in the second example (present progressive). In other words, the verb *drive* can be used either way depending on the situation and the speaker's intention.

The verb *own*, however, is different. English treats all verbs of possession as inherently being in an ongoing state. Accordingly, they cannot normally be used in the progressive tenses. The use of the progressive with the stative verb *own* is ungrammatical. Using the progressive tenses with stative verbs is a very common error that even advanced nonnative speakers make.

Most stative verbs fall into the following three semantic categories (with examples):

Mental activity or state: *believe*, *doubt*, *imagine*, *know*, *mean*

I **believe** that you are right.

X I **am believing** that you are right.

Emotional condition: appreciate, care, envy, fear, hate, like, love, prefer, want

I **appreciate** your help.

X I **am appreciating** your help.

Possession: *belong, consist of, contain, hold, own, possess*

That house **belongs** to my parents.

X That house **is belonging** to my parents.

Some verbs can be used as either stative or nonstative verbs, but with a difference in meaning. For example the verb *care* in the sense of "being concerned" is stative, but in the sense of "tend or take care of" it is nonstative:

Stative I care what you think.

X I **am caring** what you

think.

Nonstative I care for my sister's pets

whenever she is out of

town.

I **am caring** for my sister's

pets all this week.

Sometimes native speakers deliberately use a stative verb in a progressive tense for extra emphasis. Advertisers deliberately misuse stative verbs to get our attention. For example, here is a recent ad for McDonald's:

I'm loving it!

Since we would normally say *I love it*, the use of the progressive makes us notice the ad.

EXERCISE



Replace the present-tense verbs in bold with the present progressive, UNLESS the verb is a stative verb. In that case, write "stative" on the line. The first two questions are done as examples.

This paint **dries** too quickly.

This paint dries too quickly. *is drying*

I **prefer** my coffee with cream.

I **prefer** my coffee with cream. Stative

- 1. I **count** to ten.____
- 2. He **dislikes** having to repeat himself._____
- 3. The rebel advance **threatens** the capital.
- 4. We **want** to leave after work as soon as we can.____
- 5. The boss always **finds** more jobs for us to do.____

6.	The office examines everyone's expense account
7.	Our stock portfolio consists of bonds
8.	The publisher reviews her latest book
9.	Our pool contains 5,000 gallons of water
10.	I know what you mean!

We also use the present tense for certain kinds of narratives or descriptions that really stand outside of time. The most common of these are reviews or reports, or when summarizing the words of someone else. Here are some examples:

Review: The 1975 Australian movie *Picnic at Hanging Rock* **tells** of the mysterious disappearance of three schoolchildren and their teacher on a school outing in the Australian Bush in 1900. Four children **wander** away from the main group. One of the teachers **goes** to search for them and also **disappears**. . . .

Report: The 401(k) plans of comparable midsized companies **allow** employees almost total freedom to invest in any way they **see** fit. Most employees, however, **opt** to use whatever default investment that **is** created by the employer. Sometimes these default

investments **are** not well suited to the individual needs of the employee. . . .

Summary: Our current policy manual **gives** first-year salaried employees two weeks of paid leave annually. The amount of paid leave **rises** with seniority to a maximum of three weeks' vacation. The policy manual **does** not distinguish between vacation time, sick leave, or leave for family emergencies. . . .

We also use the present tense in casual conversation for telling jokes. For example:

This guy **goes** into a bar and **sees** a kangaroo drinking a fancy mixed drink with a little umbrella in it. He **walks** up to the kangaroo and **says**, "We **don't** see many talking kangaroos in here." The kangaroo **replies**, "Well, at these prices, I'**m** not surprised."

EXERCISE



The following sentences all use the present tense in an unusual way. If the present tense is used for talking about the foreseeable future, write "future." If the present tense is used for narrative, write "narrative." The first two questions are done as examples.

The plot of the movie **seems** somewhat artificial. <u>narrative</u>

The play **gets** over at 10:15. *future*

1. Section 312 clearly **states** eligibility for overtime pay.

2.	The book begins with the discovery of gold at Sutter's Mill in 1849.
3.	The cafeteria closes today at 5:00.
4.	The play ends with the Prince calling for the families to reconcile.
5.	All major decisions of the CEO are submitted to the board for approval
6.	We spend Christmas with my husband's family this year.
7.	In case of a major accident involving hazardous materials, the police close the freeway to all traffic.
8.	Our wake-up call is at 6:30 tomorrow morning.
9.	In 1959, Hawaii is admitted to the Union as the fiftieth state.

10. The s	un sets ar	round 8:00 (on Saturda	ly.	
		 			

The present perfect tense

The present perfect consists of the helping verb *have* (in the present-tense form *has* or *have*) plus a following verb in the past participle form. The present perfect is used in several ways, but all of these uses share this core meaning: the present perfect describes actions or conditions that began at some point in the past and that have continued in an unbroken, continuous, repeated, or habitual manner up to the present moment of time. Here are some examples that illustrate this basic meaning:

I **have known** him since we were in grade school.

She **has** always **lived** in Los Angles.

We **have shopped** at Ralph's grocery store for years.

The present perfect focuses on what has happened up to the present moment in time with little or no implication about the future. In this respect, the present perfect is very different from the present tense. To see the difference, compare the following sentences:

Present perfect We **have lived** in River City

for five years.

Present tense We **live** in River City.

The present perfect sentence focuses on the duration that the speaker has lived in River City. There is no implication that the speaker will continue to live there in the future (although that may be the case). In contrast, the sentence with the present tense strongly implies that the speaker will continue to live in River City into the future.

Notice that all the examples of the present perfect have an adverbial expression of duration. Here are the four examples with the expression of

duration underlined:

I **have known** him <u>since we were in grade school</u>.

She **has** always **lived** in Los Angles.

We **have shopped** at Ralph's grocery store for years.

We **have lived** in River City for five years.

Unless there were some context that supplied an implied period of duration, these sentences would sound odd if the expressions of duration were deleted:

- ? I have known him.
- ? She **has lived** in Los Angles.
- ? We have shopped at Ralph's grocery store.
- ? We **have lived** in River City.

The present tense, however, is incompatible with an adverbial expression of duration. For example:

- X I **know** him since we were in grade school.
- X She always **lives** in Los Angeles.
- X We **shop** at Ralph's grocery store <u>for years</u>.
- X We **live** in River City for five years.

EXERCISE



The sentences below contain either a present-tense verb or a present perfect verb in bold. Following each sentence is an adverbial expression of duration in parenthesis. Add the adverbial expression to the appropriate place in the sentence if it is grammatically correct to do so. If it is grammatically incorrect to add the adverbial expression, write "ungrammatical." The first two questions are done as examples.

I have driven to that airport. (a hundred times)	
I have driven to that airport a hundred times.	
I work near the airport. (for a couple of years)	
<u>ungrammatical</u>	
1. He stays with some friends. (since Christmas)	
2. They have studied together. (all this semester)	
3. The company has lost money. (ever since the recebegan)	ession
4. The tomatoes grow rapidly. (since we started fertilize	zed them)
5. We have discussed our differences openly. (alway	/s)
6. They have worked on the project. (ever since it was approved)	as first
7. Senator Brown fights against corruption. (since she elected)	e was first
8. He suffers a skin condition. (from childhood)	
9. She is away from home. (since she was seventeen	1)

10. They **have argued** over it. (always)

There are two other uses of the present perfect, neither of which requires an overt expression of duration. The most important of these uses describes an event or situation that has just occurred in the immediate past and that directly affects the present.

To see how this is different from the ordinary past tense, compare the following sentences:

Present perfect Marvin **has lost** his keys.

Past tense Marvin **lost** his keys.

The implication of the present perfect sentence is that Marvin's losing his keys directly affects the present moment. In fact, we should probably all help Marvin find his keys. On the other hand, the past-tense sentence is telling us something about a past event that has no implication for us in the present time. It is used for an event that is over and done with.

The immediacy of the present perfect is shown by the fact that we can use the adverb *just* (which refers to something that happened only moments ago) with the present perfect, but not with the past tense. For example:

Present perfect Marvin has just lost his keys.

Past tense X Marvin just lost his keys yesterday.

As you might expect, we cannot use a past-time adverb *yesterday* with the present perfect, while it is perfectly normal with past tense. For example:

Present perfect X Marvin has lost his keys

yesterday.

Past tense Marvin **lost** his keys

yesterday.

The other use of the present perfect that does not require an adverbial phrase of duration has the meaning of "to do something or complete some action over a span of time before the present moment." For example:

Our son **has read** every one of the Harry Potter books.

We **have accumulated** nearly 100,000 frequent flyer miles.

How much money **have** you **saved**?

EXERCISE



All of the sentences below are in the present perfect. Identify which use of the present perfect best describes the sentence: (1) continuous activity, (2) immediate past action, or (3) completed action. The first question is done as an example.

Sherlock Holmes has just discovered the murderer.

- (2) immediate past action
- 1. He has collected every U.S. stamp issued before 1900.
- 2. She has administered the program for many years.
- 3. I have just spoken to the manager about the problem.
- 4. He has fixed that door a dozen times and it still sticks.

5.	She has just stepped away from her desk and will be back in a minute.
6.	They have accomplished the impossible.
7.	It has rained every weekend this summer.
8.	He has kept every penny he ever earned.
9.	I have repeatedly urged him to slow down when he drives through town.
10.	I have just figured out the answer.



Talking about past time

After a brief discussion of a group of irregular verbs that forms its past tense and past participle in a unique way, this chapter examines in depth two ways of talking about the past: (1) the past tense, and (2) the past perfect tense.

While you have been studying lists of irregular verbs ever since you began studying English, there is a large group of irregular verbs that you are probably not even aware of. This group (which is the largest group of irregular verbs that follows the same pattern) is highly unusual in that it is mostly predictable IF you know what to look for. Twenty-four irregular verbs have past tense and past participles that are identical to their base forms. Here are two examples:

BASE FORM	PAST TENSE	PAST PARTICIPLE
put	put	put
wed	wed	wed

All twenty-four of the verbs in this group share the following characteristics:

- **1.** The base form ends in either *-t* (like *put*) or *-d* (like *wed*).
- **2.** The verbs are all single-syllable words.

- **3.** The verbs are all pronounced with a short vowel.
- **4.** With the exception of *hurt* three verbs that end in *-st* (*burst*, *cast*, *cost*) they do not end in final consonant clusters.

All verbs (and only those verbs) that meet the above four conditions have past tenses and past participles identical with their base forms. Here are some verbs ending in *-t* or *-d* that FAIL to meet these conditions:

submit (more than one syllable)eat (long vowel)build (ends in a consonant cluster)

As we would predict, none of these three verbs has a past tense and a past participle that is identical with its infinitive:

PAST TENSE	PAST PARTICIPLE
submitted	submitted
ate	eaten
built	built
	submitted ate

EXERCISE



Each question contains a list of four verbs that ends in either -t or -d. Only one of the four verbs meets the criteria and has a past tense and past participle form that is identical with the base form. The other three verbs fail one or more of the criteria and do NOT have past tenses and past participle forms that are identical with their base forms. Identify the one verb that meets the criteria. The first question is done as an example.

adopt, hit, meet, paint <u>hit</u>

1. end, knit, limit, treat	
2. bleed, cut, grant, yield	
3. depend, fit, recommend, mount	
4. attract, count, reflect, quit	
5. defend, lend, let, visit	
light, select, split, want	
7. confront, insist, protect, shut	
8. consult, promote, speed, wet	
9. add, bid, need, test	
10. bind, expand, present, rid	

The past tense

The past tense is used to refer to events that were completed in the past. The past tense can refer to a single moment in past time. For example:

I **got** to the office a little after nine.

The past tense can refer to something that occurred repeatedly in the past. For example:

It **rained** every weekend this summer.

The past tense can refer to a span of past time. For example:

Jayne **worked** in Washington for about six years.

It is important to bear in mind that the span of time in the last example sentence has been completed before the present moment of time: Jayne no longer works in Washington.

The past tense is also used in two other ways: in hypothetical statements and to make polite requests. These two special uses of the past tense are survivals of the **subjunctive** verb form that once existed in earlier forms of English.

The most important of these past-tense subjunctives in modern English is to signal that the speaker is talking hypothetically or even contrary to fact. We most often see this kind of past-tense subjunctive in clauses that begin with *if*. For example:

If I were John, I would be careful what I said to the boss.

In this example, the speaker uses the past tense to signal to the audience that what is being said is hypothetical—the speaker knows full well that he is not John.

The *if* clause does not have to begin the sentence. It can follow the other clause. For example:

I would be careful what I said to the boss, if I were John.

Here are some more examples of past-tense subjunctives used in *if* clauses:

If you were in my shoes, what would you do?

If they **made** a mistake in calculating our expenses, we could be in trouble.

If I **said** something inappropriate, I apologize.

The other modern English use of the past-tense subjunctive is to show polite deference, especially in asking questions or making requests. For example, if you asked a colleague to do something, you would probably use the present tense:

Can you hold the elevator for a moment?

However, if you were asking your boss the same question, you would probably use the past-tense subjunctive:

Could you hold the elevator for a moment?

If you wanted to issue an invitation to a friend, you would probably use the present tense. For example:

Do you want to go get something to eat?

However, if a boy asked out a girl he did not know well, he would probably use the past-tense subjunctive:

Would you like to go get something to eat?

EXERCISE



All of the following sentences contain a past-tense verb in bold. Indicate which meaning the past tense has. If it is past time, write "past time." If it is hypothetical past-tense subjunctive, write "hypothetical." If is it polite past-tense subjunctive, write "polite." The first question is done as an example.

He would be really upset if we were to miss the meeting.

1. Who turned off the printer?

2. Could you turn down the radio?

3. I graduated in 2003.

If it were up to me, I would work from home.	
I didn't get a chance to talk to him.	
6. Did you want to rest a minute before we go on?	
Unless I got a better offer, I would stay in my current job.	
We concluded that we are better off not doing anything.	
If I quit smoking, I could save a lot of money.	
10. Could you give me a minute to get ready?	

The past perfect tense

The past perfect tense consists of *had* (the past-tense form of the helping verb *have*) followed by a second verb in the past participle form. The event or action described in the past perfect tense must be completed prior to some more recent past-time event. The purpose of using the past perfect tense is to emphasize the relative sequence of two past-time events. Here are some examples.

They had already left by the time we got back.

earlier event later event

The storm had already passed before we got to the campground.

earlier event later event

Just after I had stepped into shower, the phone rang.

earlier event later event

They had lived in Paris before the war.

earlier event later event

One of the features of the past perfect that can make it difficult to use is that the two time events can appear in the sentence in either order. That is, the later event can precede the earlier event. Here are the same example sentences given above with the clauses in reverse order:

By the time we got back, they **had** already **left**.

later event earlier event

Before we got to the campground, the storm **had** already **passed**.

later event earlier event

The phone rang just after I **had stepped** into the shower.

later event earlier event

Before the war, they **had lived** in Paris.

later event earlier event

The past perfect is a difficult tense to use because it takes a certain amount of planning. For that reason, you will hear in casual conversation the simple past used where the past perfect should be used. For example:

X They **got** into a big fight just before they **broke** up.

Notice that both clauses in this example are in the past tense. To correct the sentence, you have to decide which event occurred first and which occurred second. The use of *before* in the second clause tells us that (1) they got into a big fight first, and then (2) they broke up. (Cause and effect?) Here are the two possible forms of the corrected sentence:

They **had gotten** into a big fight just before they broke up. Just before they broke up, they **had gotten** into a big fight.



Both clauses in the following sentences contain a past tense verb in bold. Draw a line through the verb that is incorrect and write the corrected past perfect tense. The first question is done as an example.
When we bought the house, it was empty for two years.
When we bought the house, it was empty for two years. <u>had</u> <u>been</u>
The storm closed the runways before we were cleared for takeoff.
When we returned from vacation, we found that our house was broken into
We had to forfeit the game because we used an ineligible player
4. We were bumped from the flight even though the airlines already confirmed our reservations
5. Even before they looked at the house, they made a decision to buy it
6. The office already closed before we got there
7. Even before he got the check, Bobby already spent the money

8.	Fred's counselor advised him to change majors after she looked at Fred's grades
9.	After he made a big sale, he was promoted to the head of marketing
10.	We pulled over to the side of the road after the "check engine" light came on



Talking about future time

This chapter focuses on the various ways English has developed for talking about the future. In particular we will examine (1) the modal auxiliary verbs, and (2) the present and present progressive tenses.

Talking about the future and planning for it are things that people love to discuss. Not surprisingly, then, English has developed a number of different ways to talk about the future. Unfortunately, English has not developed very good terminology for talking about these numerous options.

The first obstacle is the term **future tense** itself. English has never had a future tense in the sense that the Romance languages like Latin, French, Italian, and Spanish have. In those languages, there is a set of inflected forms of the verb that refers to future time. In the distant, prehistorical past, the Germanic ancestral language of English (as well as modern German, Dutch, and the Scandinavian languages) lost this entire set of future-tense inflections.

The probable reason for the disappearance of the future tense from all Germanic languages is that the ancestral Germanic language developed a suite of helping verbs that allows people to talk about the future in a very sophisticated way. These helping verbs, called **modal auxiliary verbs**, evidently proved so successful that they completely replaced the older future-tense inflectional system.

Here is the complete set of modal auxiliary verbs:

Modal auxiliary verbs

	PRESENT	
BASE FORM	TENSE	PAST TENSE
can	can	could
may	may	might
must	must	
shall	shall	should
will	will	would

There are two big differences in form between modal and normal (i.e., nonmodal) verbs:

- **1.** Modals do not have any infinitive, present participle, or past participle forms.
- **2.** None of the present-tense modals has a third-person singular -s. (The historical reason for this odd fact is that all of the modern present-tense forms of modals were originally past-tense forms that never had the third-person singular -s to begin with. Over time all of the present-tense modals except *must* evolved new past-tense forms to replace the lost past-tense forms. *Must* is thus the only verb in English that does not have a past-tense form.)

The modals are always followed by a verb in its **base form**. A base-form verb is the dictionary-entry form of a verb. It is like an infinitive except it does not have *to* in front of the verb. This base-form verb must play one of the following three roles: the main verb, the helping verb *be* as part of the progressive tense, or the helping verb *have* as part of the perfect tense. For example:

Main verb

We will **let** you know.

You should **do** better next time.

Helping verb *be* followed by a present participle as part of a progressive tense

I will **be** seeing them this afternoon.

The kids should **be** doing their homework instead of watching TV.

Helping verb *have* followed by a past participle as part of a perfect tense

The class might **have** studied tenses already.

They should **have** finished by now.

Note: Both *be* and *have* can also be used as main verbs after a modal verb. For example:

Be as a main verb

We will **be** late for our meeting if we don't hurry.

I can't **be** everywhere at once.

Have as a main verb

I will **have** the pasta.

They can **have** as much time as they need.

EXERCISE



Underline the base-form verb in the following sentences. Then identify the role that the base-form verb plays: (1) main verb, (2) helping verb as part of the progressive tense, or (3) helping verb as part of a perfect tense by writing "main verb," "progressive helping verb," or "perfect helping verb" in the space provided. The first question is done as an example.

I will not <u>be</u> working from home <u>progressive helping verb</u> this week
1. We shouldn't fear the future
2. They must have adjusted the height of the seat.
3. I'll have a soda, please
4. She will be retiring in a couple of years
5. The police must have noticed the broken window.

6. We will invite them to our next reception
7. The meeting will be over by six at the latest.
O Ma revet has region as an
8. We must be going soon
9. The revisions will have cost us a fortune by the time we are done
10. The wind might be dropping a little

Another big difference between modal and regular verbs is that the terms **present tense** and **past tense** refer only to historical verb forms, not to time. The modals stand outside of the tense system: the present-tense modals do not refer to present time, nor do the past-tense modals refer to past time. The modals function as **subjunctive** verbs. Subjunctive verbs convey information about the possibility or probability of doing something or something happening, about the necessity or obligation of doing something or of something happening, about things that are hypothetical or an event contrary to fact.

Most uses of the nine modals fall into one of these five subjunctive categories:

- **1. Prediction** of future activities and events
- **2. Obligation** to carry out future activities or actions
- **3. Necessity** of the occurrence of future events or actions
- **4. Permission** or **request** to carry out a future actions
- **5.** Capability of engaging in future actions

We **shall** overcome. (3) prediction

EXERCISE



Using one of the five categories above, pick the category (or sometimes two categories) that the modals in the following sentences best fit. The first question is done as an example.

It may rain tomorrow. ______
 You may go to the party, but only if you are back before midnight. _____
 You can do it! ______

4. The Cubs **might** actually finish in first place this year.

5. You **should** write them a thank-you note.

6. The company **should** start making money next year.

7. I **must** get to the office early tomorrow.

8. Shall we start now? _____

9. I may be able to help you.	
_	

10. They **won't** be ready until next week sometime.

While each of the nine modals has its own range of meanings, the pasttense modals all tend to have a hypothetical or tentative meaning. We saw this same subjunctive use of the past tense in Chapter 7, "Talking about past time," with the use of the past tense in *if* clauses. For example:

If I were you, I would not do that.

To see the typical difference between a present-tense modal and its pasttense counterpart, compare the following sentences:

Present tense We can meet at lunchtime.

Past tense We could meet at lunchtime.

The speakers in both sentences are making a suggestion. However, the sentences have very different implications. The speaker who used *can* is making a proposal that the speaker expects the listeners to accept or at the least offer an alternative. The speaker who used *could* is throwing out a much more tentative suggestion that invites discussion and even counterproposals.

EXERCISE



Pick the appropriate form of the pair of modals that best fits the meaning of the sentence and write it in the blank space within the sentence. The first question is done as an example.

may/might: We <u>might</u> drop by after dinner, but it will probably be too late.

1. can/could: I have every confidence that you do it.		
shall/should: Electrical devices standards wherever possible.	meet legal	
3. will/would: We meet with the nine tomorrow morning.	e committee at	
4. may/might: It rain, but the w pretty good now.	eather looks	
5. can/could: They make the c were absolutely necessary.	hanges if it	
6. will/would: I be happy to do time.	it, if I had the	
7. may/might: You go outside a	and play now.	
8. shall/should: Electrical devicesstandards or the permit will be denied.	meet legal	
9. can/could: The animals take themselves just fine.	e care of	
10. will/would: We keep at it unt done.	til the job is	

Using the present and present progressive tenses for future time

Both the present and present progressive tenses can be used to talk about the future, but in slightly different ways. The present tense is used for established events or events that are known or fixed. For example:

Our flight **leaves** at 7:35.

The moon **rises** at 6:44 this evening.

The meeting **begins** at 2:30.

We use the present tense in questions when we ask for information that is already established or known (though not, of course, by the person asking the question). For example:

When **does** the next train for Chicago leave?

When **does** your school start this year?

When **does** Ms. Kaufman get back from vacation?

Another way to think of the present tense is that it is used for information that is "old" in the sense that it is already fixed and known to others (though, again, not to the person asking the question).

The present progressive, on the other hand, is used for information that is not already established or not known by another member of the conversation. In that sense it is "new" information. Here is a typical situation in which the present progressive is appropriate and the present is ungrammatical.

Your immediate supervisor makes the following announcement to you and your colleagues: "Mr. Brown **is calling** a special meeting tomorrow at 4:00." The use of the present progressive signals that your supervisor knows that you and your colleagues could not have known or anticipated this new information. The use of the present tense instead of the present progressive for the same message would be ungrammatical: "X Mr. Brown **calls** a special meeting tomorrow at 4:00."

Here are some more example where the present progressive is grammatical but the present is not:

Present progressive I am not answering any calls

this afternoon.

Present X I do not answer any calls

this afternoon.

Present progressive We are going back early, so

get your coat.

Present X We **go** back early, so get

your coat.

Present progressive I am telling my parents the

good news when we see

them.

Present X I **tell** my parents the good

news when we see them.

Neither tense can be used for unpredictable, unplanned future events. For example:

Present progressive X The Yankees are winning

tomorrow's game.

Present X The Yankees win

tomorrow's game.

EXERCISE



Each of the following sentences has a blank space where the verb should go. In front of each sentence there are two verb forms in parentheses: the present and the present perfect. Pick which form best suits the meaning of the sentence and write it in the blank space. If neither one is appropriate, write "none." The first question is done as an example.

begins/is beginning: The play begins promptly at eight.

- 1. drifts/is drifting: Fortunately, the storm _____ out to sea tonight.
- 2. comes/is coming: Due to an accident on the freeway, he in late.
- 3. falls/is falling: Christmas _____ on a Saturday next year.

4. take/am taking: I won't be at the meeting Tuesday; I the day off.			
5. rains/is raining: It	tomorrow.		
6. does the office open/is the office opening: When?			
close/are closing: All the banks today.	at six		
8. catch/are catching: Theytonight.	the late flight		
closes/is closing: The stock market _ tomorrow.	up		
10. get/are getting: Wetonight.	_ a pizza for dinner		



Causative verbs

Causative verbs are verbs in which somebody (or something) causes somebody (or something) to perform some action. In this chapter we will look at two different kinds of causative verbs: one older (*rise-raise*, *sit-set*, *lie-lay*) and a more modern way of expressing causation (verb + object + infinitive).

Older causative verbs

The older set of causative verbs is a group of three pairs of verbs that drive both native and nonnative speakers crazy: *rise-raise*, *sit-set*, and *lie-lay*. To understand how the verbs in each of these pairs is related, we need to go back in time. At an earlier stage of English, there was a special ending that could be attached to an intransitive verb. (Reminder: Intransitive verbs have no objects, e.g., "The sun is shining." Transitive verbs must have objects, e.g., "I saw Bob last night.") The ending created a new transitive verb with the meaning of "to cause the action of the intransitive verb." For example, if the ending were attached to the verb *jump*, the new verb would mean "to cause someone to jump." If it were attached to the verb *sleep*, the new verb would mean "to cause someone to sleep." (Adding to the confusion, at a later stage of English, this causative ending produced a sound change in the transitive causative verbs so that the original intransitive verbs and the new

transitive causative verbs no longer had the same vowels. This same vowel change is also responsible for many irregular nouns in English. For example: *man-men*, *tooth-teeth*, *mouse-mice*.)

Rise-raise

The intransitive verb *rise* means to "go up" or "get up." For example:

The sun **rises** in the east.

The curtain **has risen** and the play is about to begin.

We **rose** at 4:30 this morning to catch the early flight.

As you would expect, the causative verb *raise* is a transitive verb that means "to cause someone or something to rise." (*Raise* in this meaning is virtually synonymous with *lift*.) For example:

I **am raising** the window to let in a little air.

They **raised** the curtain and the play began.

If you have any questions, please **raise** your hand.

Over the years, the meaning of *raise* has broadened considerably. For example:

She **raised** three children on her own. (*raise* = bring up)

A lot of cotton **is raised** in California. (*raise* = grow)

He **raises** money for nonprofit organizations. (*raise* = get)

The intransitive verb *rise* is irregular while the causative transitive verb *raise* is regular:

	INTRANSITIVE	TRANSITIVE CAUSAL
	VERB RISE	VERB <i>RAISE</i>
Base/present tense	rise/rises	raise/raises
Past tense	rose	raised
Past participle	risen	raised

EXERCISE



Use the correct form of rise or raise in the blank. The first question is done as an example.

Whenever a judge enters a courtroom, the court clerk says, "All rise"."

- 1. The plantation owners in Virginia grew rich _____tobacco.
- 2. Musicians who work late into the night never before noon.
- 3. Our electricity rates have been _____ at about 20 percent a year.
- 4. Do you think you can _____ the money?
- 5. The captain _____ the anchor and the boat got under way.
- 6. I was born in Kansas, but _____ in California.
- 7. Congress has again voted to ______ the ceiling on the national debt.
- 8. A _____ tide lifts all boats.
- 9. Supposedly, women's skirt length _____ and falls according to the ups and downs of the stock market.
- 10. A lot of eyebrows were _____ when the congressman said that.

Sit-set

The intransitive verb *sit* means "to be seated" or "to be situated or placed." For example:

Please sit.

The students **were sitting** everywhere: on desks, on chairs, and on the windowsills.

Their house **sits** on a hill overlooking the valley.

The gallbladder **sits** on top of the liver.

Note that when we use *sit* in the second meaning of "to be situated or placed," *sit* must always be followed by an adverb of place. If this adverb is deleted, the sentence becomes ungrammatical. For example:

X Their house sits.

X The gallbladder sits.

The original meaning of the transitive verb *set* meant "to cause someone or something to sit or be placed somewhere." For example:

He **set** all of his toy animals on top of the dresser.

I **set** the vase of flowers on the table.

A ladder **had been set** under the window.

Note that the transitive verb *set* requires not only an object but also an adverb of place.

In other words, when we set something we have to set it SOMEWHERE. If the adverb of place is deleted, the sentence becomes ungrammatical. For example:

X He **set** all of his toy animals.

X I **set** the vase of flowers.

X A ladder **had been set**.

Over time, the original meaning of *set* has broadened to also mean "to arrange" or "to assign or pick." For example:

I need to **set** the table before dinner.

They **have** finally **set** the date for their wedding.

These other, newer meanings of *set* do not require an adverb of place to be grammatical.

Adding to the already substantial confusion of *sit* and *set* is the fact that *set* can be used as a noncausative, intransitive verb with the meaning of "to descend or go down." For example:

The sun rises in the east and **sets** in the west.

This new use of *set* is sufficiently similar to the meaning and grammar of *sit* that it badly undercuts the historical distinction between *sit* and *set*. As a result, the two words have become confused with each other.

Another, much less confusing use of *set* as an intransitive verb also developed: the meaning of "to harden or become fixed." For example:

The cement will **set** in about an hour.

Their attitudes are completely **set** and inflexible.

The intransitive verb *sit* is irregular. The transitive causative verb *set* is also irregular, but in a special way. *Set* is one of these odd one-syllable verbs ending in a *t* or *d* that uses the same form for the present tense, the past tense, and both participles. This group of verbs is discussed in detail Chapter 7, "Talking about past time."

	INTRANSITIVE VERB <i>SIT</i>	TRANSITIVE CAUSAL VERB <i>SET</i>
Base/present tense	sit/sits	set/sets
Past tense	sat	set
Past participle	sat	set

EXERCISE



Use the correct form of sit or set in the blank. (Ignore the use of set meaning "to descend.") The first question is done as an example.

We were all sitting around the kitchen table when the lights went out.

- 1. Please _____ wherever you can find a seat.
- 2. I _____ my keys on the table in the hall so I can always find them.
- 3. No one wants to _____ next to the door because there is a terrible draft.
- 4. The dates have not been _____ in stone.
- 5. "I'm _____ on top of the world."
- 6. The fort _____ in a narrow valley where it commands the only road.
- 7. The waiter _____ the coffee on the table, spilling about half of it.
- 8. The judge came into the courtroom, his face _____ in an angry frown.
- 9. Everyone was _____ under a big oak tree where there was some shade.
- 10. Has the agenda been _____?

Lie-lay

This is the most difficult pair of causative verbs to use because of a historical accident: the past tense of the irregular intransitive verb *lie* happens to be *lay*, which is also the present-tense form of the regular transitive verb *lay*. For example:

Lie: An old dog **lay** on the porch. (past tense)

Lay: The dogs always **lay** their heads on my lap. (present

tense)

Understandably, the similarity of these two forms has led to a lot of confusion about which verb is which.

The intransitive verb *lie* originally meant "to be in a horizontal position." For example:

I had to **lie** down for a moment.

The man **lay** facedown on the grass.

The book **lay** open on the table.

Over time this meaning has broadened to mean "to be placed." For example:

From the observation tower the entire city **lay** before us.

Their property **lies** to the north of us.

As we would expect, the transitive causative verb *lay* means "to cause to lie"—that is, "to place" or "to spread out." For example:

He **laid** his cards on the table.

The movers will **lay** the rugs for us.

Lay is also used metaphorically. For example:

They **laid** a trap for us.

They **laid** great stress on employees' being on time.

In casual conversation, there is a tendency to (incorrectly) use *lay* in place of *lie*. For example:

X He just **lays** around the house all day.

Needless to say, this use of *lay* is completely out of place in formal language.

If you have trouble with *lie* and *lay*, it might be worthwhile to memorize the following sentence:

We **lie** around, but we **lay** something down.

The intransitive verb *lie* is irregular. The transitive causative verb *lay* is regular.

	INTRANSITIVE VERB <i>LIE</i>	TRANSITIVE CAUSAL VERB <i>LAY</i>
Base/present tense Past tense Past participle Present participle	lay lain	lay / lays laid laid laying

EXERCISE



Use the correct form of lie or lay in the blank. The first question is done as an example.

We *laid* tiles in the bathroom floor.

- 1. Just _____ back and enjoy the flight.
- 2. The old house had _____ in ruins for years.

3. She down.	her hand on the dog to calm him
4. The foundation for the around 1880.	e church had been
5. Fortunately, his walle had left.	t was right where he
When the exam is ov their pencils down.	er, everyone must
7. The little town	deep in the valley.
8. The best astray.	plans of mice and men often go
9. He	back and closed his eyes.
10. We have been	around far too long.

More modern causative verbs

Modern English has a number of verbs that act as causatives. Most of these verbs require an object plus an infinitive. For example:

The storm caused the roof on the barn to collapse.			
		object	infinitive
I asked the waiter to get us an outside table.			
	object	infinitive	
We got the committee to change the next meeting date			
	object	infi	nitive

However, two of the more important causative verbs, *make* and *have*, do not take an infinitive. Instead these two verbs require a base-form verb (base-form verbs are sometimes called **bare infinitives**). For example:

I made the kids clean up their rooms.

object base form

We had the contractor replace the leaking window in our bedroom.

object base form

The fact that *make* and *have* take a base-form verb instead of the more common infinitives means that nonnative speakers often mistakenly use these two causative verbs with infinitives. For example:

X I **made** the kids to clean up their rooms.

object

infinitive

X We had the contractor to replace the leaking window in our bedroom. object infinitive

EXERCISE



Select the correct form by underlining either the infinitive or the base-form verb from the options inside the parentheses. The first question is done as an example.

The directions **require** us (<u>to reboot</u> / reboot) the computer.

- 1. We **asked** the people at the next table (to turn / turn) off their cell phones.
- 2. They **directed** us (to take / take) the left path back to the village.
- 3. The approaching deadline **made** all of us (to hurry / hurry) faster than was safe.
- 4. I always need to **remind** the children (to brush / brush) their teeth.

- 5. Please **have** him (to return / return) my call as soon as possible.
- 6. Everyone wanted Mary (to reject / reject) their offer.
- 7. **Make** them (to be / be) quiet!
- 8. The blinding light from the setting sun **forced** us (to pull / pull) off the road.
- 9. I had the gardener (to trim / trim) all of the hedges.
- 10. You can't make me (to do / do) it!



The passive

This chapter examines (1) how the *be* passive is formed, (2) the reasons for deleting the agent, and (3) the *get* passive.

How the be passive is formed

The passive is certainly the most complicated of all verb constructions in English. Chapter 5, "Verb forms and tenses," gives the basic rule that governs the formation of all the complex tense constructions in English. Complex constructions consist of two components: a specific helping verb followed by specific verb-tense form. The passive is no exception. In its most common form, the passive consists of these two components: some form of the helping verb be + a verb in the past participle form.

The story was read by the whole class.

be + past participle

Lunch will be provided.

be + past participle

The money **had been kept** in a locked safe.

be + past participle

The children **are being watched** by a neighbor.

be + past participle

Note that in the last example above there are two uses of the verb *be*: the first is for the progressive, the second is for the passive.

The signature of the passive is *be* (in some form) + a past participle. Any other use of *be* or of past participles does not constitute the passive. For example, the following sentence uses *be* as a helping verb, but it is not a passive because the *be* verb is not followed by a past participle:

They **were eating** dinner when we got there.

The following sentence contains a past participle, but it is not a passive because the helping verb is not some form of *be*:

They **had** already **eaten** dinner when we got there.

EXERCISE



The following sentences contain a number of verb constructions in bold. If the verb construction is passive, write "passive" above the verb. If it is not passive, explain what element is missing. The first question is done as an example.

The players **had** finally **united** as a solid team.

be as a helping verb is missing

- 1. The kids were busy helping the neighbors pick tomatoes.
- 2. The initial proposal **had** originally **been met** with a lot of resistance.

3. The ghost of the lost hunter has never appeared again.
4. The presentation will be continued after lunch.
5. They have apparently learned nothing from their experience.
6. The dogs should have been taken to the vet this afternoon.
7. We are making them a very attractive offer.
8. Some of the paperwork must have been lost along the way.
9. Many students are carrying far too many credits.
10. His story will never be believed.

Passives are unique in that they are actually derived from another construction. Thus there is a special paraphrase relationship between every passive sentence and its active counterpart. Sentences that are in the passive are said to be in the **passive voice**. Sentences that are not passive are said to be in the **active voice** (a term that is rarely used except in discussing the passive). Every passive sentence has been derived from a corresponding active sentence by a special set of rules. Here is an example:

Active

Anne **wrote** the final report of the committee.

The final report of the committee **was written** by Anne.

There are three changes from the active sentence to its passive paraphrase, which we can imagine taking place in the following three-step process:

- **1.** The original subject of the active sentence (*Anne*) is turned into the object of a *by* prepositional phrase and moved to the end of the sentence.
- **2.** The original object of the active sentence (*the final report of the committee*) moves forward to fill the now empty subject slot.
- **3.** The helping verb *be* is inserted in front of the main verb in whatever tense the original main verb was in, and the main verb is changed into a past participle. In this example, the verb *be* is used in the past tense *was* and the main verb is used in the past participle form *written*.

The tense of the active sentence is always retained in the passive paraphrase. If the active is in the present tense, the passive must also be in the present tense. If the active is in the past tense, the passive must also be in the past tense. For example, in the following example, the tense of the original active sentence is kept in the passive paraphrase:

Active Anne always <u>writes</u> the final report of the committee.

present tense

Passive The final report of the committee is always written by Anne.

The passive verb must agree with the new subject, not the original one. For example, if the above example had the original object in the plural, the passive would change to plural to agree with the new subject:

The final reports of the committee **are** always written by Anne. present tense past participle

If the active sentence has one or more helping verbs, the *be* of the passive is inserted right in front of the main verb (always the right-most verb). The form of the inserted *be* always takes on the tense form of the original main verb. (The main verb, of course, has to change to the past participle form.)

Here are some more examples of this process.

The active contains a modal verb:

Active

We should mail the letter as soon as possible.

past tense base form

Passive

The letter should be mailed as soon as possible.

past base past

tense form participle

The active contains a perfect tense:

Active Someone **had written** a letter of complaint.

past tense past participle

Passive A letter of complaint had been written by someone.

past past past tense part part

The active contains a progressive tense:

Active The engineers were testing the machine.

past tense present part

Passive The machines were being tested by the engineers.

past pres past tense part part

EXERCISE



Change the following active sentences into their passive equivalents. Label all the verb forms in the passive sentences. The first question has been done as an example.

We **had** already **paid** the phone bill.

past past part

The phone bill had already been paid

past

past past

part part

They <u>will require</u> an answer immediately. pres base form
2. The kids are choosing a new pet.
pres pres part
3. They have entered the data in the wrong column.
pres past part
4. The police should have investigated the accident.
past base past form part
5. They have made a new offer. pres past part
6. They <u>are losing</u> too much time. pres past part
7. They could have postponed the meeting.
past base past form part
8. I <u>will</u> not <u>be</u> <u>using</u> the car tomorrow.
pres base pres form past

```
9. Their lawyers might have filed a new motion.

past base past form part

10. They should have taken the train.

past base past form part
```

How does the passive paraphrase differ from the original active form? There is no real difference in meaning: the new passive sentence still means the same thing as the original active sentence. What has changed is the focus. The passive paraphrase shifts the focus of attention away from the doer of the action (the original subject) to what was done (the original object). For example, let's look again at our original example of active and passive sentences:

Active
Anne wrote the final report
of the committee.

Passive
The final report of the
committee was written by
Anne.

The active sentence focuses on what Anne did. The passive sentence focuses on the final report of the committee. One problem in talking about the meaning of active and passive sentences is that the term **subject** is confusing. Anne is the grammatical subject of the active sentence but not of the passive sentence. The grammatical subject of the passive sentence is the noun phrase *the final report of the committee* even though Anne is still the semantic subject of the sentence, that is, the doer of the action.

Reasons for deleting the agent

We need to introduce a term that may be new to you: **agent**. The agent always plays the role of doer of the action of the sentence. In an active sentence, the grammatical subject is also the agent. But in a passive sentence, the grammatical subject is not the agent.

Since the whole point of using the passive is to shift focus away from the agent and focus instead on what was done, why do we even want to keep the agent in the passive sentence? The answer is that most of the time we do not keep the agent. Studies of written English have shown that the agent is deleted from passive sentences about 85 percent of the time.

The main reason the agent is deleted is that the agent is usually one of the following: (1) unknown or unknowable, (2) an impersonal entity or institution, (3) universal or highly generalized, or (4) embarrassing or awkward to reveal. Here are some examples:

1. unknown or unknowable agent:

My bike **was stolen** last night. Most diamonds **are mined** in Africa.

2. impersonal entity or institution:

Our flight **was** just **canceled**. She **was promoted** to regional manager recently.

3. universal or highly generalized agent:

World War I **has been** largely **forgotten.** Mass transit **should be** more widely **used.**

4. agent withheld because embarrassing or awkward:

Mistakes **were made**. We **were given** some bad advice.

EXERCISE



All of the following sentences are passives whose agents have been deleted. Select which of the following four options best characterizes the reason for dropping the agent: (1) unknown or unknowable agent, (2) impersonal entity or institution, (3) universal or highly generalized agent, or (4) agent withheld because embarrassing or awkward. The first question is done as an example.

Daccive	Chair	Id ha	DODIOVC
L aggives	SHUU	IU NC	avoided.

(3) universal or highly generalized agent	
1. New guidelines have been issued .	

2.	My new	cell	phone	was	made	in	China.
- :		OOII	Pilolio		mad		Oima.

- 3. Your son has been sent to the principal's office.
- 4. The word *judgment* is often misspelled.
- 5. The walls had been covered in graffiti.
- 6. We were always told not to talk to strangers.
- 7. I'm sorry, but your credit card application has been rejected.
- 8. Thrift **is** more often **praised** than practiced.

9. The airport has been closed.

10. The movie was filmed on location in Paris.

One of the most common pieces of advice given to professional or technical writers is to avoid the passive unless there is a compelling reason to use it. Often the passive, especially in any kind of formal writing, is overused, making the writing pompous and lifeless—like the worst kind of bureaucratic writing. Good writers use the passive form of a sentence when there is a reason for it. A common reason for using the passive is to focus on and expand the object portion of the underlying active sentence rather than the agent. For example, see how Thomas Jefferson used the passive in the following excerpt from the Declaration of Independence, one of the most important documents in American history:

We hold these truths to be self-evident, that all men **are created** equal, that they **are endowed** by their Creator with certain unalienable Rights.

Jefferson could have used the active rather than the passive:

We hold these truths to be self-evident, that the Creator **created** all men equal, that He **endowed** them with certain unalienable Rights.

Clearly, Jefferson wanted *all men* to be the focus of the sentence rather than the agent *the Creator*. He thus shifted the sentence into its passive form.

A good writing practice is to test a passive against its active form to see which one works best. Unless there is a good reason to prefer the passive, we should consider rephrasing the sentence in its active form. To do this, we need to be able to consciously convert a passive to its active form. Here is an example:

Passive

The proposal **was rejected** by a slim majority.

Whether the active or passive is more appropriate depends entirely on the context and what the writer's intentions are. But consciously looking at both forms ensures that we will not use an inappropriate passive just because we did not consider the alternative active form.

Creating the active form is a two-step process:

- **1.** Switch the two noun phrases: move the agent into the subject position and move the subject of the passive to an object position (deleting the preposition *by*).
- **2.** Change the form of the main verb to whatever tense the helping verb *be* is in and then delete the *be*.

Here is how we might convert the passive example above into its underlying active structure:

Passive

The proposal **was rejected** by a slim majority.

1. Switch noun phrases and delete *by*:

<u>The proposal</u> was rejected <u>by a slim majority</u>. ⇒ A slim majority was rejected the proposal

2. Change the main verb to the same tense as *be* and then delete *be*:

A slim majority was rejected the proposal ⇒ A slim majority rejected the proposal

Here is a second example with a more complicated verb:

Passive

The boat **might have been stranded** by the low tide.

1. Switch noun phrases and delete *by*:

The boat **might have been stranded** by the low tide. ⇒ The low tide **might have been stranded** the boat.

2. Change the main verb to the same tense as *be* and then delete *be*:

The low tide **might have been stranded** the boat. ⇒ The low tide **might have stranded** the boat.

Note that none of the verbs in front of the passive helping verb *be* is affected by the change to the active.

EXERCISE



Convert the following passive sentences to their active form. The first question is done as an example.

Our lost kitten was soon returned by some neighbors.

Some neighbors soon returned our lost kitten.

- 1. Several alternative treatments **were offered** by the doctor.
- 2. The tomatoes **had been grown** in our garden by the children.
- 3. The oath of office was being administered by the Chief Justice.
- 4. A valuable lesson had been learned by everyone.

5.	The police should have been alerted by the people in the neighborhood.
6.	The tumor was first identified by an MRI scan.
7.	The company was being bought out by a large corporation.
8.	The accident would have been covered by the local paper.
9.	Fortunately, the crew was rescued by the Coast Guard.
10.	The door had been forced open by someone during the night.

Get passives

There is a second form of passive voice that uses *get* rather than *be* as the passive helping verb. The basic rule for the passive that the helping verb must be followed by a past participle still holds. Here are some examples with both the *get* passive and the *be* passive:

get passive: The cats **got fed** this

morning.

be passive: The cats **were fed** this

morning.

get passive: They lost because they **got**

outsmarted.

be passive: They lost because they **were**

outsmarted.

get passive: Theo **got selected** for the

program.

be passive: Theo was selected for the

program.

Even though *get* is used as a passive helping verb, *get* cannot be used to form questions and negatives in the same way that *be* can. For example:

get passive: The cats **got fed** this

morning.

Question: **Did** the cats **get fed** this

morning?

Negative: The cats **didn't get fed** this

morning.

be passive: The cats **were fed** this

morning.

Question: **Were** the cats **fed** this

morning?

Negative: The cats **weren't fed** this

morning.

The difference between the *be* passive and the *get* passive is that *be* is a helping verb that can form questions and negatives without any additional verb. However, *get* is not a helping verb so it requires the addition of the helping verb *be* to form questions and negatives.

While the *get* and *be* passives are interchangeable in some cases, there are many cases in which they cannot be interchanged. The biggest difference is in degree of formality. *Get* passives are primarily used in casual, spoken language and are rarely used in formal writing. For example, it would be unimaginable to find this in a book or article:

X Abraham Lincoln **got assassinated** in 1865.

Instead, we would find the *be* passive:

Abraham Lincoln was assassinated in 1865.

Get passives have idiosyncratic uses and restrictions, probably a result of their highly colloquial, even slangy nature. For example, a study of *get* passives found that 95 percent of the time, the passive was used without the agent *by* phrase.

Get passives are most likely to be used with dynamic verbs, verbs that have a strong sense of action or decisive activity. For example:

He **got injured** playing football.

I **got caught** in a traffic jam on the way to work.

She **got assigned** to a new project.

Get passives are not used much with nondynamic verbs, verbs that do not express action. If they are used with nondynamic verbs, the resulting passives are often ungrammatical. For example:

X John **hasn't gotten** seen for weeks.

X The accident **got photographed** right after it happened.

X The noise **got heard** everywhere in the building.

The same sentences are completely grammatical if the *be* passive is used instead of the *get* passive:

John wasn't seen for weeks.

The accident **was photographed** right after it happened.

The noise **was heard** everywhere in the building.

EXER	CISE
------	------



Each of the following sentences contains a be passive in bold. Replace the be passive with the corresponding get passive UNLESS the get passive is used with a nondynamic verb. In that case, write "ungrammatical." The first two questions are done as examples.

We all were badly bitten by mosquitoes.


We all got badly bitten by mosquitoes.

The party was enjoyed by everyone.

ungrammatical

- 1. I was selected to give the introduction.
- 2. Last year's mistakes were avoided this year.
- 3. All of us were sunburned on our camping trip.
- 4. They were pulled out of the ditch by a tow truck.
- 5. They were permitted to park on the lawn this year.
- 6. Were all of the items sold?
- 7. Their efforts were greatly appreciated.

8. Wasn't the	ir e-mail answered ?	
9. Was she h ı	urt in the accident?	
10. The queen	was not amused.	



Diagnostic exercises 3

These exercises cover the main topics in chapters 11–15; the answers to all questions are given at the end of the exercises. Use any wrong answers to identify topics that you need to pay special attention to.

1

Chapter 11 The structure of adjective clauses

Adjective clauses (also known as relative clauses) modify the nouns that they directly follow. Adjective clauses have a distinctive internal structure: they begin with a relative pronoun that refers back to the noun being modified. For example, in the sentence

The class that I missed ended up being cancelled,

the entire relative clause *that I missed* modifies the noun *the class*. The relative clause begins with the relative pronoun *that*. The relative pronoun *that* refers back to the noun *class*.

As in the example above, underline the entire adjective clause and identify the relative pronoun that begins the adjective clause.

- **1.** We heard about the accident that just happened on Route 12.
- **2.** Eventually the debts that had been growing over the years forced the company into bankruptcy.
- **3.** One of the professors whom I had in college just wrote a best-selling textbook.
- **4.** The school where I went as an undergraduate is getting to have quite a reputation.
- **5.** The fire department is investigating a person whom several people saw running away from the building just before the first broke out.

6. We need to check all the references that the candidate gave us.

2

Chapter 12 Restrictive and nonrestrictive adjective clauses

Restrictive adjective clauses limit and define the nouns that they modify. Nonrestrictive adjective clauses give additional but non-defining information about the nouns they modify.

Underline the adjective clauses in the following sentences and then identify them as "restrictive" or "nonrestrictive."

11(11	ly them as restrictive of nonrestrictive.
1.	The train that you need to take is on Track 3.
2.	Our final offer which we just made yesterday looks like it will be accepted.
3.	Call the plumber whom we normally use.
4.	The company that won the bid wants to review the terms of the contract.
5.	Is Aunt Sue's old sofa which she has had in the attic for years worth restoring?
6.	Do you know where the food that was left over from dinner last night was put?

Chapter 13 Gerunds

Gerunds are present participles (forms ending in *-ing*) that are used as nouns. We will use the term "gerund" broadly to refer to the gerund together with all the gerund's modifiers and complements, for example

<u>Getting enough sleep every night</u> is really important.

Underline the gerunds (the whole thing) in the following sentences.

- **1.** Borrowing more than I could repay was a recipe for disaster.
- **2.** Sitting in the sun is the highlight of my cat's day.
- **3.** I am worried about getting to work on time when it is snowing.
- **4.** Reducing your intake of salt can really help with lowering your blood pressure.
- **5.** Tom gets into a lot of trouble by putting things off until the last minute.
- **6.** I really look forward to going back to school this fall.

4

Chapter 14 Infinitives

Infinitives are the dictionary forms of verbs proceeded by *to*. As we did with gerunds, we will use the term "infinitive" broadly refer to the infinitive together with all the infinitive's modifiers and complements. The following sentence contains an underlined infinitive:

I have to get to the office by 7:30 tomorrow.

Underline the infinitives in the following sentences.

- **1.** To persist in such a risky undertaking seems irresponsible.
- **2.** Do we really want to take such a big risk?

- **3.** The first goal of the peace talks is to stop the fighting along the boarder.
- **4.** I always forget to turn off the light in the garage.
- **5.** To pass the bar exam on the first try is quite remarkable thing to do.
- **6.** Our immediate concern is to stay competitive in today's competitive economy.

5

Chapter 15 Noun clauses

Noun clauses are dependent clauses (subordinate clauses) that function as nouns, for example:

Everyone knows that the final exam in this course will be really difficult.

Underline the noun clauses in the following sentences.

- **1.** We must decide who will introduce the speaker.
- **2.** Where you stand depends on where you sit.
- **3.** We never found out what happened to the leftover pizza.
- **4.** When the clerk told us how much it would cost, we said that we would buy it.
- **5.** Whatever they decide will be OK with us.
- **6.** I don't know what we should do about what happened.

Diagnostic answer key 3

Chapter 11 The structure of adjective clauses

1. We heard about the accident that just happened on Route 12.

- **2.** Eventually the debts <u>that had been growing over the years</u> forced the company into bankruptcy.
- **3.** One of the professors <u>whom I had in college</u> just wrote a best-selling textbook.
- **4.** The school <u>where I went as an undergraduate</u> is getting to have quite a reputation.
- **5.** The fire department is investigating a person whom several people saw running away from the building just before the first broke out.
- **6.** We need to check all the references that the candidate gave us.

Chapter 12 Restrictive and nonrestrictive adjective clauses

- **1.** The train <u>that you need to take</u> is on Track 3. *restrictive*
- **2.** Our final offer <u>which we just made yesterday</u> looks like it will be accepted. *nonrestrictive*
- **3.** Call the plumber <u>whom we normally use</u>. *restrictive*
- **4.** The company <u>that won the bid</u> wants to review the terms of the contract. *restrictive*
- **5.** Is Aunt Sue's old sofa <u>which she has had in the attic for years</u> worth restoring?

 **nonrestrictive*
- **6.** Do you know where the food <u>that was left over from dinner last night</u> was put? *restrictive*

Chapter 13 Gerunds

1. <u>Borrowing more than I could repay</u> was a recipe for disaster.

- **2.** <u>Sitting in the sun</u> is the highlight of my cat's day.
- **3.** I am worried about <u>getting to work on time when it is snowing</u>.
- **4.** <u>Reducing your intake of salt</u> can really help with <u>lowering your blood</u> <u>pressure</u>.
- **5.** Tom gets into a lot of trouble by <u>putting things off until the last</u> minute.
- **6.** I really look forward to going back to school this fall.

Chapter 14 Infinitives

- **1.** <u>To persist in such a risky undertaking</u> seems irresponsible.
- **2.** Do we really want to take such a big risk?
- **3.** The first goal of the peace talks is to stop the fighting along the boarder.
- **4.** I always forget to turn off the light in the garage.
- **5.** <u>To pass the bar exam on the first try</u> is quite remarkable thing <u>to do.</u>
- **6.** Our immediate concern is <u>to stay competitive</u> in <u>today's competitive</u> <u>economy.</u>

Chapter 15 Noun clauses

- **1.** We must decide who will introduce the speaker.
- **2.** Where you stand depends on where you sit.
- **3.** We never found out <u>what happened to the leftover pi</u>zza.
- **4.** When the clerk told us <u>how much it would cost</u>, we said <u>that we would buy it</u>.
- **5.** Whatever they decide will be OK with us.
- **6.** I don't know what we should do about what happened. (note: what happened is a noun clause inside a larger noun clause)



The structure of adjective clauses

In this chapter we will examine how adjective clauses are constructed. In particular, we will examine (1) the internal structure of adjective clauses, (2) creating and moving relative pronouns, (3) deleting relative pronouns, and (4) moving objects of prepositions.

Adjective clauses function in two different ways depending on whether or not they restrict the meaning of the nouns they modify. This distinction between **restrictive** and **nonrestrictive adjective clauses** is discussed in detail in the next chapter. In this chapter, however, we will ignore the distinction between restrictive and nonrestrictive clauses because both types are constructed the same way. All of the examples in this chapter will be of restrictive adjective clauses.

The internal structure of adjective clauses

Adjective causes have a distinct internal structure: they must begin with a **relative pronoun**. For this reason, adjective clauses are often called **relative clauses**. In the following examples, the adjective clauses are underlined and the relative pronouns are in bold.

I need the book **that** is on the shelf behind you.

The young man **who** answered the door is her cousin.

Relative pronouns have no independent meaning of their own, but instead take their meaning from the nouns in the main sentence that the adjective clauses modify. These nouns are called the **antecedents** of the relative pronouns. In the first example, the antecedent of *that* is *book*. In the second example, the antecedent of *who* is *man*.

Normally adjective clauses immediate follow their antecedents. Sometimes, though, antecedents can be followed by short modifiers that separate them from the relative pronouns that begin the adjective clauses. For example:

I met a man at work who says he knows you.

Obviously the antecedent of *who* is *man*, not the nearest noun *work*. Separating adjective clauses from their antecedents is legitimate as long as they are still close together and it is perfectly clear which noun is the antecedent of the relative pronoun.

There are several different relative pronouns. Which pronoun we use is determined by the nature of the antecedent. The following chart summarizes the relative pronouns that go with each type of antecedent:

ANTECEDENT	RELATIVE PRONOUN
Human	who, whom, whose (see note)
Nonhuman	that (we will ignore which for
	the moment)
Spatial noun	where
Temporal noun	when

Note: In conversation, *that* is used to refer to human antecedents about 30 to 40 percent of the time. We will ignore this informal usage in this presentation.

Here is an example of each type of antecedent:

Human

I like teachers **who** stick to

their lesson plans.

Nonhuman Did you get the e-mail **that** I

sent you?

Spatial noun I left my glasses in the room

where we met this

afternoon.

Temporal noun It was a period when the

whole world was at war.

EXERCISE

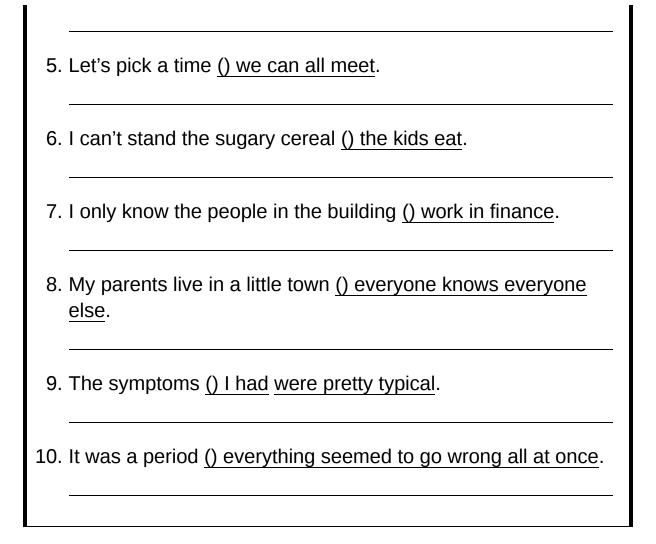


In the following sentences, the adjective clauses have been underlined, but the spaces for the relative pronouns have been left blank. Determine which relative pronoun should be used and write it in the blank space. In this exercise we will only use who for human antecedents (i.e., you won't need whom and whose). The first question is done as an example.

Take the first right turn () you come to.

Take the first right turn (that) you come to.

- 1. Use the desk () is next to the window for now.
- 2. I finally got the mosquito () had bothered me all night.
- 3. We searched for a place () we could cross the river.
- 4. I wanted you to meet the people () were so helpful during the power outage.



Relative pronouns are the link between the adjective clause and the noun in the main sentence that the adjective clause modifies (the relative pronoun's antecedent). As we have seen, the antecedent determines both the meaning of the relative pronoun and which relative pronoun is used.

However, INSIDE the adjective clause, the relative pronoun plays a normal pronoun role that has nothing to do anything outside the adjective clause. Inside its adjective clause, the relative pronoun is like any other pronoun: it can be the subject of its clause; it can be an object of the verb; it can be the object of a preposition; or it can be a possessive pronoun that modifies a noun. It can also be used in an adverbial prepositional phrase where it expresses spatial or temporal meaning. Here are some examples

with both human and nonhuman pronouns. The relative pronoun is in bold and the entire adjective clause is underlined.

Subject He is a friend who is always

willing to help.

We finally found the key $\underline{\text{that}}$

unlocks the old cedar

chest.

Object He is a friend whom I have

known for years.

We finally found the key **that**

I thought I had lost.

Object of Preposition The singer whom we told

you about is going to be on

TV tonight.

We bought the first house

that we looked at.

Possessive He is a person whose word

no one would doubt.

Nonhuman antecedents The bus **whose** wheel fell off

was on the side of the road.

Spatial We found a hotel where we

could all stay.

Temporal It was a time when their

business was just getting

started.

EXERCISE



clauses below: subject, object, object of preposition, possessive, spatial, or temporal. The first question is done as an example. We located the person whose truck had been blocking our <u>driveway</u>. Possessive 1. I didn't know the person whom they were discussing. 2. We talked to some of the other parents whose children go to the same school as ours. 3. Some of the tests **that** were done earlier need to be redone. 4. We went to a restaurant where they serve Middle Eastern food. 5. The farmhouse that my grandparents used to live in was finally torn down last year. 6. We were able to refinance the mortgage that we have on our house. 7. I couldn't remember the name of the person who first told me that. 8. Find someone whose cell phone can get a signal.

Identify which of the following six roles the relative pronouns play in the adjective

- 9. The mall **that** we went to is way over on the other side of town.
- 10. I had to return the CD <u>that I just bought</u> because it was defective.

Creating and moving relative pronouns

One of the distinctive characteristics of adjective clauses is that they begin with relative pronouns. When the relative pronoun plays the role of subject in its own clause, the relative pronoun is automatically at the beginning of the adjective clause. But how do all the other nonsubject relative pronouns get to the beginning of the adjective clause? Answer: we must move all nonsubject relative pronouns to the beginning of the adjective clause. We will now look at this complex process in more detail.

All adjective clauses start out as statements that use the antecedent noun in some role within the adjective clause. (The antecedent must be in the underlying adjective clause or else the adjective clause would not be a statement about the antecedent.)

In all the examples below, we will put the underlying adjective clause in parentheses to remind us that this underlying clause must be converted to an actual relative clause. The repeated antecedent noun is in bold.

The process of converting the underlying adjective clause to an actual adjective clause takes two steps:

- **1.** Replace the antecedent with the appropriate relative pronoun.
- **2.** Move the relative pronoun to the first position in the adjective clause.

The first step has to factor in two totally independent pieces of information: first, the nature of the antecedent noun itself (i.e., we have to decide whether the antecedent noun is **human**, **nonhuman**, **spatial**, or **temporal**), and second, the role of the antecedent noun inside the adjective clause (i.e., we have to decide whether the antecedent noun is acting as **the object of a verb**, **the object of a preposition**, **a possessive noun**, **a spatial noun**, or **a temporal noun**). These two pieces of information are represented in the following table:

	OBJ OF VERB	OBJ OF PREP	POSSESSIVE SPATIAL TEMPORA	<u>L</u>
Human	whom	whom	whose	
Nonhuman	that	that		
Spacial			where	
Temporal			when	

The second step is to move the relative pronoun to the first position inside the adjective clause. Here is an example that uses a nonhuman antecedent noun as the object of the verb:

Underlying sentence They own some property (they want to sell **the property**).

The first step is to replace the antecedent noun with the appropriate relative pronoun:

that

They own some property (they want to sell the property).

The second step is to move the relative pronoun to the first position inside the adjective clause:

They own some property **that** they want to sell.

Here is a second example, but this time the antecedent noun is human:

I met the teacher (you liked the teacher so much).

whom

- Step 1 I met the teacher (you liked the teacher so much).
- Step 2 I met the teacher **whom** you liked so much.

Here are examples of antecedent nouns playing each of the remaining roles:

Object of a preposition

I got the iPod (I was telling you about **the iPod**).

that

- Step 1 I got the iPod (I was telling you about **the iPod**).
- Step 2 I got the iPod **that** I was telling you about.

Possessive

I called up the man (I found the man's dog).

whose

- Step 1 I called up the man (I found the man's dog).
- Step 2 I called up the man whose dog I found.

Notice that when we move a possessive pronoun, we must also move the noun that the possessive modifies. In the example above, "whose dog" moves as a single unit.

Spatial

I know the building (he works in the building).

where

*Step 1*I know the building (he works **in the building**).

Step 2 I know the building **where** he works.

Temporal

Six P.M. was the time (we had agreed to meet at the time).

when

- Step 1 Six P.M. was the time (we had agreed to meet **at the time**).
- Step 2 Six P.M. was the time **when** we had agreed to meet.

Note: The adverbial relative pronouns *where* and *when* replace the entire adverbial prepositional phrase.

EXERCISE



Use the two-step process to form an adjective clause from the underlying sentences. The first question is done as an example.

We took the road (the guide book recommended the road).

We took the road that the guide book recommended .

- 1. We learned that from the students (we met **the students** on the campus tour).
- 2. The police were searching the area (the campers had last been seen **in that area**).

3.	I remember the day (she was born on the day).		
4.	He is a person (one could always turn to the person).		
5.	I will introduce you to the teacher (you will be taking the teacher's class).		
6.	Two thousand three was the year (they were married in that year).		
7.	Do you know the place (they are planning to meet in the place)?		
8.	Unfortunately, he is a man (no one can depend on the man).		
9.	She is the author (we are reading the author's book in my literature class).		
10.	They visited Sutter's Mill (gold was first discovered in California at Sutter's Mill).		

Deleting relative pronouns

Two roles that antecedent nouns play inside relative clauses have more than one way of being realized as relative clauses: the objects of verbs and the objects of prepositions. By far the most important of these are antecedent nouns that play the role of objects of verbs. For relative pronouns that do NOT play the role of subject, there is a third optional step: delete the relative pronoun. Here are two examples, one with a human noun and one with a nonhuman noun:

I called the people (they had selected **the people**).

	whom
Step 1	I called the people (they had selected the people).
Step 2	I called the people whom they had selected.
	\varnothing
Step 3 (optional)	I called the people whom they had selected.

Note: We will use the null symbol \emptyset to represent an element that has been deleted from the sentence.

We saw the movie (you recommended the movie).

	that
Step 1	We saw the movie (you recommended the movie).
Step 2	We saw the movie that you recommended.
	Ø
Step 3 (optional)	We saw the movie that you recommended.

Here are some more examples of deleted relative pronouns playing nonsubject roles:

Object of a preposition

The issue <u>that</u> they had been arguing about has been resolved.

Spatial

Do you know a place where we can get a cup of coffee?

Temporal

I can remember a time when we would have stayed up late for it.

We cannot delete possessive relatives because we would be left with an ungrammatical fragment of a noun phrase:

X I called up the man whose dog I found.

This option of deleting nonsubject relative pronouns is commonly used. In fact, in conversation, the relative pronoun is omitted about 25 percent of the time according to a major study.

When the relative pronoun is deleted from the beginning of an adjective clause, the truncated relative clause is much more difficult to recognize for the obvious reason that the relative pronoun, the flag word that normally signals the beginning of the relative clause, is no longer there.

EXERCISE



All of the following sentences contain an unidentified adjective clause with a deleted relative pronoun. Underline the adjective clause and confirm your answer by restoring the appropriate relative pronoun at the beginning of the adjective clause. The first question is done as an example.


I answered the only question <u>I got</u>.

I answered the only question that I got.

Ι.	we really	like the c	olor you	painted	tue iivin	g room.
					_	

2. The children we saw must belong to the couple next door.

3.	The time we were supposed to meet will not work after all.
4.	The food they serve in the cafeteria would choke a goat.
5.	Everyone hopes that the place we want to meet is still available.
6.	We talked to the young couple you told us about.
7.	The defense challenged the evidence the prosecution presented at the trial.
8.	They were happy to accept the offer we had agreed on.
9.	The dean congratulated the seniors the department chairs had nominated.
10.	We ended up buying the place the real estate agent had taken us.



Moving objects of prepositions

The second area in which there is an option in how relative pronouns are treated is when antecedent nouns play the role of object of a preposition. Let us take as an example the following underlying sentence:

We met the new senator (so much has been written about **the new senator**).

Step 1 is the same:

whom

We met the new senator (so much has been written about **the new senator**).

Step 2 has an option. We can move the relative pronoun to the first position of the adjective clause as we have done before, producing

We met the new senator whom so much has been written about.

Or we can move BOTH the pronoun AND the preposition that controls the pronoun, producing this alternative form of the adjective clause:

We met the new senator **about whom** so much has been written.

Both of these alternatives are fully grammatical. However, there is substantial difference between practices in spoken language and formal written language. When we are speaking (except for the most formal, almost ceremonial occasions) we would move the relative pronoun by itself. In formal written language, many writers would move both the preposition and the relative pronoun. This choice reflects a traditional (if somewhat old-fashioned) reluctance to end sentences with prepositions.

With nonhuman antecedents the alternative of moving the preposition is a little more complicated because we have to use the relative pronoun *which* in step 1 instead of the usual relative pronoun *that*. For example:

We rented the movie (we heard so much about **the movie**).

which

- Step 1 We rented the movie (we heard so much about the movie).
- Step 2 We rented the movie **about which** we heard so much.

If we move the preposition, we no longer have the option of deleting the relative pronoun:

X We rented the movie about which we heard so much.

EXERCISE



Turn the following underlying sentences into two different forms of adjective clauses, the first where the relative pronoun has moved by itself and the second where the relative pronoun and the preposition move together. The first question is done as an example.

The new conductor (we just learned about **the new conductor**) is from Germany.

The new conductor <u>whom we just learned about</u> is from Germany.

The new conductor <u>about whom we just learned</u> is from Germany.

1. The gate (we had driven earlier through **the gate**) was closed by the police.

2.	The story (we reported on the story national news.	last night) has become
3.	The people (we made friends with tl over for dinner.	ne people) invited us
4.	We made an offer on the apartment apartment yesterday).	(we looked at the
5.	We finally resolved the issues (we he issues for some time).	ad been fighting about
6.	We had to reconsider the items (we items).	had not budgeted for the
7.	He was finally given the reward (he reward).	was entitled to the
8.	I brought up the issues (we had talk before).	ed about the issues

9.	We went back to the doctor (we had previously consulted with the doctor).
10.	We bought the house (my parents had lived in the house).



Restrictive and nonrestrictive adjective clauses

This chapter deals with two topics: (1) the differences in meaning between restrictive and nonrestrictive adjective clauses, and (2) the reduction of adjective clauses to participial phrases.

The differences in meaning between restrictive and nonrestrictive adjective clauses

Adjective clauses play two very different roles. One role, called **restrictive**, significantly affects the meaning of the noun it modifies by limiting or narrowing the meaning of that noun. (All of the examples that we examined in the previous chapter, "The structure of adjective clauses," were restrictive.) Here is a clear-cut example of a restrictive adjective clause (underlined):

All students who fail the final exam will fail the course.

The restrictive adjective clause *who fail the final exam* significantly narrows the meaning of *student* from all students to a specific subclass of students, namely, those students who fail the final exam. If we delete the

restrictive adjective clause, it completely changes the meaning of the original sentence:

All students will fail the course.

Nonrestrictive adjective clauses, on the other hand, give additional information about the nouns they modify, but this information does not affect or alter the basic meaning of that noun. Typically, nonrestrictive adjective clauses give supplementary information. For example:

My parents, who live in a little town, enjoy visiting us in New York.

The nonrestrictive adjective clause *who live in a little town* does not define or limit who the speaker's parents are. They would still be the speaker's parents even if they did not live in a little town. If we delete the nonrestrictive adjective clause, the deletion does not change the basic meaning of the noun *parents*.

My parents enjoy visiting us in New York.

Obviously, the meaning contained in the nonrestrictive adjective clause is lost if we delete the clause. In this example, the information in the nonrestrictive clause gives an implied reason why the speaker's parents enjoy visiting New York—they are from a small town and thus especially enjoy the things that can only be found in a large metropolitan area. However, the scope of the meaning of the noun phrase *my parents* is not changed by the deletion.

It is a mistake to think of the information in nonrestrictive clauses as being unimportant information. Sometimes it is quite important. The key distinction between restrictive and nonrestrictive clauses is the effect of the information on the nouns that they modify. If the information significantly alters or narrows the meaning of the noun it modifies, then the modifier is restrictive. If it does NOT significantly alter or narrow the meaning, then the modifier is nonrestrictive.

The distinction between restrictive and nonrestrictive adjective clauses is signaled in both speech and writing. In speech, restrictive and nonrestrictive adjective clauses have noticeably different phrasal groupings and intonation patterns.

Restrictive adjective clauses are pronounced in the same phrase unit with the nouns they modify. There is a distinct pause between the end of the restrictive adjective clause and the rest of the sentence. For example:

All students who fail the final exam | will fail the course. (The symbol | indicates the boundary of a phrase unit.)

The entire unit consisting of the antecedent noun and the restrictive adjective clause phrase is said with a steady upward intonation that drops abruptly in pitch at the end of the restrictive adjective clause. In our example, the drop in pitch is after *exam* and before *will*.

Nonrestrictive adjective clauses are cut off by pauses at both the beginning and the end of the nonrestrictive clause. For example:

My parents | who live in a little town | enjoy visiting us in New York.

The entire nonrestrictive adjective clause is also said at a lower pitch level than the rest of the sentence. For example:

My parents | enjoy visiting us in New York.

who live in a little town

In the written language, the difference between restrictive and nonrestrictive adjective clauses is marked by a difference in punctuation. Restrictive clauses are NEVER set off with commas, while nonrestrictive clauses are ALWAYS set off with commas. For example:

Restrictive

The airplane that we flew in was an Airbus.

Nonrestrictive

Newark, which is actually in New Jersey, is New York's

busiest airport.

Here are some observations that may help you decide whether an adjective clause is restrictive or nonrestrictive.

Virtually all adjective clauses that modify proper nouns are nonrestrictive. Proper nouns name a unique individual, place, or thing. Therefore any modifying adjective does not provide defining information, only supplementary information.

Most restrictive adjective clauses define which person, place, or thing is being talked about. For example:

I need the names that you collected.

The adjective clause *that you collected* tells us which names the speaker is talking about. Without this information, we would have no idea which names the speaker means.

The best way to tell if an adjective clause is restrictive or not is to delete the adjective clause from the sentence and see if it changes the basic meaning of the sentence. If it does, the adjective clause is restrictive. If it does not, it is nonrestrictive.

EXERCISE



Write "Rest" if the clause is restrictive and "Nonrest" if it is nonrestrictive. Then supply commas if the clause is nonrestrictive. The first question is done as an example.

The Sydney Opera House which is right on the harbor is world famous.

<u>Nonrest</u> The Sydney Opera House, <u>which is right on the harbor</u>, is world famous.

1.	My car which is fifteen years old has never			
	needed a major repair.			
2.	The car that is in front of us is leaking oil			
	badly.			
3.	You should call your father who seemed			
	very anxious to talk to you.			
4.	I just bumped into my high school math			
	teacher <u>whom I hadn't seen in years</u> .			
5.	The math teacher who taught me algebra			
	n the ninth grade did a really good job.			
6.	The Congo River which crosses the			
	equator twice flows both north and south.			
7.	There is only one man in town who can			
	repair foreign cars.			
8.	The people whom we met at lunch seemed			
	very nice.			
9.	9 The town where they live is about fifty			
	miles from Seattle.			
10.	A police officer who seemed to come out of			
	nowhere stopped all the traffic.			

There are two differences between restrictive and nonrestrictive adjective clauses: (1) the use of *that* and *which*, and (2) the deletion of relative pronouns playing the role of objects of verbs in restrictive and nonrestrictive clauses. To see the differences, compare the following sentences.

Restrictive

I bought a book <u>that you</u> <u>recommended.</u>

Nonrestrictive

I got out my Blackberry, which I had just bought that morning.

In formal writing, *that* is reserved for restrictive adjective clauses and *which* for nonrestrictive. Sometimes in less formal writing and often in conversation, *that* and *which* are both used in restrictive clauses, for example:

Restrictive I bought a book <u>that you</u>

<u>recommended.</u>

Restrictive I bought a book which you

recommended.

However, even in the most casual conversation *that* cannot be used in nonrestrictive clauses:

Nonrestrictive X I got out my Blackberry,

that I had just bought that

morning.

As was discussed in the previous chapter, relative pronouns that are used as objects of verbs can optionally be deleted, for example:

Restrictive I bought a book that you recommended.

Restrictive I bought a book that you recommended.

The option to delete an object relative pronoun is limited to restrictive adjective clauses. If we try to delete an object relative pronoun from a nonrestrictive clause, the result is ungrammatical. For example:

Nonrestrictive I got out my Blackberry, which I had just bought that morning.

Nonrestrictive X I got out my Blackberry, which I had just bought that morning.

EXERCISE



That, which, or \emptyset ? The adjective clauses in the following sentences are underlined. Above the word Relative, use that, which, or \emptyset if the relative pronoun replaces the object of a verb. If the adjective is nonrestrictive, add commas as appropriate. The first question is done as an example.



I beat the record **Relative** I had set the year before.

- 1. The first layer of paint **Relative** was a white undercoat dried in less than an hour.
- 2. The snowstorm **Relative** we had been worrying about turned out to be nothing.
- 3. He called a meeting **Relative** is in conflict with an important client session.
- 4. The mouse came out of a hole **Relative** I had never even noticed before.
- 5. My workday **Relative** was pretty long to begin with was extended thirty minutes.
- 6. His temperature **Relative** had now climbed to 103 degrees was beginning to scare us.
- 7. We need to rent a truck **Relative** is big enough to hold all this stuff.
- 8. During the concert, my cell phone **Relative** I had forgotten to turn off rang loudly.
- 9. He swatted hopelessly at a mosquito **Relative** was buzzing around our heads.

The reduction of adjective clauses to participial phrases

Adjective clauses of a certain type can be reduced to what are called **participial phrases**. Participial phrases contain either a **present participle** or a **past participle**. Here are some examples of participial phrases with the whole participial phrase underlined and the participle itself in bold:

Present participial phrase

We got a hotel room <u>facing</u> the beach.

The teacher, **looking** at the clock, brought the lesson to a close.

Past participial phrase

He always has pancakes **smothered** in maple syrup.

The team, <u>unbeaten</u> in its last ten games, made it to the playoffs.

Notice that some of the above examples of participial phrases are surrounded by commas and some are not. The ones with commas are restrictive participial phrases; the ones without commas are nonrestrictive participial phrases. When adjective clauses are reduced to participial phrases, the participial phrase inherits the restrictive or nonrestrictive status of its parent adjective phrase.

There is a very strict rule that governs which adjective clauses can be reduced and which cannot. To be reduced to a participal phrase, the adjective clause must contain the helping verb *be* (in some form) followed by either a present participle or a past participle.

The be + present participle sequence comes from a verb in the progressive tense. The be + past participle sequence comes from a verb in the passive.

Let us now compare the original relative clauses that were the source of the four participial phrase examples above:

Present participial phrase

Clause We got a hotel room that was

facing the beach.

Phrase We got a hotel room **facing**

the beach.

Clause The teacher, who was

looking at the clock, brought the lesson to a

close.

Phrase The teacher, <u>looking</u> at the

<u>clock</u>, brought the lesson

to a close.

Past participial phrase

Clause He always has pancakes <u>that</u>

are smothered in maple

syrup.

Phrase He always has pancakes

smothered in maple syrup.

Clause The team, which was

unbeaten in its last ten games, made it to the

playoffs.

Clause The team, <u>unbeaten</u> in its

last ten games, made it to

the playoffs.

To reduce an adjective clause to a participial phrase, we delete the relative pronoun and the helping verb *be*. For example:

Clause The man who is standing

next to her is her cousin.

Phrase The man who is standing

next to her is her cousin.

Clause His book, which is based on

his life, has become a

bestseller.

Phrase His book, which is based on

his life, has become a

bestseller.

EXERCISE



Underline the adjective clauses in the following sentences and reduce the adjective clauses to participal phrases. The first question is done as an example.

He always likes french fries that are smothered in ketchup.

- 1. The course, which is required for all new employees, is offered every month.
- 2. The books that are required for the course may be purchased at the office.
- 3. Drivers who are renewing their licenses after January 1 must take an eye exam.
- 4. We talked to the reporter who was covering the story.
- 5. All of the children who were born after 2004 have been vaccinated.
- 6. He is always looking for stocks that are selling at historically low prices.
- 7. The company, which was once nearly destroyed by labor disputes, is now doing well.

- 8. The mechanic found the problem that was causing the car to suddenly lose power.
- 9. Sunlight that was reflected off the building was blinding drivers on the highway.
- 10. Her first book, which was published when she was only twenty, became a bestseller.

Some present participial phrases are probably not formed directly from reduced adjective clauses because the verb that is the source of the participle cannot be used in the progressive. For example:

Clause

X The driver, <u>who was</u>
<u>seeing the accident</u>, put the brakes on.

The verb *see* is a stative verb, and stative verbs cannot be used in the progressive tenses. (See Chapter 6, "Talking about present time," for a discussion of stative verbs.) However, present participal phrases with stative verbs are perfectly grammatical:

Phrase The driver, <u>seeing the</u> accident, put the brakes on.

Presumably at some time in the past, people began using stative verbs in participial phrases in imitation of regular participial phrases formed from reduced adjective clauses.

Nonrestrictive participial phrases of all kinds have a unique property: they can be moved away from the nouns they modify. (No other noun modifier of any kind can do this.) For example, compare the following pairs of participial phrases, the first in its normal position following the noun it modifies and then the same participial phrase shifted.

Normal

The wave, <u>swelling high over</u> <u>our heads</u>, crashed against

the boat.

Shifted Swelling high over our heads,

the wave crashed against

the boat.

Normal My parents, exhausted by the

grandkids, went to bed

early.

Shifted Exhausted by the grandkids,

my parents went to bed

early.

Shifted My parents went to bed early,

exhausted by the

grandkids.

Typically, participles modifying the subject are the ones that are moved. Usually, the participial phrase is shifted to the beginning of the sentence, but as you can see in the second example above, sometimes the participial phrase can be shifted to the far end of the sentence.

Restrictive participial phrases cannot be shifted. For example:

Normal Statements made by the

defendant were entered

into evidence.

Shifted X Made by the defendant,

statements were entered

into evidence.

Participial phrases modifying personal pronouns are often shifted. For example:

Normal He, being a vegetarian, often

has trouble ordering at

restaurants.

Shifted Being a vegetarian, he often

has trouble ordering at

restaurants.

When the pronoun is a first-person pronoun, shifting the participial phrase is virtually mandatory. For example:

Normal We, having lost our lease,

began looking for a new

apartment.

Shifted Having lost our lease, we

began looking for a new

apartment.

EXERCISE



Underline the participial phrases in the following sentences. If the participial phrase is nonrestrictive, move it to an appropriate place. Be sure to add the necessary commas. The first question is done as an example.

My parents hearing the good news called to congratulate us.

My parents, <u>hearing the good news</u>, called to congratulate us.

Hearing the good news, my parents called to congratulate us.

- 1. The new apple developed to be pest-resistant has proved a commercial success.
- 2. Many college students living on their own for the first time incur far too much debt.
- 3. She rushing to answer the phone slipped on the rug and fell.

4.	Someone walking past the house noticed the smoke.		
5.	I having no background in the matter whatsoever stayed out of the debate.		
6.	Children just beginning to walk cannot be left alone for a minute.		
7.	The man stopping dead in his tracks stared at us in amazement.		
8.	A person involved in the dispute cannot offer an impartial opinion.		
9.	We presented with such an unusual opportunity decided to act at once.		
.0.	The police acting on an anonymous tip arrested the gang leader.		



Gerunds

In this chapter we will examine two aspects of using gerunds: (1) identifying gerunds, and (2) determining the expressed and unexpressed subjects of gerunds.

Identifying gerunds

A gerund is the *-ing* (present participle) form of a verb used as an abstract noun. For example, look at the following sentence:

Complaining doesn't do any good.

The gerund *complaining* is used as a noun that plays the role of the subject of the sentence.

Since gerunds are derived from base-form verbs, gerunds are often used with the complements (such as objects) and adverbs that often accompany the base-form verb. For example, in the following sentence

Answering the phone all day long is not a very exciting job.

The gerund *answering* is used along with the base-form verb's object *the phone* and the adverbial expression *all day long*. Technically, the term **gerund** is reserved for just the *-ing* verb form while the gerund together with its complements and adverbs is called a **gerund phrase**. Since gerunds

and gerund phrases act exactly alike, we will use **gerunds** as a collective term for both gerunds and gerund phrases unless there is a specific reason to distinguish between a gerund and a gerund phrase. In all example sentences, the gerund will be in bold and the entire gerund phrase will be underlined (as in the example immediately above).

Gerunds can be used in all three of the common noun roles of subject, object, and object of a preposition. (We will discuss the fourth, less common, noun role of predicate nominative later.) For example:

Subject <u>Answering my e-mails</u> takes

all morning.

Losing a close game is

always hard.

Object I love <u>eating</u> out at nice

restaurants.

My job often requires

working weekends and

holidays.

Object of a preposition I took care of **fixing** dinner.

We should ask about **getting**

an extension.

Gerunds cannot be used in all noun positions. The basic rule is that gerunds can be used only where we can also use **abstract nouns**. Abstract nouns refer to intangible concepts—as opposed to animate and concrete nouns that refer to living things and objects, respectively. Some useful abstract nouns are *effort*, *success*, *idea*, *problem*, and *outcome*. It is a good bet that wherever you can use one or more of these abstract nouns, you can also use a gerund. For example, see how all the gerunds above are used in places where abstract nouns could also be used:

Subject

Answering my e-mails takes all morning.

The effort

Losing a close game is always hard.
Success

Object

I love **eating** out a nice restaurants.

The idea

My job often requires **working** weekends and holidays.

The effort

Object of a preposition

I took care of **fixing** dinner. The problem

We should ask about **getting** an extension. The problem

Noun positions that require animate or concrete nouns will not allow gerunds. For example, the verb *jump over* requires an animate subject:

_____ jumped over the fence and ran away.

None of our test abstract nouns can be used as subjects with this verb:

- X **The effort** jumped over the fence and ran away.
- X **Success** jumped over the fence and ran away.

- X **The idea** jumped over the fence and ran away.
- X **The problem** jumped over the fence and ran away.
- X **The outcome** jumped over the fence and ran away.

As we would expect, it is impossible to use gerunds as subjects of the verb *jump over*:

- X **Answering** my e-mails jumped over the fence and ran away.
- X **Losing** a close game jumped over the fence and ran away.

The verb *crash* requires a concrete subject:

crashed to the	ground.

None of our test abstract nouns can be used as subjects of *crash*:

- X **The effort** crashed to the ground.
- X **Success** crashed to the ground.
- X **The idea** crashed to the ground.
- X **The problem** crashed to the ground.
- X **The outcome** crashed to the ground.

Accordingly, we cannot use gerunds as subjects of the verb *crash*:

- X **Answering** my e-mails crashed to the ground.
- X <u>Losing</u> a close game crashed to the ground.

EXERCISE 13-1

Each of the following sentences has a blank space where a noun belongs. Use the test abstract nouns effort, success, problem, idea, or outcome to determine whether or not gerunds could be used in that noun space. If the abstract nouns do not make

	made us retl	hink what we were doing.	
Gerund The	outcome mad	de us rethink what we wer	e doing
Getting such	poor results	made us rethink what we	were
doing.			
1 job.	proved th	at we were capable of do	ing the
2	wished th	at we had more time.	
3. They need	o encourage		
4. I am very w	orried about		
5 John offere	d to drive	to the airport	
	a to unive	to the airport.	

7.	We fully support	
0	L argued against	
8.	I argued against	·
9.	The kids ate	_ for breakfast this morning.
10.	The media dismissed	as unimportant.

The first step in learning how to use gerunds is knowing how to identify them. Fortunately, there is a simple and completely reliable test to tell when an *-ing* verb form is being used as a noun: replace the gerund phrase (or gerund if it is used by itself) with the pronoun *it*. Using the *it* pronoun test works because gerunds are always singular. Also, we don't have to worry about subject or object forms because *it* can be used in either role. The *it* substitution test is also extremely helpful in that it exactly defines the boundary of the entire gerund phrase. Here is the *it* pronoun replacement test used with the example sentences above:

Subject

Answering my e-mails takes all morning.

It

Losing a close game is always hard.

It

Object

I love **eating** out a nice restaurants.

it

My job often requires working weekends and holidays.

it

Object of a preposition

Before **painting** the room, we need to move all the furniture.

it

We should ask about **getting** an extension.

it

EXERCISE



Underline the gerunds in the following sentences. (Note: There may be more than one gerund.) Confirm your answer by using the it substitution test. The first question is done as an example.

I will try working from home.

	TC .
1.	Finishing my thesis on time required some real sacrifices.
2.	You need to think about taking some time off.
3.	I really enjoy working in my garden.
4.	He insisted on paying the bill.
5.	They are not happy about having to attend a seven o'clock meeting.
6.	Enjoying one's work is the key to job satisfaction.
7.	I couldn't stand taking all those statistics classes.
8.	He felt a lot better after taking a nap.
9.	Taking Latin is really good for improving one's vocabulary.
LO.	Getting the early flight will avoid getting stuck in traffic.

Gerunds can also be used for predicate nominatives. **Predicate nominatives** are nouns that follow linking verbs and are used to describe or rename the subject. For example:

Joan is **an economist**.

Joan = an economist.

His book became a bestseller.

His book = a bestseller.

Their new office building resembles a minimum-security prison.

Their new office building = a minimum-security prison.

Here are some examples of gerunds used as predicate nominatives:

The biggest problem is **getting** the job finished on time.

The biggest problem = getting the job finished on time.

The difficulty is **acquiring** an adequate staff.

The difficulty = acquiring an adequate staff.

My own worry is **commuting** such a great distance every day.

My own worry = commuting such a great distance every day.

Identifying gerunds used as predicate nominatives is very hard to do because the sequence of be + -ing verb form looks just like the progressive tense. For example, look at the following sentence:

John is talking on the telephone.

Here the sequence of be + -ing verb form is a present-tense progressive, not a gerund used as a predicate nominative. How on earth can we tell such

similar-looking forms apart?

There are two reliable tests. The positive test for gerunds is, of course, the *it* substitution test. For example:

The biggest problem is **getting** the job finished on time.

it

The difficulty is acquiring an adequate staff.

it

My own worry is **commuting** such a great distance every day.

it

When we try to apply the *it* substitution test to a progressive, the result is nonsensical. For example,

John is talking on the telephone. X it

Talking on the telephone is not a noun phrase. Therefore, *talking on the telephone* does not rename *John* or describe who *John* is:

X John = talking on the telephone

The positive test for deciding if the sequence be + -ing verb form is a progressive tense is to see if you can replace the progressive tense with the past tense. For example:

John is talking on the telephone.

Past-tense test

John talked on the telephone.

Since the substitution of the past tense makes perfect sense, we have positive proof that the sequence of is + talking is the progressive form of the verb talk.

Whenever we see the sequence of be + -ing verb form, there are two possible grammatical interpretations:

- **1. Progressive.** *be* is a helping verb followed by a main verb in an *-ing* or present participle form.
- **2. Gerund.** *be* is the main verb followed by a gerund functioning as a predicate nominative.

To see how helpful these two tests are, compare the following sentences that appear identical except for the subject:

John is watching sports on TV.

His main activity is watching sports on TV.

The two sentences look completely parallel, but they are actually totally different.

Sentence 1 is a present progressive as we can show by using the pasttense test:

John is watching sports on TV.

John <u>watched</u> sports on TV.

When we try this same test on sentence 2, the result is nonsensical:

His main activity is watching sports on TV.

X His main activity watched sports on TV.

Sentence 2 is a gerund as we can show by using the *it* substitution test to show that what follows the verb *be* is a noun phrase, and since the noun phrase follows the linking verb *be*, it can only be a predicate nominative that renames the subject:

His main activity is watching sports on TV.

his main activity = watching sports on TV

EXERCISE



Determine whether the underlined sequences in the following sentences are gerunds or part of progressives. Confirm your answer by using the it and the past-tense substitution tests and an equals statement. The first question is done as an example.

My job is editing tech support documents.

Answer: gerund

It substitution test: My job is editing tech support documents.

it

Past-tense sub test: X My job edited tech support documents.

Equals statement: My job = editing tech support documents.

1. Every CEO's dream is beating performance expectations.

Answer:	
It substitution test: _	-
Past-tense sub test:	
Equals statement:	

2. My English assignment is summarizing a chapter of the book.

Answer:		

It substitution test:
Past-tense sub test:
Equals statement:
3. A concern of every city in the Southwest is <u>getting enough</u> <u>water</u> .
Answer:
It substitution test:
Past-tense sub test:
Equals statement:
4. John is getting pretty good at playing tennis.
Answer:
It substitution test:
Past-tense sub test:
Equals statement:
5. My problem is <u>remembering everything I am supposed to do</u> .
5. My problem is remembering everything I am supposed to do.
5. My problem is <u>remembering everything I am supposed to do.</u> Answer:
5. My problem is remembering everything I am supposed to do. Answer:
5. My problem is remembering everything I am supposed to do. Answer: It substitution test: Past-tense sub test: Equals statement:
5. My problem is remembering everything I am supposed to do. Answer:
 5. My problem is remembering everything I am supposed to do. Answer:
 5. My problem is remembering everything I am supposed to do. Answer:
 5. My problem is remembering everything I am supposed to do. Answer:
 5. My problem is remembering everything I am supposed to do. Answer:
 5. My problem is remembering everything I am supposed to do. Answer:
 5. My problem is remembering everything I am supposed to do. Answer:

	Past-tense sub test:	
	Equals statement:	
8.	A coach's responsibility is getting the athletes in	good
	<u>condition.</u>	
	Answer:	
	It substitution test:	
	Past-tense sub test:	
	Equals statement:	
9.	A big part of an office manager's job is ordering s	supplies.
	Answer:	
	It substitution test:	
	Past-tense sub test:	
	Equals statement:	
10.	Our office manager is thinking about getting new	computers.
	Answer:	
	It substitution test:	
	Past-tense sub test:	
	Equals statement:	

Determining the expressed and unexpressed subjects of gerunds

We saw in the previous section that gerunds are derived directly from verbs. Gerunds carry over many aspects of their underlying source verb. For example, we saw that gerund phrases preserve the complements and adverbs from their base-form verb sources.

The verbs underlying gerunds also have subjects—just as other verbs do. All of the gerunds that we have examined so far have not retained their underlying subjects. We will now refer to these kinds of gerunds as gerunds

with **unexpressed subjects**. Gerunds that have retained their underlying subjects will be called gerunds with **expressed subjects**. Here are examples of each type:

Unexpressed subject <u>Missing too many meetings</u>

makes a bad impression.

Expressed subject Larry's missing the meeting

got him into trouble.

The unique feature of expressed subjects is that they MUST be in the possessive form. To see how gerunds with expressed subjects are derived, we will use the same convention as we did in Chapter 11, "The structure of adjective clauses," and put the underlying sentence in parentheses. Here is how we would convert the underlying sentence:

We argued about (Robert **changed** the deadline)

into an actual gerund phrase. The first step is to change the tensed verb (the past tense *changed* in this example) into an *-ing* form, creating the gerund *changing*:

changing

Step 1 We argued about (Robert changed the deadline)

If we were not preserving the subject of the gerund, we would delete *Robert* to produce the final sentence with an unexpressed subject:

We argued about **changing** the deadline.

This is how all the gerunds in this chapter have been produced up to now.

When we preserve the subject from the sentence underlying the gerund, we do so by changing the subject noun phrase into a possessive noun phrase. In this example, we will change the subject noun *Robert* into the possessive noun *Robert*'s:

Robert's

Step 2 We argued about (Robert changing the deadline).

The final form of the sentence is the following:

We argued about Robert's **changing** the deadline.

Here is a second example, this time with the entire gerund phrase playing the role of subject of the verb in the main sentence. In this example the subject of the gerund is a pronoun:

(We got badly lost) caused us to miss the flight.

getting

Step 1 (We got badly lost) caused us to miss the flight.

Our

Step 2 (We getting badly lost) caused us to miss the flight.
Our getting badly lost caused us to miss the flight.

EXERCISE



Each of the following sentences contains a sentence in parentheses. Reduce this sentence to a gerund phrase, retaining the subject as a possessive. Use the same two-step process illustrated above. The first question is done as an example.

The fans were worried about (the team lost its star player).

Step 1: The fans were worried about (the team losing its star player).

Step 2: The fans were worried about the team's losing its star player.

 (The bank approves the loan) made it possible for us to go ahead.
Step 1:
Step 2:
2. Everyone resented (he unfairly criticized the school board).
Step 1:
Step 2:
We were delayed by (the children needed to take an afternoon nap).
Step 1:
Step 2:
 (The defendant told a convincing story) persuaded the jury that he was innocent.
Step 1:
Step 2:
What made her so successful was (she was such a good listener).
Step 1:
Step 2:
6. Try to ignore (they behaved so rudely).
Step 1:
Step 2:
7. The odds against (he wins the election) were pretty big.
Step 1:
Step 2:
8. The campers barely survived (they got lost in the woods).
Step 1:
Step 2:

9. (I became sick) nearly spoiled our vacation.
Step 1:
Step 2:
10. We all have to get used to (our children grow up and leave home).
Step 1:
Step 2:

Clearly, when the subject of the gerund is expressed, we know who performed the action of the gerund. The real question, though, is how do we interpret the subject of the gerund when it is unexpressed? Sometimes there is no way to tell the subject of a gerund except from context or some previous knowledge.

Many times, however, our interpretation of unexpressed subjects is guided by a set of default interpretations. There is no guarantee that these interpretations are correct; nevertheless, these are the interpretations that listeners and readers will place on the unexpressed subjects in the absence of any other information. There are two sets of default interpretations, one for when gerunds are used as subjects of their sentences and a second set for when gerunds are used as objects of verbs or objects of prepositions.

When gerunds are used as subjects, there are two likely default interpretations of their unexpressed subjects. One is that we look for a plausible noun following the main verb that we can use as the unexpressed subject of the gerund. Here are some examples:

Missing that phone call caused Susan a lot of problems later.

Susan is the default unexpressed subject of missing.

<u>Smiling</u> at the customers doesn't cost **you** anything.

You is the default unexpressed subject of *smiling*.

The next example is a bit more complicated:

<u>**Getting**</u> two cavities caused the dentist to give **me** a real scolding.

There are two noun phrases that follow the main verb. *Dentist*, the first noun phrase, does not make sense as the unexpressed subject of *getting*. The dentist did not scold me because the dentist got two cavities. The dentist scolded me because the speaker (*me*) got two cavities.

If there is no noun phrase following the main verb that could possibly function as the subject of the gerund, a likely default interpretation is that the gerund is being used to make a generalization. For example:

Missing too many meetings makes a bad impression.

We would all interpret this gerund as a generalization about what happens to people who miss too many meetings.

Here are some more examples of subjectless gerunds used to make generalizations:

Playing a musical instrument takes a big commitment.

<u>Instinctively **knowing**</u> what to do in a crisis is the mark of a natural leader.

EXERCISE



Underline the gerunds used as subjects in the following sentences. Determine whether the gerund is used to make a generalization or whether some noun phrase after the verb can serve as the unexpressed subject of the gerund. If it is a generalization, write "generalization." If the latter case is true, identify which noun phrase it is. The first question is done as an example.

Breaking a small bone in his foot caused the team's star player to miss three games.

the team's star player is the unexpressed subject of the gerund.

1.	Getting it right the first time is the main goal.
2.	Running twenty miles a week really helped Sam lose weight.
3.	Complaining about the weather all the time is pointless.
4.	Talking to Bob about his children's bad behavior only makes him angry at us.
5.	Having to commute hours each way is really hard on a family.
6.	Trying to please everybody got her into a lot of trouble.
7.	Going back to school for a master's degree is one of George's options.
8.	Training one's replacement is something that all good administrators should do.
9.	Improving her GPA was Julie's main reason for going to summer school.
10.	Publishing papers is a major part of being a university professor these days.

When gerunds are used as objects of verbs or objects of prepositions (particularly when there is no other noun phrase between the main verb and the gerund), the most common default interpretation of unexpressed subjects is that the subject of the sentence is also the unexpressed subject of the gerund. For example:

Objects of verbs

Jack tried **starting** the car

again.

Jack is the person starting the

car.

The car barely **avoided**

sliding into the ditch.

The car is what almost slid

into the ditch.

Objects of prepositions

My parents talked about

going to Hawaii for their

<u>anniversary</u>.

My parents are going to

Hawaii.

We looked into **refinancing**

the mortgage on our

house.

We are the ones considering refinancing the mortgage.

EXERCISE



Each of the following sentences contains a sentence in parentheses that functions as the object of a verb or preposition. Reduce this sentence to a gerund phrase. If the

subject of the gerund is identical to the subject of the main verb, delete the subject, creating an unexpressed subject. If the subject of the gerund is different from the subject of the main verb, retain the subject in the appropriate possessive form. The first two questions are done as examples.
The workers debated about (the workers go on strike).
The workers debated about <u>going on strike</u> .
I can't accept his argument for (the company closes the plant).
I can't accept his argument for <u>the company's closing the</u> <u>plant</u> .
I deeply regretted (I went back on my promise to them).
2. The ad promoted (families choose a healthier diet).
3. Her family was pleased with (Mary got her degree).
4. I concentrated on (I kept just the right tension on the kite string).
5. We approved of (he ordered pizza for the kids).
6. I asked my advisor about (I go to business school next year).
7. We certainly appreciated (we got such good service).
8. The kids sensed (we began to get worried about the storm).



Infinitives

In this chapter we will examine two aspects of using infinitives: (1) identifying infinitives, and (2) determining the expressed and unexpressed subjects of infinitives.

Identifying infinitives

An **infinitive** consists of *to* + the base (or dictionary entry) form of a verb. For example:

to be to go to have to sing

Since infinitives are derived from underlying verbs, we often use the underlying verb's complements or modifiers along with the infinitive form of the verb. When an infinitive is used with a complement or modifiers, the entire infinitive construction is called an **infinitive phrase**. Here are some examples of infinitives and infinitive phrases used as objects of verbs:

Infinitive I need to rest.

Infinitive phrase I need to rest for a little

while.

Infinitive We want to go.

Infinitive phrase We want to go home early

tonight.

The distinction between an infinitive and an infinitive phrase is rarely important or even helpful. Accordingly, we will use the plural term **infinitives** as a neutral term for both the simple infinitive and the expanded construction with complements and modifiers. We will use the technical terms **infinitive** and **infinitive phrase** only when this distinction is necessary for the discussion.

Infinitives resemble gerunds in many ways. However, there are several important differences. One big difference is that gerunds can only be used as nouns, but infinitives can be used as four different parts of speech: nouns, verb complements, adjectives, and adverbs modifying adjectives. Here are some examples of each type. Note that the first example in each pair is an infinitive and the second example is an infinitive phrase.

Nouns "To err is human . . ."

(Alexander Pope)

Our goal is to increase sales

by 50 percent this year.

Verb complements He asked us <u>to leave</u>.

They agreed to cooperate on

the project.

Adjectives He is the man to see.

The time to act on this urgent

matter is now.

Adverbs modifying adjectives Are you ready to go?

We will be glad to see them

again.

This section will concentrate only on infinitives used as nouns. This immediately raises the following question: how can we tell infinitives used as nouns from infinitives used as any of the three other parts of speech? The answer is that we will use the same test that we used in the previous chapter to identify gerunds: the *it* pronoun test. Only infinitives used as nouns can be replaced by the pronoun *it*. None of the infinitives used as other parts of

speech can be replaced by *it*. The *it* test works so well because infinitives are always singular, and they always function as abstract nouns—features that are completely compatible with the characteristics of the pronoun *it*. Here is the *it* pronoun test applied to all of the examples given above that illustrate the four different ways that infinitives can be used. The *it* test only works with infinitives used as nouns.

Nouns "To err is human . . ." (Alexander Pope)

It

Our goal is to increase sales by 50 percent this year.

it

Verb complements He asked us to leave.

X it

They agreed to cooperate on the project.

X it

Adjectives He is the man to see.

X it

The time to act on this urgent matter is now.

X it

Adverbs modifying adjectives Are you ready to go?

X it

We will be glad to see them again.

X it

EXERCISE



The infinitives in the following sentences have been underlined. Use the it test to determine which of these infinitives is functioning as a noun. If the infinitive is a noun, write "noun" below the infinitive phrase. If it is not a noun, write "not a noun" below the infinitive phrase. The first question is done as an example.

We always aim to please our customers.

It test: We always aim it to please our customers.

not a noun

1. The angry citizens demanded to talk to the mayor.
2. CNN just announced her to be the winner.
3. We are pleased to welcome our distinguished visitors.
4. To really learn English grammar takes a lot of time.
5. There seems to have been a mistake.
6. We will be sad to leave such a nice place.
7. The storm caused the river to flood over its banks.
8. We decided to take her parents out to dinner.
9. I am not prepared to answer your questions at this time.
10. Our original idea was to stay home and order some Chinese food.

Infinitives play the expected noun roles of subject, object of verb, and predicate nominative. For example:

Subject To do your best is all anyone

can ask of you.

To turn down such a good

opportunity doesn't make

any sense.

Object of verb I need to get a new printer as

soon as I can.

We tried to call you last night, but nobody was

home.

Predicate nominative My job is to review the

language of all funding

proposals.

The final decision was to go

with the in-house

candidate.

Conspicuously absent from this list of noun roles is the role of object of a preposition. Infinitives, unlike gerunds, cannot be used as objects of prepositions. For example:

Infinitive X We talked about to go out

to lunch Friday.

Gerund We talked about going out to

lunch Friday.

The difference is striking. The infinitive phrase is totally unacceptable while the gerund phrase is completely acceptable. The reason infinitives cannot be used as the objects of prepositions is historical. The *to* that we use in infinitives is actually the preposition *to*. The *to* blocks the infinitive from being the object of the preceding preposition—prepositions cannot be the objects of other prepositions.

EXERCISE

Underline all of the infinitives in the following sentences. Use the it test to determine which infinitives are used as nouns. If the infinitive is not a noun, write "not a noun" below it. If the infinitive is a noun, write its grammatical role (**subject, object of verb,** or **predicate nominative**) below it. The first question is done as an example.

My main concern was to find a hotel that wouldn't wreck my budget.

ANSWER

My main concern was to find a hotel that wouldn't wreck my budget.

it predicate nominative

- 1. To drive a heavy truck requires a special driver's license.
- 2. I really wanted to believe that everything would work out OK.
- 3. Our first class assignment was to determine how much a small company was worth.
- 4. I decided to take the calculus course after all.
- 5. To teach in middle school requires a person who really likes kids.
- 6. I don't want to give up so easily.

7.	To get a new car would be more than we could afford right now.
8.	I am not ready to go to bed yet.
9.	Our main concern is to keep our costs down as much as humanly possible.
10.	We need to get ready to go.

Determining the expressed and unexpressed subjects of infinitives

Infinitives, like gerunds, have subjects. All of the infinitives we have examined so far have not retained their underlying subjects. We will refer to these kinds of infinitives as having **unexpressed subjects**. Infinitives that retain their underlying subjects will be called infinitives with **expressed subjects**. Here are examples of each type:

Unexpressed subject To give up so easily would be

a sign of weakness.

Expressed subject For them to give up so easily

would be a sign of

weakness.

The unique feature of expressed subjects is that they must be in a prepositional phrase beginning with the preposition *for*. Since the underlying subject is used as the object of the preposition *for*, we have the odd situation that pronouns that play the role of subject of the infinitive

must be in the object form. This is the case of our example sentence above. We cannot keep the subject pronoun in its subject form:

X <u>For they to give up so easily</u> would be a sign of weakness.

We must put the subject of the infinitive in an object form:

For **them** to give up so easily would be a sign of weakness.

To see how infinitives with expressed subjects are derived, we will use the same convention as we did in the previous chapter on gerunds and put the underlying sentence in parentheses. Here is how we would convert the underlying sentence:

I would like (she is our spokesperson at the meeting).

The first step is to change the tensed verb in the underlying sentence to an infinitive:

to be

Step 1 I would like (she is our spokesperson at the meeting).

If we were not preserving the subject of the infinitive, we would delete the underlying subject *she* to produce the final sentence with an unexpressed subject:

I would like to be our spokesperson at the meeting.

This is how all the infinitives in this chapter have been produced up to now. However, as you can see, that sentence has a different meaning from what we are trying to express.

To preserve the subject from the sentence underlying the infinitive, we change the subject noun phrase into the object of the preposition *for*. In this example, we will change the underlying subject *she* into the prepositional phrase *for her*:

for her

Step 2 I would like (she to be our spokesperson at the meeting.)

The final form of the sentence is the following:

I would like for her to be the spokesperson at the meeting.

Here is a second example, this time with the infinitive phrase playing the role of subject of the main verb in the sentence:

(I take charge of the committee) would be bit awkward

to take

Step 1 (I take charge of the committee) would be bit awkward.

For me

Step 2 (It to take charge of the committee) would be a bit awkward. Final form For me to take charge of the committee would be a bit awkward.

Even if the subject of the underlying sentence is a possessive noun phrase, the possessive noun phrase becomes the object of the preposition *for*. For example:

I contracted (John's band plays at our party)

to play

Step 1 I contracted (John's band plays at our party)

for John's band

Step 2 I contracted (John's band to play at our party)Final form I contracted for John's band to play at our party.

т	\mathbf{X}		lacksquare	\frown	\boldsymbol{C}	т
н	x	н	~ .		•	н
1	_	1			. 7	1



Each of the following sentences contains a sentence in parentheses. Reduce this sentence to an infinitive phrase, retaining the subject as the object of the preposition for. Use the same two-step process that is illustrated above. The first question is done as an example.

We arranged (they meet each other).

Step 1 We arranged (they to meet each other).

Step 2 We arranged for them to meet each other.

1.	Our final option was (the contractor replaces the entire front porch).
2.	We would prefer (the children attend the after-school program).
3.	(The company ignores state regulations) was a serious error.
4.	John would hate (my friends are disappointed).

5.	Our greatest fear would be (the pipes in our house froze while we were away).
6.	(They take charge like that) really helped us a lot.
7.	Most parents intend (their children inherit the parents' estate).
8.	The plan was (we flew directly back after the conference was over).
9.	(They got so upset over what happened) made everyone uncomfortable.
10.	The farmers were all praying (the rain came in time to save the crops).

We have seen many examples of infinitives being used as subjects of sentences. Often English speakers prefer to move or transpose these subject infinitives to the end of the sentence. This is especially true if the infinitive phrase is long or complicated. We fill the now vacant subject position with a "dummy" or "empty" *it* to act as a subject placeholder. Here are some examples of transposed or shifted subject infinitives:

Original To operate heavy equipment

requires a special license.

Shifted It requires a special license to

operate heavy equipment.

Original For me to work from home

made a lot of sense.

Shifted It made a lot of sense for me

to work from home.

Original For us to relocate to New

York would cost a lot of

money.

Shifted It would cost a lot of money

for us to relocate to New

York.

If the main verb in the sentence is a linking verb followed by a **predicate adjective**, we nearly always transpose the subject infinitive. For example:

Original To drive on the left side of the road seemed very strange.

linking verb predicate adj

Shifted It seemed very strange to drive on the left side of the road.

Here is another example:

Original For them to get so upset over

nothing seemed crazy.

Shifted It seemed crazy for them to

get so upset over nothing.

EXERCISE



Underline the infinitives used as subjects. Transpose the infinitives to the end of the sentence and put it in the vacated subject position. The first question is done as an example.

Not to get the promotion was a bit of a disappointment.

It was a bit of a disappointment not to get the promotion.

1.	For us to accept the offer made perfect economic sense.
2.	For them not to finish the job on time would be very costly.
3.	For us to get an independent assessment of the costs seemed only prudent.
4.	To have a very low voter turnout was Senator Blather's only hope.

5.	For the whole family to go skiing at a resort would cost an arm and a leg.
6.	To keep the house clean with children and pets takes a lot of work.
7.	For him to say such a thing struck us as very strange.
8.	For our company to go so deeply into debt worried everyone.
9.	To contest the mayor's decision in court would take a lot of time and effort.
10.	For us to lose the first two games would put us in an impossible position.

The real problem is when the subject of the infinitive is unexpressed. When there is no expressed subject, our interpretation of the infinitive is guided by a set of default interpretations. There is no guarantee that these interpretations are correct; nevertheless, these are the interpretations that listeners and readers will place on the unexpressed subjects in the absence of any other information. There are two sets of default interpretations, one for when infinitives are used as the subjects of their sentences and a second set for when infinitives are used as objects of verbs.

When the infinitive plays the role of subject, there are two default interpretations of the missing subject. One is that we look for a plausible noun phrase following the main verb that we can use as the unexpressed subject of the infinitive. Here are some examples:

To lose that contract would be a disaster for our company.

Our company is the default unexpressed subject of *to lose*.

Just to get the right cable for the printer cost Tom twenty dollars.

Tom is the default unexpressed subject of *to get*.

To miss an important exam was totally out of character for her.

Her is the default unexpressed subject of *to miss*.

If there is no noun phrase following the main verb that could possibly function as the subject of the infinitive, a likely default interpretation is that the infinitive is being used to make a generalization. For example:

To be cut off from all human contact is a terrifying prospect.

The most likely interpretation of this sentence is that it is a generalization about what would happen to anybody who is totally cut off from others.

Here are some more examples of subject infinitives being used to make generalizations:

To become fluent in spoken English takes years.

To lose a job in this economy is really bad news.

When the infinitive plays the role of object of the verb, the most common default interpretation is that the subject of the main sentence is the unexpressed subject of the infinitive. Here are some examples:

We need to get some milk at the grocery store.

We is the default unexpressed subject of get.

He always tries to be helpful.

He is the default unexpressed subject of *be*.

EXERCISE



Underline the infinitives in the following sentences. Identify the subject using the appropriate default interpretation. If there is no subject, write "generalization." The first question is done as an example.

Roberta started to call the meeting to order.

Roberta is the unexpressed subject of to call.

- 1. To give up easily suggests a lack of commitment.
- 2. She never forgets to thank people who have done her a favor.
- 3. To pass the exam on the first try shows that Marion was really prepared.

4.	The trial continued to attract national attention for weeks.
5.	To have this much snow in the mountains means that we may have spring flooding.
6.	Thanks, but some friends offered to drive us to the airport.
7.	To constantly have to add oil means that we should take the car to the garage.
8.	Somehow, John always seems to get his own way.
9.	It is not easy to get old.
10.	It really upset all of us to see the house left in such poor condition.



Noun clauses

In this chapter we will examine three aspects of noun clauses: (1) where noun clauses can be used, (2) the structure of *that* noun clauses, and (3) the structure of wh-noun clauses.

Where noun clauses can be used

Noun clauses are dependent clauses that function as abstract nouns. The two most important types of noun clauses are *that* clauses and *wh*- clauses. The noun clauses take their names from the first word that begins the clause. *That* clauses, obviously, begin with *that*. *Wh*- clauses are so called because nearly all the first words begin with the letters *wh*-. For example: *who*, *what*, *which*, *when*, *where*, and *why*. (Strangely enough, there is no standard name in traditional grammar for the *wh*- words that begin noun clauses, possibly because *wh*- words are a mixture of pronouns, e.g., *who*, and adverbs, e.g., *where*.)

Here are some examples of *that* and *wh*- clauses playing the main noun roles:

Subject

That clause: That I would be chosen came as a complete

surprise to me.

Wh- clause: What he did came as a complete surprise to me.

Object

That clause: I know that it was a shock.

Wh- clause: I know what he did came as a shock.

Object of a preposition

That clauses cannot be used as objects of prepositions.

Wh- clause: I asked him about what had happened.

Predicate nominative

That clause: The problem was that we didn't have enough

time to finish.

Wh- clause: The question always is how much it will cost.

As the above examples show, we can generally use *that* clauses and *wh*-clauses interchangeably. That is, where we can use one type of noun clause, we expect to be able to use the other types. The one main exception is noun clauses used as objects of prepositions—here only *wh*-clauses can be used.

As we saw in the chapters on gerunds and infinitives, the basic rule is that noun clauses can be used only where we can also use **abstract nouns**. Abstract nouns refer to intangible concepts—as opposed to animate and concrete nouns that refer to living things and objects, respectively. Some useful abstract nouns are *effort*, *plan*, *success*, *idea*, *cost*, *problem*, and *outcome*. It is a good bet that wherever you can use one or more of these abstract nouns, you can also use noun clauses. For example, see how all the noun clauses above are used in places where abstract nouns could also be used:

Subject

That I would be chosen came as a complete surprise to me.

The idea

Wh- clause: What he did came as a complete surprise to me.

The outcome

Object

That clause: I know that it was a shock.

the plan

Wh- clause: I know what he did came as a shock.

the problem

Object of a preposition

That clauses cannot be used as objects of prepositions.

Wh- clause: I asked him about what had happened.

the problem

Predicate nominative

*That-*clause: The problem was that we didn't have enough time to finish.

the effort

Wh- clause: The question always is how much it will cost.

the cost

EXERCISE



Each of the following sentences has a blank space where a noun belongs. Use the test abstract nouns effort, plan, success, idea, cost, problem, or outcome to determine whether or not noun clauses could be used in that space. If the abstract nouns do not make sense, write "no noun clause." If they do make sense, write in one of the test abstract nouns and confirm your answer by writing both a that clause and a wh-clause in the space provided. (After prepositions, you can only use wh- noun clauses.) The first question is done as an example.

The problem came as a shock to me.

That the test was today came as a shock to me.	
What it would cost came as a shock to me.	
1. The test results confirmed	
2. Everybody was surprised by	
3. Our friends told us	
4. The proposal attracted	
5. The funny thing was	
6. We were all very worried about	
7. The angry crowd attacked	

8.	struck all of us as odd.
9.	We need to talk about
10.	stepped briskly onto the stage.

There is one additional place where *that* clauses can be used: as the complements of certain predicate adjectives. For example:

I am happy that things worked out for you.

The kids were upset that we had to cancel the picnic.

I am certain that it will be OK.

What makes these particular *that* clauses so unusual is that they do not play a noun role. We cannot replace them with *it*, as we would expect:

I am happy that things worked out for you.

X it

The kids were upset that we had to cancel the picnic.

X it

I am certain that it will be OK.

X it

There are two groups of predicate adjectives that permit *that* clauses. By far the largest group are predicate adjectives that describe an attitude or state of mind. For example: *amused*, *aware*, *grateful*, *surprised*, *worried*. A much smaller group are predicate adjectives that express certainty. For example: *confident*, *convinced*, *sure*.

EXERCISE



The following sentences all contain that clauses used as adjective complements. However, some of the adjective complements have been incorrectly used with predicate adjectives that do not accept that clause complements. Underline each that clause and then label the that clause as "grammatical" or "ungrammatical." The first question is done as an example.

The company was unfair that so many people were laid off.

Ungrammatical

- 1. John is always sure that he is right.
- 2. I am not happy that things turned out the way they did.
- 3. We are ready that it is time to go.
- 4. The waiter was positive that I had ordered the seafood special.
- 5. The coach was disappointed that the team had made so many mistakes.

- 6. I am aware that we made a commitment to them.
- 7. The senator was irritated that the reporter had asked such difficult questions.
- 8. Frankly, he is still convinced that he did the right thing.
- 9. The recommendation was vague that the project was going to be approved.
- 10. He was really hurt that so few people turned up for his retirement party.

That clauses

That clauses (unlike *wh*- clauses) are built in a very simple manner. The introductory word *that* is followed by a statement in normal sentence word order:

That clause = *that* + statement

The simplicity of *that* clauses means that nonnative speakers have relatively few problems with them. Our discussion will focus on two unusual aspects of *that* clauses that do cause problems: deleted *that* and transposed or shifted *that* causes.

Deleted that

When *that* clauses are the objects of verbs or the complements of predicate adjectives, *that* is often deleted. (In fact, in conversation *that* is deleted about 75 percent of the time.) For example:

Object of linking verbs

I expect that we will hear from them soon.

He promised that they would give us a call tonight.

I sure wish that it would stop raining.

Complement of predicate adjectives

We are all happy that you are here.

He is convinced that the other driver caused the accident.

I am quite aware that there is a problem.

Deleting the introductory *that* from the beginning of *that* clauses poses a special problem for nonnative speakers because the introductory *that* is the key signal that marks the beginning of a *that* clause. When this flag word is deleted, it is much more difficult to recognize the presence of a *that* clause.





Underline the that clauses in the following sentences. Confirm your answer by inserting the missing that. The first question is done as an example.

Everyone knew they would have to extend the deadline they initially set.

Everyone knew *that* they would have to extend the deadline they initially set.

1. Just pretend you didn't hear what they said.
2. We were worried you didn't get our phone message.
3. I guess you were right after all.
4. I'm not sure we can afford to do it.
5. We all realize the economy is struggling.
6. His parents were grateful he wasn't seriously injured in the accident.
7. You should forget I said anything about it.
8. We insist you all stay for dinner.
9. Everyone is pleased things turned out the way they did in the end.
10. I'm sure they would deny they ever made a mistake.

Transposed or shifted that clauses

English speakers are uncomfortable with long or complicated *that* clauses playing the role of subject. In fact 80 percent of the time, subject *that* clauses are transposed or shifted to the end of the sentence. An "empty" or "dummy" *it* is used as a place holder in the now vacated subject position. Here are some examples, first with the *that* clause in its original subject position and then with the *that* clause in its shifted position:

That our team might actually win seemed a miracle.

Shifted

It seemed a miracle that our team might actually win.

Original

That the operation was over so quickly.

Shifted

It came as a big relief that the operation was over so quickly.

If the main verb in the sentence is a linking verb followed by a predicate adjective that expresses certainty or makes a value statement, then we shift the subject *that* clause nearly 100 percent of the time. For example:

Original	That we were in real trouble	
	became all too clear.	
Shifted	It became all too clear that	
	we were in real trouble.	
Original	That your parents could come	
	for the weekend was nice.	
Shifted	It was nice that your parents	
	could come for the	
	weekend.	

EXERCISE

Underline subject that clauses in the following sentences, then shift the subject that clauses to the end of the sentence and replace the subject with it. The first question is done as an example.

111	at tuition costs have risen so much is shocking.
It i	s shocking that tuition costs have risen so much.
1.	That George was going to quit didn't surprise anyone.
2.	That humans originated in Africa is now generally accepted.
3.	That Alice and Frank broke up came as a big shock to all their friends.
4.	That parents understand how to correctly install infant car seats is essential.
5.	That I did so well on the project really helped my final grade.
6.	That our costs were getting out of control became increasingly evident.

7. That he takes such big chances is not OK.

- 8. That my driver's license had expired completely escaped my attention.
- 9. That they would get upset about it is quite understandable.
- 10. That texting while you are driving is really dangerous is common knowledge.

Wh- clauses

Wh- clauses are noun clauses that begin with *wh*- words. There are two types of *wh*- words: pronouns and adverbs. Most of the *wh*- words also have a compound form ending in *-ever*. Here is the complete list.

Pronouns

who whoever whom whomever

whose

what whatever which whichever

Adverbs

where wherever when whenever how however

how often, how much, how far, how long . . .

why

The internal structure of *wh*- clauses is complex. This complexity leads to mistakes because the more complex a grammatical structure is, the more

difficult it is for us to monitor that structure for correctness. All noun clauses are difficult because they are abstract sentences embedded as nouns inside another sentence. *Wh*- clauses are especially difficult because *wh*-clauses are formed by a movement rule that shifts the *wh*- word from its normal position to the beginning of the *wh*- clause. This rule is doubly complicated because the movement rule is conditional. That is, under certain conditions the *wh*- word moves and under other conditions it does not move. Most errors involving *wh*- clauses are a direct consequence of the complexities of moving the *wh*- word.

In this discussion we will initially focus on two areas where *wh*- word movement is most likely to cause problems for nonnative speakers (and not a few native speakers as well): *who* or *whom*, and using question word order in *wh*- noun clauses. Finally, we will look at an odd kind of reduced *wh*- noun clauses: *wh*- infinitive phrases.

Who or whom?

Who and whom are unique among the wh- words in that they have different forms depending on their grammatical role: who is used for subjects, and whom is used for objects of verbs and objects of prepositions. In discussing who and whom, we must be careful to distinguish between the role of who and whom INSIDE the wh- clause and the role the entire wh- clause plays in the main sentence. To see the problem, ask yourself which of the following sentences is correct—should it be (1) whoever or (2) whomever?

- **1.** We will be glad to talk to **whoever** shows up at the meeting.
- **2.** We will be glad to talk to **whomever** shows up at the meeting.

The answer is (1) *whoever*. To understand why, we need to think of the *wh*- clause as an island cut off from the rest of the main sentence. On the island, *whoever* is the subject of the verb *shows up*. This subject-verb relationship has nothing to do with anything outside the island. In the main sentence, the verb is *talk to*. The object of the verb *talk to* is the ENTIRE *wh*- noun clause *whoever shows up at the meeting*. In other words, the

entire noun clause is a single unit, an island, and this entire island is the object of the main verb, not some particular noun inside the island. The verb *talk to* cannot get onto the island to single out *whomever* to be its object.

A good way to decide between *who* and *whom* is to put parentheses around the *wh*- clause to remind ourselves that it is an island. Looking only inside the island, ask yourself whether the *wh*- word is or is not the subject of the verb inside the island. If it is the subject, the *wh*- word has to be the subject form *who* or *whoever*. If it is not the subject, the *wh*- word has be to the object form *whom* or *whomever*.

Here is an example of this technique:

Did you find out **who/whom** they wanted to talk to?

The first step is to put parentheses around the *wh*- noun clause:

Did you find out (**who/whom** they wanted to talk to)?

Then find out whether or not the *wh*- word is the subject of the verb inside the parentheses. In our example, clearly the *wh*- word is not the subject because the pronoun *they* is. Therefore, we must use *whom* rather than *who*. Note that this test does not need to discover what role the *wh*- word actually plays. All we are interested in is the simple question of whether or not the *wh*- word is the subject. The answer to that question tells us all we need to know to decide between *who* and *whom*.



Put parentheses around the entire wh- clause. Underline the subject of the verb in parentheses. Then cross out the incorrect wh- word. The first question is done as an example.

I as	ked (who /whom <u>he</u> would pick for the job).
	Did the reporters ever find out who/whom the police arrested?
2. V	Ve will help whoever/whomever asks for help.
3. S	She asked him who/whom he had seen at the reception.
4. I	will play whoever/whomever wins the game this afternoon.
	f I were you I wouldn't care much about who/whom she lated in high school.
	Whoever/whomever the bride picks will cater the wedding eception.
	ou will have to be whoever/whomever the director casts you as.
8. I	just realized who/whom that man was talking about.
	Whoever/whomever they pick for the job is going to have to lo a lot of traveling.

10. They always reserve some seats for whoever/whomever comes into the session late.

Using wh- question word order in wh- noun clauses

By far the most common error that nonnative speakers make (both beginners and advanced students) is that they use the inverted verb word order of *wh*- questions (also called information questions) in *wh*- noun clauses. Here are some examples:

Wh- question **Who is** that man?

Incorrect *wh*- clause X I know <u>who is that man.</u>
Correct *wh*-clause I know <u>who that man is.</u>

Wh- question What was the problem? Incorrect wh- clause X I knew what was the

problem.

Correct *wh*-clause I knew <u>what the problem</u>

was.

Wh- question Where should we go?

Incorrect *wh*- clause X I know <u>where should we</u>

g<u>o</u>.

Correct *wh*-clause I know <u>where we should go</u>.

As you can see, the difference between *wh*- questions and *wh*- noun clauses in the above examples is that the verb in the *wh*- questions has been moved in front of the subject of the question. In the *wh*- noun clauses, the verb must stay in its normal position following the subject. The simplest way to monitor *wh*- noun clauses is to be sure that the verb FOLLOWS the subject. For example, which of the two *wh*- noun clauses below is wrong and which is correct?

- **1.** I asked them what was the problem.
- **2.** I asked them what the problem was.

Let's look at the word order of the subjects and verbs:

- 1. I asked them (what $\frac{\text{was the problem}}{\text{verb}}$ subject
- 2. I asked them (what the problem was). subject verb

Example (1) is incorrect because the verb is in front of the subject. Example (2) is correct because the verb follows the subject.

EXERCISE



Put parentheses around the wh- noun clauses in the following sentences. Underline and label the subjects and verbs in the wh- noun clauses. If the word order is correct, write "correct." If the word order is wrong, write "incorrect" and make the necessary corrections. The first question is done as an example.

We all wondered (where <u>was</u> <u>the pizza</u> we had ordered). *Incorrect*

(where the pizza we had ordered was)

- 1. How should we pay for it was the big question.
- 2. They wondered where could they find an ATM.

3. Do you know why is it so hot in here?
4. Just listen to what are you saying!
5. The newspapers all reported what Senator Blather said.
6. The judge told the jury what could they consider as evidence.
7. How had they behaved offended everyone there.
8. When was the data collected could make a big difference.
9. I couldn't imagine whom was he talking about.
10. Could you figure out what was he saying?

Wh- infinitive phrases

Infinitive phrases are derived from complete sentences. (See Chapter 14, "Infinitives," for details.) *Wh*- infinitives differ from normal infinitives because *wh*- infinitives are derived from *wh*- noun clauses rather than free-standing complete sentences. To see the relationship of *wh*- noun clauses and *wh*- infinitives, compare the following:

Wh - noun clause: I didn't know where I should go for help.

Wh- infinitive: I didn't know where to go for help.

As you can see, the *wh*- infinitive differs from its underlying *wh*- clause in two ways: the subject of the *wh*- clause has been deleted and the tensed verb *should go* has been changed to the infinitive *to go*. Here are some more examples of *wh*- noun clauses and their corresponding *wh*- infinitives playing all the main noun roles:

Subject

Wh- noun clause: Whom we should invite to a

wedding is always a

problem.

Wh- infinitive: Whom to invite to a wedding

is always a problem.

Object of a verb

Wh- noun clause: I didn't know where I should

go for help.

Wh- infinitive: I didn't know where to go for

help.

Object of a preposition

Wh- noun clause: We talked about how we

should solve the problem.

Wh- infinitive We talked about how to solve

the problem.

Predicate nominative

Wh- noun clause: Our immediate problem was

how we could start the car.

Wh- infinitive: Our immediate problem was

how to start the car.

EXERCISE



Underline the wh- noun clauses in the following sentences. Rewrite the wh- noun clause as a wh- infinitive. The first question is done as an example.

I was really worried about what I should say to her.

I was really worried about what to say to her .

- 1. Her father showed him how he could replace the window.
- 2. I found out where I could get really good pizza.
- 3. Where we should go on vacation became a topic for heated debate.
- 4. They worried about how much they should charge per hour.
- 5. The committee's main concern was whom they should nominate.
- 6. The new guidelines spell out what you should do in an emergency.
- 7. It is hard to know what one should expect with a group of teenagers.

8.	There were divided opinions on what we should do.
9.	You must choose whom you want to believe.
10.	When we should schedule the conference depends completely on people's schedules.

Answer key

1 Noun plurals

1.1

- 1. delays
- 2. tools
- 3. stones
- 4. flies
- 5. necks
- 6. switches
- 7. libraries
- 8. paths
- 9. guesses
- 10. valleys

- 1. clocks /s/
- 2. hedges /əz/
- 3. colleagues /z/
- 4. phones /z/
- 5. allowances /əz/

	6. songs /z/
	7. rivers /z/
	8. moths /s/
	9. trees /z/
	10. mists /s/
	11. garages /əz/
	12. boxes /əz/
	13. loves /z/
	14. tricks /s/
	15. zoos /z/
1.3	
	1. teeth
	2. loaves
	3. geese
	4. shelves
	5. oxen
	6. trout
	7. knives
	8. mice
	9. wolves
	10. cliffs (trick question: the <i>f</i> to <i>v</i> rule does not apply to <i>ff</i>)
1.4	
	1. stimula
	1. Sulliula

- 2. memoranda
- 3. syllabi
- 4. spectra
- 5. consortia

1-5

Abstractions: charity, hope, knowledge; Academic fields: geology, literature; Food: cheese, pepper, rice; Gerunds: laughing, sleeping, talking; Languages: Chinese, Russian; Liquids and gases: beer, coffee, oxygen; Materials: glass, gold, wool; Natural phenomena: gravity, time; Sports and games: football, poker; Weather words: snow, sunshine

2 Possessive nouns and personal pronouns

- 1. mouse's; mice; mice's
- 2. thief's; thieves; thieves'
- 3. child's; children; children's
- 4. goose's; geese; geese's
- 5. ox's; oxen; oxen's
- 6. deer's; deer; deer's
- 7. foot's; feet; feet's
- 8. tooth's; teeth; teeth's
- 9. fish's; fish; fish's
- 10. wolf's; wolves; wolves'

- 1. it is; it's
- 2. it is; OK
- 3. it is; its
- 4. it is; it's
- 5. it is; its
- 6. it is; it's
- 7. it is; OK
- 8. it is; its
- 9. it is; OK
- 10. it is; it's

- 1. a week's postponement (5) measurement
- 2. Joan's friends (2) association
- 3. John's interference with another player (4) action
- 4. Sally's lunch (1) possession
- 5. the court's refusal (4) action
- 6. Jason's cheerful nature (3) attribute
- 7. the couples' friends and relatives (2) association
- 8. a week's vacation (5) measurement
- 9. the judge's decisions (4) action
- 10. everyone's investments (1) possession

2.4

1. the duration of two years

- 2. ungrammatical
- 3. the recommendation of the lawyer
- 4. the status of the yen
- 5. the runway of the airport
- 6. ungrammatical
- 7. ungrammatical
- 8. ungrammatical
- 9. the firmness of the tissue
- 10. ungrammatical

3 Articles and quantifiers

- 1. the checks: defined by modifiers
- 2. the equator: uniqueness
- 3. the necklace: defined by modifiers
- 4. the windshield wiper: normal expectations
- 5. the capital: uniqueness
- 6. the memo: defined by modifiers
- 7. the Internet: uniqueness
- 8. the boat: previous mention
- 9. the menus: normal expectations
- 10. the verbs: defined by modifiers
- 11. the performance: previous mention
- 12. the bus: defined by modifiers

- 13. the sand: normal expectations
- 14. the package: previous mention
- 15. the mole: defined by modifiers

- 1. some rain
- 2. a note
- 3. a page
- 4. some pages
- 5. some circumstances
- 6. a reservation
- 7. some advice
- 8. a suggestion
- 9. some disappointment
- 10. some progress

- 1. some reporters
- 2. any concern
- 3. some rice
- 4. any brown rice
- 5. some big mountains
- 6. any encouragement
- 7. some responses
- 8. any choices

- 9. some gas
- 10. any gas

- 1. some clean shirts
- 2. any remorse
- 3. any impression
- 4. some errors
- 5. any idea
- 6. any passengers
- 7. some games
- 8. any ballots
- 9. any passenger trains
- 10. some professors

- 1. Did they come to any agreement about the contract?
- 2. Did any cars get stuck in the snow?
- 3. Are there any direct flights left?
- 4. Did he order any soup?
- 5. Was there any frost during the night?
- 6. She didn't have any congestion this morning.
- 7. They won't take any time off.
- 8. There aren't any apartments available.
- 9. I didn't see any empty boxes at the grocery store.

10. I haven't had any pain in my wrist.

3.6

- 1. some sunshine: noncategorical
- 2. sunshine: categorical
- 3. bridges: categorical
- 4. assignments: categorical
- 5. the last assignment: noncategorical
- 6. engines: categorical
- 7. location: categorical
- 8. a new location: noncategorical
- 9. a freeze: noncategorical
- 10. failure: categorical

- 1. an answer
- 2. Ø cheese
- 3. some cheese
- 4. Ø live performances
- 5. some TV channels
- 6. Ø traveling
- 7. Ø conferences
- 8. some locations
- 9. Ø sea birds
- 10. a glass of water

- 1. many ducks
- 2. much coffee
- 3. many high schools
- 4. a lot of flu cases
- 5. much patience
- 6. many replacement parts
- 7. much snow
- 8. a lot of grief
- 9. much time
- 10. a lot of concern

- 1. little relief
- 2. any judges
- 3. few buildings
- 4. little confidence
- 5. any food
- 6. any pictures
- 7. little assistance
- 8. any pilots
- 9. little pride
- 10. any messages

- 1. less pressure
- 2. fewer job openings
- 3. less floor space
- 4. less paperwork
- 5. less inflation
- 6. fewer accidents
- 7. fewer steps
- 8. less time
- 9. fewer deaths
- 10. less light

4 Adjectives

- 1. ancient: more/most
- 2. modern: more/most
- 3. silly: -er/-est
- 4. civil: more/most
- 5. friendly: more/most; -er/-est
- 6. ready: -er/-est
- 7. common: more/most
- 8. dreadful: more/most
- 9. shallow: -er/-est
- 10. mindless: more/most
- 11. private: more/most

- 12. recent: more/most
- 13. sincere: more/most
- 14. tiring: more/most
- 15. easy: -er/-est

- 1. the (discouraging/discouraged) team
- 2. a very (<u>tempting</u>/tempted) offer.
- 3. the (recording/recorded) message
- 4. a new (<u>recording</u>/recorded) machine
- 5. a (respecting/respected) lawyer
- 6. a (deserting/<u>deserted</u>) island
- 7. a very (<u>moving</u>/moved) speech
- 8. Napoleon's (retreating/retreated) army
- 9. the (restricting/restricted) area
- 10. the (existing/existed) building
- 11. the (<u>striking</u>/struck) employees
- 12. the (damaging/damaged) curtains
- 13. a (passing/passed) taxi
- 14. a very (<u>encouraging</u>/encouraged) response
- 15. the (attempting/attempted) coup

5 Verb forms and tenses

- 1. will be cleaning
- 2. have stayed
- 3. were attracting
- 4. will be expanding
- 5. had adopted
- 6. will be emerging
- 7. should be delivering
- 8. might have heard
- 9. are threatening
- 10. couldn't have seen

- 1. had been proposing
- 2. has been affecting
- 3. will have been claiming
- 4. had been repairing
- 5. had been issuing
- 6. have been having
- 7. had been hoping
- 8. should have been preparing
- 9. might have been staying
- 10. have been having

5.3

1. present progressive

- 2. present perfect
- 3. future progressive
- 4. past perfect progressive
- 5. future progressive
- 6. simple present
- 7. future perfect progressive
- 8. present perfect
- 9. present perfect progressive
- 10. future progressive

- 1. should have been (past modal perfect)
- 2. will be continuing (future progressive)
- 3. must have been (present modal perfect)
- 4. have been hearing (present perfect progressive)
- 5. must be talking (present modal progressive)
- 6. have been having (present perfect progressive)
- 7. should have been studying (past modal perfect progressive)
- 8. have been being (present perfect progressive)
- 9. should have had (past modal perfect)
- 10. might have been being (past modal perfect progressive)

6 Talking about present time

- 1. She misses
- 2. You are missing
- 3. He is avoiding
- 4. Her company publishes
- 5. She is teaching
- 6. He always enjoys
- 7. I am coming down
- 8. We are thinking
- 9. He always puts on
- 10. I am facing

- 1. Exercise **reduces** (assertion)
- 2. moon **determines** (fact)
- 3. Health insurance **costs** (assertion)
- 4. We always **get** (habitual)
- 5. Water **covers** (fact)
- 6. they **drive** (fact)
- 7. People seldom **save** (assertion)
- 8. increase in inflation **proves** (assertion)
- 9. we watch (habitual)
- 10. A decision by the supreme court **binds** (fact)

6.3

1. am counting

- 2. dislikes: stative
- 3. is threatening
- 4. want: stative
- 5. is finding
- 6. is examining
- 7. consists: stative
- 8. is reviewing
- 9. contains: stative
- 10. know: stative

- 1. states: narrative
- 2. begins: narrative
- 3. closes: future
- 4. ends: narrative
- 5. are: narrative
- 6. spend: future
- 7. close: narrative
- 8. is: future
- 9. is: narrative
- 10. sets: future

- 1. ungrammatical
- 2. They **have studied** together all this semester.

- 3. The company **has lost** money ever since the recession began.
- 4. ungrammatical
- 5. We **have** always **discussed** our differences openly.
- 6. They **have worked** on the project ever since it was first approved.
- 7. ungrammatical
- 8. ungrammatical
- 9. ungrammatical
- 10. They **have** always **argued** over it.

- 1. has collected: (3) completed action
- 2. has administered: (1) continuous activity
- 3. have spoken: (2) immediate past action
- 4. has fixed: (1) continuous activity
- 5. has stepped: (2) immediate past action
- 6. have accomplished: (3) completed action
- 7. has rained: (1) continuous activity
- 8. has kept: (3) completed action
- 9. have urged: (1) continuous activity
- 10. have figured: (2) immediate past action

7 Talking about past time

7.1

1. knit

- 2. cut
- 3. fit
- 4. quit
- 5. let
- 6. split
- 7. shut
- 8. wet
- 9. bid
- 10. rid

- 1. turned: past time
- 2. could: polite
- 3. graduated: past time
- 4. were: hypothetical
- 5. didn't: past time
- 6. did: polite
- 7. got: hypothetical
- 8. concluded: past time
- 9. quit: hypothetical
- 10. could: polite

- 1. closed had closed
- 2. was had been

- 3. used had used
- 4. confirmed had already confirmed
- 5. made had made
- 6. closed had already closed
- 7. spent had already spent
- 8. looked had looked
- 9. made had made
- 10. come had come

8 Talking about future time

8.1

- 1. shouldn't fear: main verb
- 2. must <u>have</u> adjusted: perfect helping verb
- 3. I'll <u>have</u>: main verb
- 4. will <u>be</u> retiring: progressive helping verb
- 5. must <u>have</u> noticed: perfect helping verb
- 6. will invite: main verb
- 7. will <u>be</u>: main verb
- 8. must <u>be</u> going: progressive helping verb
- 9. will <u>have</u> cost: perfect helping verb
- 10. might be dropping: progressive helping verb

8.2

1. may: (1) prediction

- 2. may: (4) permission/request
- 3. can: (5) capability
- 4. might: (1) prediction
- 5. should: (2) obligation
- 6. should: (1) prediction
- 7. must: (3) necessity, but also: (2) obligation
- 8. shall: (4) permission/request
- 9. may: (5) capability
- 10. won't: (1) prediction

8-3

- 1. you **can** do it.
- 2. devices **should** meet
- 3. we will meet
- 4. it **might** rain
- 5. they **could** make
- 6. I **would** be happy
- 7. you **may** go outside
- 8. devices **shall** meet
- 9. animals **can** take care
- 10. We **will** keep

- 1. storm is drifting
- 2. he is coming

- 3. Christmas falls
- 4. I am taking
- 5. none
- 6. When does the office open?
- 7. banks close
- 8. they are catching
- 9. none
- 10. we are getting

9 Causative verbs

9.1

- 1. raising tobacco
- 2. rise before noon
- 3. rates have been rising
- 4. raise the money
- 5. raised the anchor
- 6. raised in California (passive)
- 7. raise the ceiling
- 8. rising tide (adjective derived from present participle)
- 9. skirt length rises
- 10. eyebrows were raised (passive)

9.2

1. please sit

- 2. set my keys3. sit next to the door4. have not been set (passive)5. I'm sitting
- 6. the fort sits
- 7. set the coffee
- 8. his face set (passive)
- 9. everyone was sitting
- 10. Has the agenda been set? (passive)

- 1. lie back
- 2. had lain
- 3. she laid
- 4. had been laid (passive)
- 5. was lying
- 6. must lay
- 7. town lies
- 8. best laid plans
- 9. he lay back
- 10. have been lying around

- 1. to turn
- 2. to take

- 3. hurry
- 4. to brush
- 5. return
- 6. to reject
- 7. be
- 8. to pull
- 9. trim
- 10. do

10 The passive

- 1. were helping: the past participle verb form is missing
- 2. had been met: passive
- 3. has appeared: be as a helping verb is missing
- 4. will be continued: passive
- 5. have learned: *be* as a helping verb is missing
- 6. should have been taken: passive
- 7. are making: the past participle verb form is missing
- 8. must have been lost: passive
- 9. are carrying: the past participle verb form is missing
- 10. will be believed: passive

1. An answer will be wanted by them immediately.

pres base past form part

2. A new pet is being chosen by the kids.

pres base past form part

3. The data has been entered in the wrong column by them.

pres past past part

4. The accident should have been investigated by the police.

past base past past form part part

5. A new offer has been made by them.

pres past past part

6. Too much time is being lost by them.

pres pres past part part

7. The meeting <u>could have been postponed</u> by them.

past base past past form part part

8. The car will not be being used by me tomorrow.

pres form part part base pres past

9. A new motion might have been filed by their lawyers.

past base past past form part part

10. The train should have been taken by them.

past base past past form part part

10.3

- 1. have been issued: (2) impersonal entity or institution
- 2. was made: (1) unknown or unknowable agent
- 3. has been sent: (4) agent withheld because embarrassing or awkward
- 4. is often misspelled: (3) universal or generalized agent
- 5. had been covered: (1) unknown or unknowable agent
- 6. were always told: (3) universal or highly generalized agent
- 7. has been rejected: (4) agent withheld because embarrassing or awkward
- 8. is more often praised: (3) universal or highly generalized
- 9. has been closed: (2) impersonal entity or institution
- 10. was filmed: (1) unknown or unknowable agent

10.4

1. The doctor offered several alternative treatments.

- 2. The children had grown the tomatoes in our garden.
- 3. The Chief Justice was administering the oath of office.
- 4. Everyone had learned a valuable lesson.
- 5. The people in the neighborhood should have alerted the police.
- 6. An MRI scan first identified the tumor.
- 7. A large corporation was buying out the company.
- 8. The local paper would have covered the accident.
- 9. Fortunately, the Coast Guard rescued the crew.
- 10. Someone had forced open the door during the night.

- 1. I got selected to give the introduction.
- 2. ungrammatical
- 3. All of us got sunburned on our camping trip.
- 4. They got pulled out of the ditch by a tow truck.
- 5. ungrammatical
- 6. Did all of the items get sold?
- 7. ungrammatical
- 8. Didn't their e-mail get answered?
- 9. Did she get hurt in the accident?
- 10. ungrammatical

11 The structure of adjective clauses

- 1. Use the desk (that) is next to the window for now.
- 2. I finally got the mosquito (that) had bothered me all night.
- 3. We searched for a place (where) we could cross the river.
- 4. I wanted you to meet the people (who) were so helpful during the power outage.
- 5. Let's pick a time (when) we can all meet.
- 6. I can't stand the sugary cereal (that) the kids eat.
- 7. I only know the people in the building (who) work in finance.
- 8. My parents live in a little town (<u>where</u>) everyone knows everyone <u>else</u>.
- 9. The symptoms (<u>that</u>) I had were pretty typical.
- 10. It was a period (<u>when</u>) everything seemed to go wrong all at <u>once</u>.

- 1. whom: object
- 2. that: object
- 3. whose: possessive
- 4. who: subject
- 5. that: subject
- 6. whose: possessive
- 7. where: spatial
- 8. that: object of preposition
- 9. that: object of preposition
- 10. that: object

- 1. We learned that from the students **whom** we met on the campus tour.
- 2. The police were searching the area where the campers had last been seen.
- 3. I remember the day when she was born.
- 4. He is a person **whom** one could always turn to.
- 5. I will introduce you to the teacher whose class you will be taking.
- 6. Two thousand three was the year when they were married.
- 7. Do you know the place where they are planning to meet?
- 8. Unfortunately, he is a man **whom** no one can depend on.
- 9. She is the author **whose** book we are reading in my literature class.
- 10. They visited Sutter's Mill where gold was first discovered in California.

- 1. We really like the color **that** you painted the living room.
- 2. The children whom we saw must belong to the couple next door.
- 3. The time when we were supposed to meet will not work after all.
- 4. The food **that** they serve in the cafeteria would choke a goat.
- 5. Everyone hopes that the place **where** we want to meet is still available.
- 6. We talked to the young couple whom you told us about.
- 7. The defense challenged the evidence **that** the prosecution presented at the trial.

- 8. They were happy to accept the offer **that** we had agreed on.
- 9. The dean congratulated the seniors **whom** the department chairs had nominated.
- 10. We ended up buying the place where the real estate agent had taken us.

- 1. The gate <u>that</u> we had driven through earlier was closed by the police. The gate <u>through which</u> we had driven earlier was closed by the police.
- 2. The story <u>that we reported on last night</u> has become national news. The story <u>on which</u> we reported last <u>night</u> has become national news.
- 3. The people **whom** we made friends with invited us over for dinner. The people **with whom** we made friends invited us over for dinner.
- 4. We made an offer on the apartment **that** we looked at <u>yesterday</u>. We made an offer on the apartment **at which** we looked <u>yesterday</u>.
- 5. We finally resolved the issues **that** we had been fighting about for some time. We finally resolved the issued **about which** we had been fighting for some time.
- 6. We had to reconsider the items **that** we had not budgeted for. We had to reconsider the items **for which** we had not budgeted.
- 7. He was finally given the reward <u>that</u> he was entitled to. He was finally given the reward <u>to which</u> he was entitled.
- 8. I brought up the issues **that** we had talked about before. I brought up the issues **about which** we had talked before.

- 9. We went back to the doctor **whom** we had previously consulted with. We went back to the doctor **with whom** we had previously consulted.
- 10. We bought the house <u>that</u> <u>my parents had lived in</u>. We bought the house <u>in which</u> <u>my parents had lived</u>.

12 Restrictive and nonrestrictive adjective clauses

12.1

- 1. Nonrest: My car, which is fifteen years old, has . . .
- 2. Rest: The car <u>that is in front of us</u> is leaking oil badly.
- 3. Nonrest: . . . father, who seemed very anxious to talk to you.
- 4. Nonrest: . . . my high school math teacher, whom I hadn't seen in years.
- 5. Rest: The math teacher <u>who taught me algebra in the ninth grade</u> did . . .
- 6. Nonrest: The Congo River, <u>which crosses the equator twice</u>, flows . . .
- 7. Rest: There is only one man in town who can repair foreign cars.
- 8. Rest: The people whom we met at lunch seemed very nice.
- 9. Rest: The town where they live is about . . .
- 10. Nonrest: A police officer, who seemed to come out of nowhere, stopped . . .

12.2

1. The first layer of paint, **which** was a white undercoat, dried in less than an hour.

- 2. The snowstorm \emptyset we had been worrying about turned out to be nothing.
- 3. He called a meeting **that** is in conflict with an important client session.
- 4. The mouse came out of a hole \emptyset I had never even noticed before.
- 5. My workday, <u>which</u> was <u>pretty long to begin with</u>, was extended thirty minutes.
- 6. His temperature, **which** had now climbed to 103 degrees, was beginning to scare us.
- 7. We need to rent a truck **that** is big enough to hold all this stuff.
- 8. During the concert, my cell phone, which I had forgotten to turn off, rang loudly.
- 9. He swatted hopelessly at a mosquito **that** was buzzing around our heads.
- 10. The only menus \emptyset the restaurant had were in Italian.

- 1. The course, which is required for all new employees, is offered every month.
- 2. The books <u>that are</u> <u>required for the course</u> may be purchased at the office.
- 3. Drivers who are renewing their licenses after January 1 must take an eye exam.
- 4. We talked to the reporter who was covering the story.
- 5. All of the children who were born after 2004 have been vaccinated.
- 6. He is always looking for stocks <u>that are</u> <u>selling at historically low</u> <u>prices.</u>

- 7. The company, which was once nearly destroyed by labor disputes, is now doing well.
- 8. The mechanic found the problem that was causing the car to suddenly lose power.
- 9. Sunlight that was reflected off the building was blinding drivers on the highway.
- 10. Her first book, which was published when she was only twenty, became a bestseller.

- 1. The new apple, <u>developed to be pest-resistant</u>, has proved a commercial success. <u>Developed to be pest-resistant</u>, the new apple has proved a commercial success.
- 2. Many college students, <u>living on their own for the first time</u>, incur far too much debt. <u>Living on their own for the first time</u>, many college students incur far too much debt.
- 3. She, <u>rushing to answer the phone</u>, slipped on the rug and fell. <u>Rushing to answer the phone</u>, she slipped on the rug and fell.
- 4. Someone <u>walking past the house</u> noticed the smoke. Cannot move: restrictive participial phrase
- 5. I, <u>having no background in the matter whatsoever</u>, stayed out the debate. <u>Having no background in the matter whatsoever</u>, I stayed out of the debate.
- 6. Children just beginning to walk cannot be left alone for a minute. Cannot move: restrictive participial phrase
- 7. The man, <u>stopping dead in his tracks</u>, stared at us in amazement. <u>Stopping dead in his tracks</u>, the man stared at us in amazement.
- 8. A person <u>involved in the dispute</u> cannot offer an impartial opinion. Cannot move: restrictive participial phrase

- 9. We, <u>presented with such an unusual opportunity</u>, decided to act at once. <u>Presented with such an unusual opportunity</u>, we decided to act at once.
- 10. The police, <u>acting on an anonymous tip</u>, arrested the gang leader. <u>Acting on an anonymous tip</u>, the police arrested the gang leader.

13 Gerunds

13.1

Note: Confirmation answers will vary.

- 1. Gerund: **The outcome** proved that we were capable of doing the job. Confirmation: **Winning** the contract proved that we were capable of doing the job.
- 2. No gerund: X **The outcome** wished that we had more time.
- 3. Gerund: They need to encourage **success**. Confirmation: They need to encourage **finishing** their work on time.
- 4. Gerund: I am very worried about **the outcome**. Confirmation: I am very worried about **having** so much to do.
- 5. No gerund: X John offered to drive **the problem** to the airport.
- 6. Gerund: Can you explain **the problem**? Confirmation: Can you explain **missing** such an obvious opportunity?
- 7. Gerund: We fully support **the effort**. Confirmation: We fully support **seeing** the dentist on a regular basis.
- 8. Gerund: I argued against **the idea.** Confirmation: I argued against **cutting** the budget so much.
- 9. No gerund: X The kids ate **success** for breakfast this morning.

10	O. Gerund: The media dismissed the idea as unimportant. Confirmation: The media dismissed passing the reform act as unimportant.
13-2	
1.	Finishing my thesis on time required some real sacrifices.
	It
2.	You need to think about taking some time off.
	it
3.	I really enjoy working in my garden.
	it
4.	He insisted on paying the bill.
	it
5.	They are not happy about <u>having to attend a seven o'clock meeting</u> .
	it
6.	Enjoying one's work is the key to job satisfaction.
	It
7.	I couldn't stand taking all those statistics classes.
	it
8.	He felt a lot better after taking a nap.
	it
9.	Taking Latin is really good for improving one's vocabulary.
	It it
10.	Getting the early flight will avoid getting stuck in traffic.
	It it

1. Every CEO's dream is beating performance expectations.

Answer: Gerund

It substitution test: Every CEO's dream is beating performance expectations.

it

every CEO's dream = beating performance expectations

Past-tense sub test: X Every CEO's dream beat performance expectations.

2. My English assignment is summarizing a chapter of the book.

Answer: Gerund

It substitution test: My English assignment is summarizing a chapter of the book.

it

my English assignment = summarizing a chapter of the book

Past-tense sub test: X My English assignment summarized a chapter of the book.

3. A concern of every city in the Southwest is getting enough water.

Answer: Gerund

It substitution test: A concern of every city in the Southwest is getting enough water.

it

a concern of every city in the Southwest = getting enough water

Past-tense sub test: X A concern of every city in the Southwest got enough water.

4. John is getting pretty good at playing tennis.

Answer: Progressive

It substitution test: John is getting pretty good at playing tennis.

X it

X John = getting pretty good at playing tennis

Past-tense sub test: John got pretty good at playing tennis.

5. My problem is remembering everything I am supposed to do.

Answer: Gerund

It substitution test: My problem is remembering everything I am supposed to do.

it

my problem = remembering everything I am supposed to do

Past-tense sub test: X My problem remembered everything I am supposed to do.

6. Most American companies are providing adequate health insurance.

Answer: Progressive

It substitution test: Most American companies are providing adequate health insurance.

X it

X most American companies = providing adequate health insurance

Past-tense sub test: Most American companies provided adequate health insurance.

7. Their great concern is providing adequate health insurance.

Answer: Gerund

It substitution test: Their great concern is providing adequate health insurance.

it

their great concern = providing adequate health insurance

Past-tense sub test: X Their great concern provided adequate health insurance.

8. A coach's responsibility is getting the athletes in good condition.

Answer: Gerund

It substitution test: A coach's responsibility is getting the athletes in good condition.

it

a coach's responsibility = getting the athletes in good condition

Past-tense sub test: X A coach's responsibility got the athletes in good condition.

9. A big part of an office manager's job is ordering supplies.

Answer: Gerund

It substitution test: A big part of an office manager's job is ordering supplies.

it

a big part of an office manager's job = ordering supplies

Past-tense sub test: X A big part of an office manager's job ordered supplies.

10. Our office manager is thinking about getting new computers.

Answer: Progressive

It substitution test: Our office manager is thinking about getting new computers.

X it

X our office manager = thinking about getting new computers

Past-tense sub test: Our office manager thought about getting new computers.

13.4

1. (The bank approves the loan) made it possible for us to go ahead.

Step 1: (The bank approving the loan) made it possible for us to go ahead.

Step 2: The bank's approving the loan made it possible for us to go ahead.

2. Everyone resented (he unfairly criticized the school board).

Step 1: Everyone resented (he unfairly criticizing the school board).

Step 2: Everyone resented his unfairly criticizing the school board.

3. We were delayed by (the children needed to take an afternoon nap).

- Step 1: We were delayed by (the children needing to take an afternoon nap).
- Step 2: We were delayed by the children's needing to take an afternoon nap.
- 4. (The defendant told a convincing story) persuaded the jury that he was innocent.

Step 1: (The defendant telling a convincing story) persuaded the jury that he was innocent. Step 2: The defendant's telling a convincing story persuaded the jury that he was innocent.

- 5. What made her so successful was (she was such a good listener).
 - Step 1: What made her so successful was (she being such a good listener).
 - Step 2: What made her so successful was her being such a good listener.
- 6. Try to ignore (they behaved so rudely).
 - Step 1: Try to ignore (they behaving so rudely).
 - Step 2: Try to ignore their behaving so rudely.
- 7. The odds against (he wins the election) were pretty big.
 - Step 1: The odds against (he winning the election) were pretty big.
 - Step 2: The odds against his winning the election were pretty big.
- 8. The campers barely survived (they got lost in the woods).
 - Step 1: The campers barely survived (they getting lost in the woods).
 - Step 2: The campers barely survived their getting lost in the woods.
- 9. (I became sick) nearly spoiled our vacation.
 - Step 1: (I becoming sick) nearly spoiled our vacation.
 - Step 2: My becoming sick nearly spoiled our vacation.
- 10. We all have to get used to (our children grow up and leave home).
 - Step 1: We all have to get used to (our children growing up and leaving home).
 - Step 2: We all have to get used to our children's growing up and leaving home.
- 13.5
- 1. <u>Getting it right the first time</u> is the main goal. Generalization
- 2. <u>Running twenty miles a week</u> really helped Sam lose weight. *Sam* (*Sam*'s) is the unexpressed subject of the gerund
- 3. <u>Complaining about the weather all the time</u> is pointless. Generalization

- 4. <u>Talking to Bob about his children's bad behavior</u> only makes him angry at us. *Us* (*our*) is the unexpressed subject of the gerund
- 5. <u>Having to commute hours each way</u> is really hard on a family. Generalization
- 6. <u>Trying to please everybody</u> got her into a lot of trouble. *Her* is the unexpressed subject of the gerund
- 7. <u>Going back to school for a master's degree</u> is one of George's options. *George*'s is the unexpressed subject of the gerund
- 8. <u>Training one's replacement</u> is something that all good administrators should do. Generalization
- 9. <u>Improving her GPA</u> was Julie's main reason for going to summer school. *Julie's* is the unexpressed subject of the gerund
- 10. <u>Publishing</u> papers is a major part of being a university professor these days. Generalization

- 1. I deeply regretted **going back** on my promise to them.
- 2. The ad promoted <u>families</u>' <u>choosing</u> <u>a healthier diet</u>.
- 3. Her family was pleased with Mary's getting her degree.
- 4. I concentrated on **keeping** just the right tension on the kite string.
- 5. We approved of his ordering pizza for the kids.
- 6. I asked my advisor about **going** to business school next year.
- 7. We certainly appreciated **getting** such good service.
- 8. The kids sensed <u>our</u> <u>**beginning** to get worried about the storm</u>.
- 9. Everyone predicted our team's winning the championship.
- 10. The canoe race totally depended on <u>the river's</u> <u>having enough</u> <u>water</u>.

14 Infinitives

14.1

1. The angry citizens demanded to talk to the mayor.

it noun

2. CNN just announced her to be the winner.

X it **not** a **noun**

3. We are pleased to welcome our distinguished visitors.

X it not a noun

4. To really learn English grammar takes a lot of time.

It noun

5. There seems to have been a mistake.

X it not a noun

6. We will be sad to leave such a nice place.

X it not a noun

7. The storm caused the river to flood over its banks.

X it not a noun

8. We decided to take her parents out to dinner.

it noun

9. I am not prepared to answer your questions at this time.

X it not a noun

10. Our original idea was to stay home and order some Chinese food.

it noun

1. To drive a heavy truck requires a special driver's license.

It subject

2. I really wanted to believe that everything would work out OK.

it **object**

3. Our first class assignment was to determine how much a small company was worth.

it predicate nominative

4. I decided to take the calculus course after all.

it **object**

5. To teach in middle school requires a person who really likes kids.

It subject

6. I don't want to give up so easily.

it object

7. To get a new car would be more than we could afford right now.

It subject

8. I am not ready to go to bed yet.

X it not a noun

9. Our main concern is to keep our costs down as much as humanly possible.

it predicate nominative

10. We need to get ready to go.

it object X it not a noun

- 1. Our final option was (the contractor replaces the entire front porch).
 - Step 1: Our final option was (the contractor to replace the entire front porch).
 - Step 2: Our final option was <u>for the contractor to replace the entire front porch</u>.
- 2. We would prefer (the children attend the after-school program).
 - Step 1: We would prefer (the children to attend the after-school program).
 - Step 2: We would prefer for the children to attend the after-school program.
- 3. (The company ignores state regulations) was a serious error.
 - Step 1: (The company to ignore state regulations) was a serious error.
 - Step 2: For the company to ignore state regulations was a serious error.
- 4. John would hate (my friends are disappointed).
 - Step 1: John would hate (my friends to be disappointed).

- Step 2: John would hate <u>for my friends to be disappointed</u>.
- 5. Our greatest fear would be (the pipes in our house froze while we were away).
 - Step 1: Our greatest fear would be (the pipes in our house to freeze while we were away).
 - Step 2: Our greatest fear would be <u>for the pipes in our house to freeze while we were away</u>.
- 6. (They take charge like that) really helped us a lot.
 - Step 1: (They to take charge like that) really helped us a lot.
 - Step 2: For them to take charge like that really helped us a lot.
- 7. Most parents intend (their children inherit the parents' estate).
 - Step 1: Most parents intend (their children to inherit the parents' estate).
 - Step 2: Most parents intend <u>for their children to inherit the parents' estate</u>.
- 8. The plan was (we flew directly back after the conference was over).
 - Step 1: The plan was (we to fly directly back after the conference was over).
 - Step 2: The plan was for us to fly directly back after the conference was over.
- 9. (They got so upset over what happened) made everyone quite uncomfortable.
 - Step 1: (They to get so upset over what happened) made everyone quite uncomfortable.
 - Step 2: <u>For them to get so upset over what happened</u> made everyone quite uncomfortable.
- 10. The farmers were all praying (the rain came in time to save the crops).
 - Step 1: The farmers were all praying (the rain to come in time to save the crops).
 - Step 2: The farmers were all praying for the rain to come in time to save the crops.

- 1. <u>For us to accept the offer</u> made perfect economic sense. It made perfect economic sense <u>for us to accept the offer</u>.
- 2. <u>For them not to finish the job on time</u> would be very costly. It would be very costly <u>for them not to finish the job on time</u>.
- 3. <u>For us to get an independent assessment of the costs</u> seemed only prudent. It seemed only prudent <u>for us to get an independent</u>

assessment of the costs.

- 4. <u>To have a very low voter turnout</u> was Senator Blather's only hope. It was Senator Blather's only hope <u>to have a very low voter</u> turnout.
- 5. <u>For the whole family to go skiing at a resort</u> would cost an arm and a leg. It would cost an arm and a leg <u>for the whole family to go skiing at a resort</u>.
- 6. <u>To keep the house clean with children and pets</u> takes a lot of work. It takes a lot of work <u>to keep the house clean with children and pets</u>.
- 7. <u>For him to say such a thing</u> struck us as very strange. It struck us as very strange <u>for him to say such a thing</u>.
- 8. <u>For our company to go so deeply into debt</u> worried everyone. It worried everyone <u>for our company to go so deeply into debt</u>.
- 9. <u>To contest the mayor's decision in court</u> would take a lot of time and effort. It would take a lot of time and effort <u>to contest the mayor's decision in court</u>.
- 10. <u>For us to lose the first two games</u> would put us in an impossible position. It would put us in an impossible position <u>for us to lose the first two games</u>.

- 1. <u>To give up easily</u> suggests a lack of commitment. Generalization
- 2. She never forgets to thank people who have done her a favor. *She* is the unexpressed subject of *to thank*.
- 3. <u>To pass the exam on the first try</u> shows that Marion was really prepared. *Marion* is the unexpressed subject of *to pass*.
- 4. The trial continued <u>to attract national attention for weeks</u>. *The trial* is the unexpressed subject of *to attract*.

- 5. <u>To have this much snow in the mountains</u> means that we may have spring flooding. *We* is the unexpressed subject of *to have*.
- 6. Thanks, but some friends offered to drive us to the airport. *Some friends* is the unexpressed subject of *to drive*.
- 7. <u>To constantly have to add oil</u> means that we should take the car to the garage. *We* is the unexpressed subject of *to have*.
- 8. Somehow, John always seems to get his own way. *John* is the unexpressed subject of *to get*.
- 9. It is not easy <u>to get old</u>. The underlying sentence is *To get old is not easy*. Generalization
- 10. It really upset all of us to see the house left in such poor condition. The underlying sentence is *To see the house left in such poor condition really upset all of us*. *All of us* is the unexpressed subject of *to see*.

15 Noun clauses

15.1

Note: Confirmation answers will vary.

- 1. The test results confirmed <u>the outcome</u>. Confirmation: The tests results confirmed <u>that we had a problem</u>. The test results confirmed <u>what we had all expected</u>.
- 2. Everybody was surprised by <u>the idea</u>. Confirmation: Everybody was surprised by <u>what the answer was</u>.
- 3. Our friends told us <u>the plan</u>. Confirmation: Our friends told us <u>that they would meet us for dinner.</u> Our friends told us <u>where we should go.</u>
- 4. The proposal attracted No noun clause.

- 5. The funny thing was <u>the idea</u>. Confirmation: The funny thing was <u>that we had been right all along</u>. The funny thing was <u>how many people actually showed up.</u>
- 6. We were all very worried about <u>the cost</u>. Confirmation: We were all very worried about <u>what people would say</u>.
- 7. The angry crowd attacked No noun clause
- 8. <u>The outcome</u> struck all of us as odd. Confirmation: <u>That nobody</u> <u>noticed the problem before</u> struck all of us as odd. <u>How</u> <u>everybody responded</u> struck all of us as odd.
- 9. We need to talk about <u>the problem</u>. Confirmation: We need to talk about <u>what happened last night</u>.
- 10. No noun clause stepped briskly onto the stage.

- 1. John is always sure that he is right. Grammatical
- 2. I am not happy <u>that things turned out the way they did</u>. Grammatical
- 3. We are ready that it is time to go. Ungrammatical
- 4. The waiter was positive <u>that I had ordered the seafood special</u>. Grammatical
- 5. The coach was disappointed <u>that the team had made so many</u> mistakes. Grammatical
- 6. I am aware that we made a commitment to them. Grammatical
- 7. The senator was irritated <u>that the reporter had asked such difficult</u> <u>questions</u>. Grammatical
- 8. Frankly, he is still convinced that he did the right thing. Grammatical

- 9. The recommendation was vague <u>that the project was going to be approved</u>. Ungrammatical
- 10. He was really hurt <u>that so few people turned up for his retirement party</u>. Grammatical

- 1. Just pretend **that** <u>you didn't hear what they said</u>.
- 2. We were worried **that** <u>you didn't get our phone message</u>.
- 3. I guess **that** <u>you were right after all</u>.
- 4. I'm not sure **that** we can afford to do it.
- 5. We all realize **that** the economy is struggling.
- 6. His parents were grateful **that** <u>he wasn't seriously injured in the</u> <u>accident</u>.
- 7. You should forget **that** <u>I said anything about it</u>.
- 8. We insist **that** <u>you all stay for dinner</u>.
- 9. Everyone is pleased **that** <u>things</u> <u>turned</u> <u>out the way</u> **that** <u>they did</u> <u>in the end</u>.
- 10. I'm sure that they would deny that they ever made a mistake.

- 1. <u>That George was going to quit</u> didn't surprise anyone. It didn't surprise anyone <u>that George was going to quit</u>.
- 2. <u>That humans originated in Africa</u> is now generally accepted. It is now generally accepted <u>that humans originated in Africa</u>.
- 3. <u>That Alice and Frank broke up</u> came as a big shock to all their friends. It came as a big shock to all their friends <u>that Alice and Frank broke up</u>.

- 4. That parents understand how to correctly install infant car seats is essential. It is essential that parents understand how to correctly install infant car seats.
- 5. <u>That I did so well on the project</u> really helped my final grade. It really helped my final grade <u>that I did so well on the project</u>.
- 6. <u>That our costs were getting out of control</u> became increasingly evident. It became increasingly evident <u>that our costs were getting</u> out of control.
- 7. <u>That he takes such big chances</u> is not OK. It is not OK <u>that he takes such big chances</u>.
- 8. <u>That my driver's license had expired</u> completely escaped my attention. It completely escaped my attention <u>that my driver's license had expired</u>.
- 9. <u>That they would get upset about it</u> is quite understandable. It is quite understandable <u>that they would get upset about it</u>.
- 10. <u>That texting while you are driving is really dangerous</u> is common knowledge. It is common knowledge <u>that texting while you are driving is really dangerous</u>.

- 1. Did the reporters ever find out (who/whom the police arrested)?
- 2. We will help (whoever/whomever asks for help).
- 3. She asked him (who/whom he had seen at the reception).
- 4. I will play (whoever/whomever wins the game this afternoon).
- 5. If I were you I wouldn't care much about (who/whom she dated in high school).
- 6. (Whoever/whomever the bride picks) will cater the wedding reception.

- 7. You will have to be (whoever/whomever the director casts you as).
- 8. I just realized (who/whom that man was talking about).
- 9. (Whoever/whomever they pick for the job) is going to have to do a lot of traveling.
- 10. They always reserve some seats for (whoever/whomever comes into the session late).

- 1. (How <u>should</u> <u>we</u> pay for it) was the big question. Incorrect. (How <u>we</u> <u>should</u> pay for it)
- 2. They wondered (where <u>could they</u> find an ATM). Incorrect. (where <u>they could</u> find an ATM)
- 3. Do you know (why <u>is</u> <u>it</u> so hot in here)? Incorrect. (why <u>it</u> <u>is</u> so hot in here)
- 4. Just listen to (what <u>are you</u> saying)! Incorrect. (what <u>you are</u> saying)
- 5. The newspapers all reported (what <u>Senator Blather said</u>). Correct.
- 6. The judge told the jury (what <u>could they</u> consider as evidence). Incorrect. (what <u>they could</u> consider as evidence)
- 7. (How <u>had they</u> behaved) offended everyone there. Incorrect. (How <u>they had</u> behaved)
- 8. (When <u>was the data</u> collected) could make a big difference. Incorrect. (When <u>the data was</u> collected)
- 9. I couldn't imagine (whom <u>was he</u> talking about). Incorrect. (whom <u>he was</u> talking about)
- 10. Could you figure out (what <u>was he</u> saying)? Incorrect. (what <u>he</u> <u>was</u> saying)

- 1. Her father showed him <u>how he could replace the window</u>. Her father showed him <u>how to replace the window</u>.
- 2. I found out <u>where I could get really good pizza</u>. I found out <u>where to get really good pizza</u>.
- 3. Where we should go on vacation became a topic for heated debate. Where to go on vacation became a topic for heated debate.
- 4. They worried about <u>how much they should charge per hour</u>. They worried about <u>how much to charge per hour</u>.
- 5. The committee's main concern was <u>whom they should nominate</u>. The committee's main concern was <u>whom to nominate</u>.
- 6. The new guidelines spell out <u>what you should do in an</u> <u>emergency.</u> The new guidelines spell out <u>what to do in an</u> <u>emergency.</u>
- 7. It is hard to know what one should expect with a group of teenagers. It is hard to know what to expect with a group of teenagers.
- 8. There were divided opinions on <u>what we should do</u>. There were divided opinions on <u>what to do</u>.
- 9. You must choose whom you want to believe. You must choose whom to believe.
- 10. When we should schedule the conference depends completely on people's schedules. When to schedule the conference depends completely on people's schedules.

About the Author

Mark Lester is an experienced grammarian, ESL expert, and emeritus college professor. He was the founding chair of the ESL department at the University of Hawaii, which is considered one of the best ESL programs in the United States. He is the author of more than a dozen books, including the widely used *Grammar and Usage in the Classroom*. For McGraw-Hill Professional, he authored *McGraw-Hill's Essential ESL Grammar* and *English Grammar Drills*, and he coauthored *The McGraw-Hill Handbook of English Grammar and Usage* (with Larry Beason), *The Big Book of English Verbs*, and *McGraw-Hill's Essential English Irregular Verbs* (with Dan Franklin and Terry Yokota). Dr. Lester is Eastern Washington University professor emeritus of English and former chair. He obtained his B.A. in philosophy and English literature at Pomona College and his Ph.D. in English linguistics from U.C. Berkeley. He also holds an M.B.A. from the University of Hawaii.