



Table of Contents

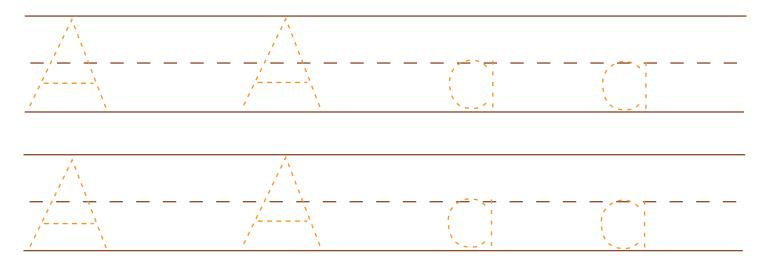
All About the Alphabet

Reading Alphabet Fun: A Reading Alphabet Fun: B Reading Alphabet Fun: C Reading Alphabet Fun: D Reading Alphabet Fun: E Reading Alphabet Fun: F Reading Alphabet Fun: G Reading Alphabet Fun: H Reading Alphabet Fun: I Reading Alphabet Fun: J Reading Alphabet Fun: K Reading Alphabet Fun: L Reading Alphabet Fun: M Reading Alphabet Fun: N Reading Alphabet Fun: O Reading Alphabet Fun: P Reading Alphabet Fun: Q Reading Alphabet Fun: R Reading Alphabet Fun: S Reading Alphabet Fun: T Reading Alphabet Fun: U Reading Alphabet Fun: V Reading Alphabet Fun: W Reading Alphabet Fun: X Reading Alphabet Fun: Y Reading Alphabet Fun: Z


Certificate of Completion



Trace the dotted lines on the letter A. Then write your own A next to it! Repeat.



Write the letter **a** in the space below.




Circle all the letter a's in the words below.

at am can and an are

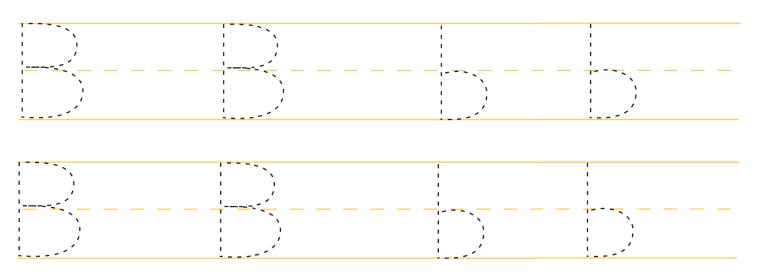
www.education.com/worksheets

All these objects have the letter ${\bf a}$ in their name. Circle the ${\bf a}$ in the name, then color in the object.






Trace the dotted lines on the letter **B**. Then write your own **B** next to it! Repeat.



Write the letter **b** in the space below.






Circle all the letter b's in the words below.

be bad lab

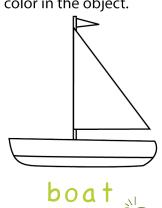
bat best cab

All these objects have the letter **b** in their name. Circle the **b** in the name, then color in the object.



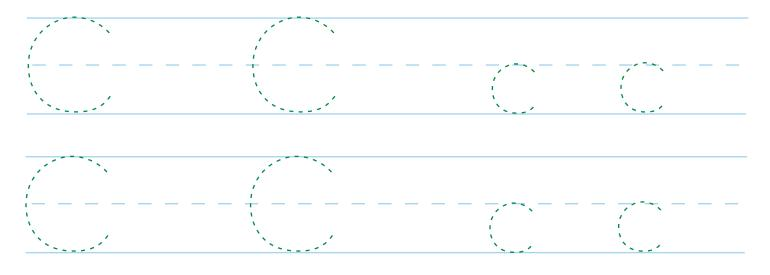









Trace the dotted lines on the letter C. Then write your own C next to it! Repeat.



Write the letter **c** in the space below.

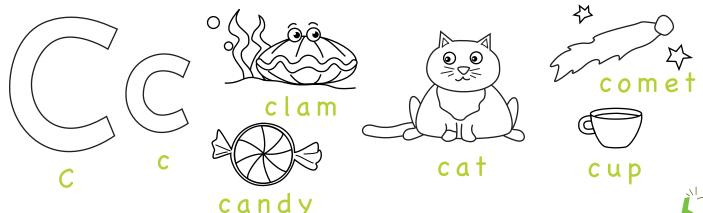


Circle all the letter c's in the words below.

car cup
cow cake
cat can

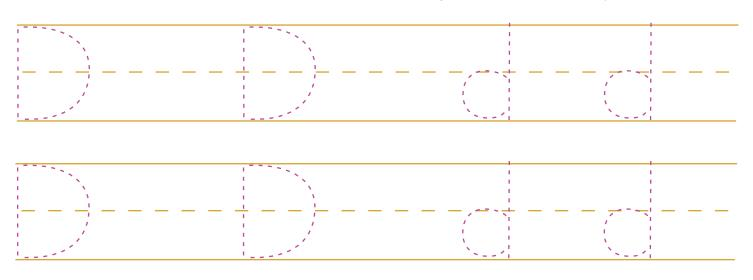
Created by: education.com www.education.com/worksheets

All these objects have the letter **c** in their name. Circle the **c** in the name, then color in the object.





Trace the dotted lines on the letter **D**. Then write your own **D** next to it! Repeat.



Write the letter **d** in the space below.



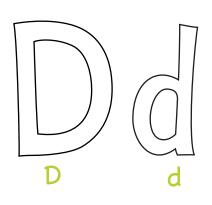



Circle all the letter d's in the words below.

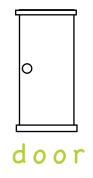
did day doll

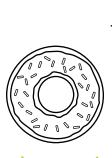
deer lid

All these objects have the letter **d** in their name. Circle the **d** in the name, then color in the object.







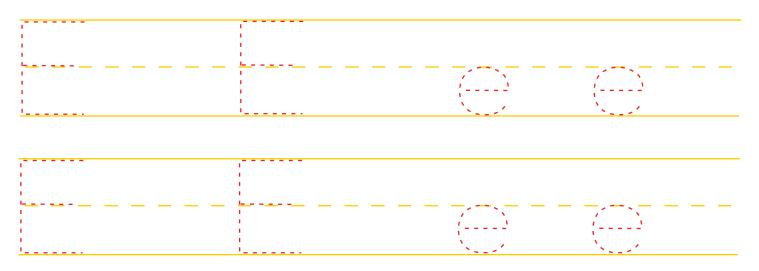





donut



Trace the dotted lines on the letter **E**. Then write your own **E** next to it! Repeat.



Write the letter e in the space below.



gg

Circle all the letter e's in the words below.

egg

ear


me

see

her

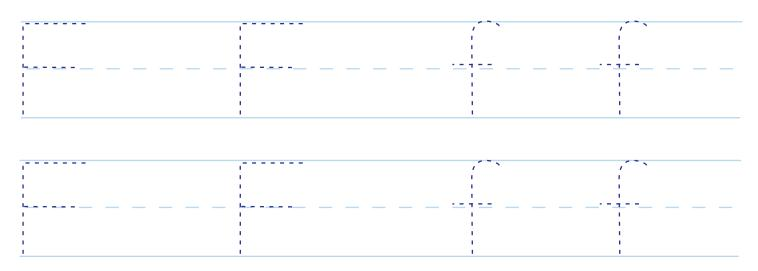
eel

All these objects have the letter e in their name. Circle the e in the name, then color in the object.






Trace the dotted lines on the letter **F**. Then write your own **F** next to it! Repeat.




Write the letter **f** in the space below.



Circle all the letter f's in the words below.

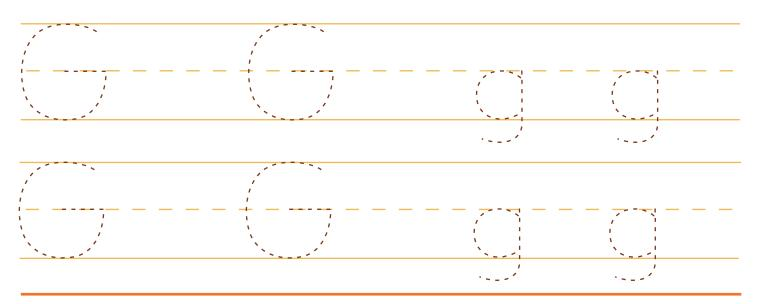
first for if of life fall

All these objects have the letter **f** in their name. Circle the **f** in the name, then color in the object.






Trace the dotted lines on the letter **G**. Then write your own **G** next to it! Repeat.




Write the letter **g** in the space below.



Circle all the letter g's in the words below.

go bag good green got gum

All these objects have the letter ${\bf g}$ in their name. Circle the ${\bf g}$ in the name, then color in the object.





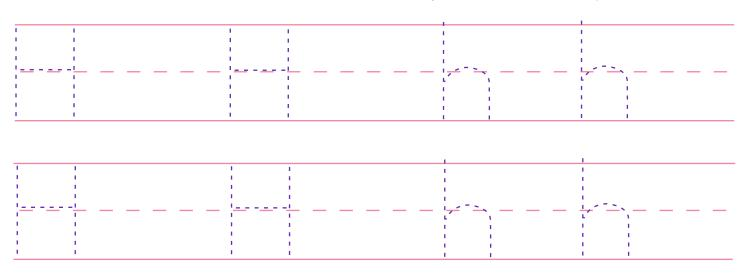




Created by: education.com www.education.com/worksheets



Trace the dotted lines on the letter **H**. Then write your own **H** next to it! Repeat.



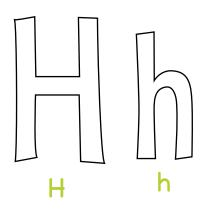
Write the letter **h** in the space below.



Circle all the letter h's in the words below.

hot her he with here how

All these objects have the letter ${\color{red} h}$ in their name. Circle the ${\color{red} h}$ in the name, then color in the object.

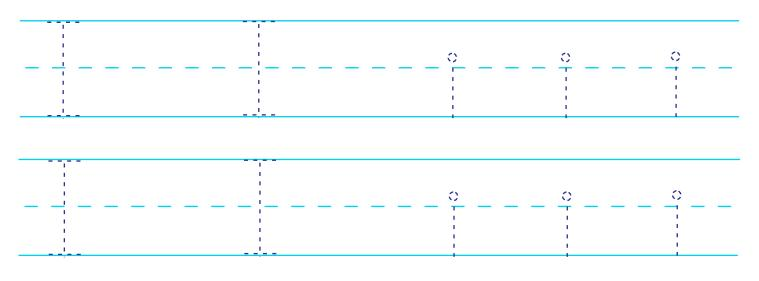




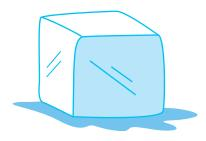




Trace the dotted lines on the letter **I**. Then write your own **I** next to it! Repeat.



Write the letter i in the space below.



Ce

Circle all the letter i's in the words below.



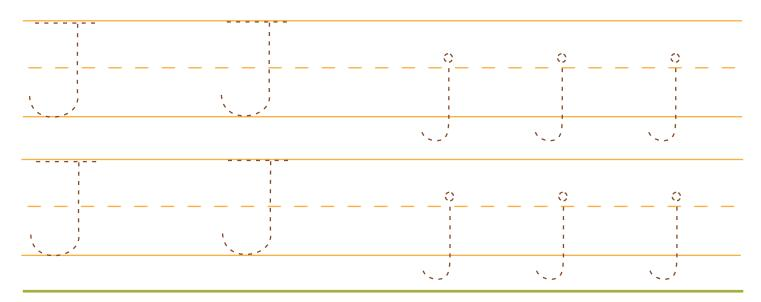
Created by: education.com www.education.com/worksheets

All these objects have the letter ${\bf i}$ in their name. Circle the ${\bf i}$ in the name, then color in the object.






Trace the dotted lines on the letter **J**. Then write your own **J** next to it! Repeat.




Write the letter **j** in the space below.



Circle all the letter j's in the words below.



All these objects have the letter **j** in their name. Circle the **j** in the name, then color in the object.





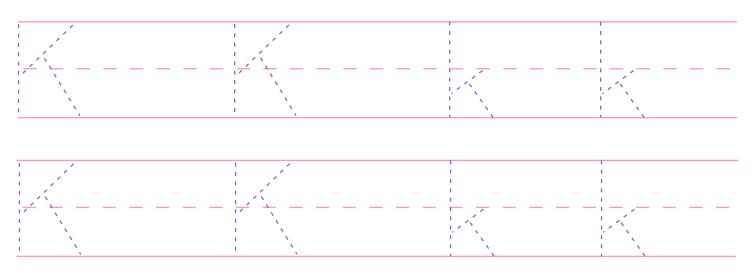





jam



Trace the dotted lines on the letter **K**. Then write your own **K** next to it! Repeat.



Write the letter **k** in the space below.







Circle all the letter k's in the words below.

look kit kind

knot keep cake

All these objects have the letter **k** in their name. Circle the **k** in the name, then color in the object.












Created by: education.com www.education.com/worksheets



Trace the dotted lines on the letter L. Then write your own L next to it! Repeat.



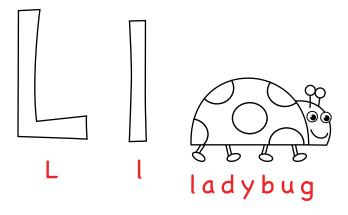
Write the letter I in the space below.




Circle all the letter I's in the words below.

leg jelly
play help
long live

All these objects have the letter | in their name. Circle the | in the name, then color in the object.

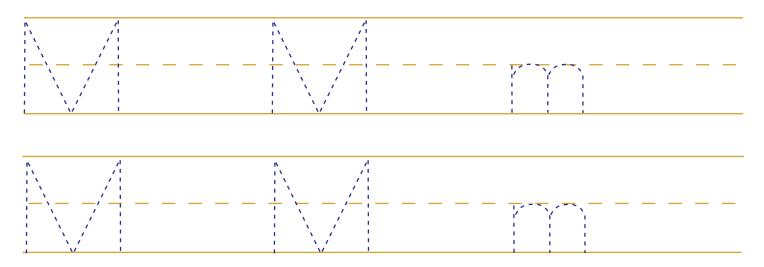








Trace the dotted lines on the letter M. Then write your own M next to it! Repeat.



Write the letter **m** in the space below.



Circle all the letter m's in the words below.



All these objects have the letter **m** in their name. Circle the **m** in the name, then color in the object.









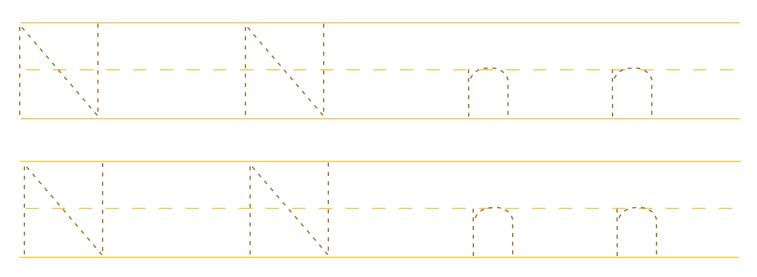


mail

Created by: education.com www.education.com/worksheets



Trace the dotted lines on the letter **N**. Then write your own **N** next to it! Repeat.



Write the letter **n** in the space below.



est

Circle all the letter **n**'s in the words below.

no

new


nice

not

nine

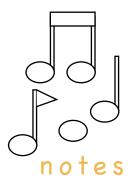
now


All these objects have the letter **n** in their name. Circle the **n** in the name, then color in the object.





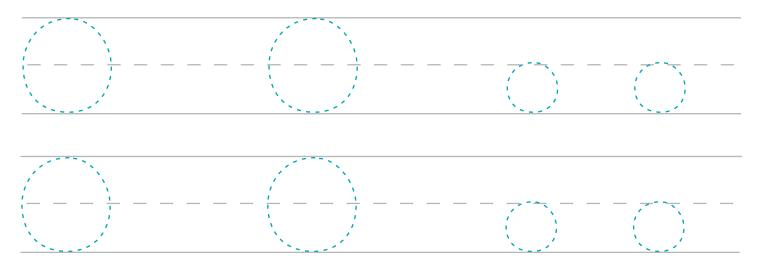








Trace the dotted lines on the letter O. Then write your own O next to it! Repeat.



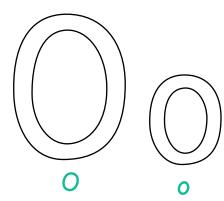
Write the letter o in the space below.




Circle all the letter o's in the words below.

not hot of our orange out

All these objects have the letter o in their name. Circle the o in the name, then color in the object.





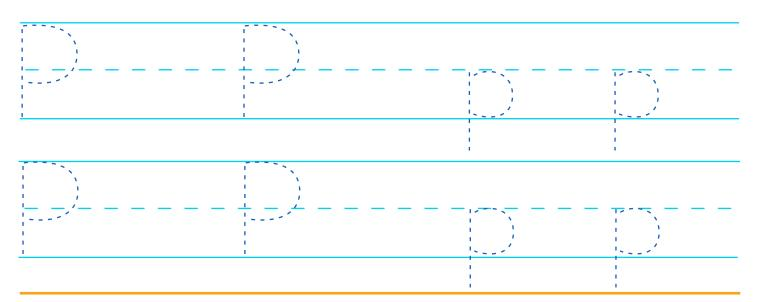





Created by: education.com www.education.com/worksheets



Trace the dotted lines on the letter P. Then write your own P next to it! Repeat.



Write the letter **p** in the space below.




Circle all the letter p's in the words below.

hop pot please play pan purple

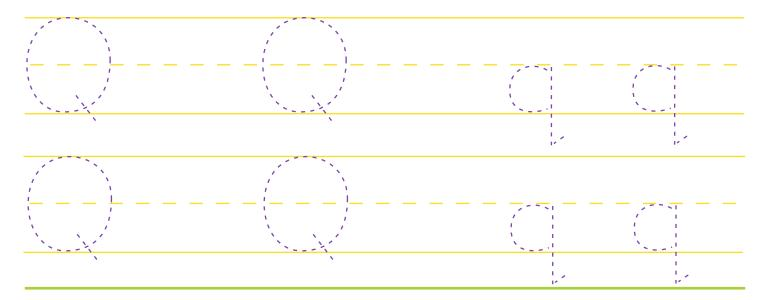
Created by: education.com www.education.com/worksheets

All these objects have the letter **p** in their name. Circle the **p** in the name, then color in the object.





Trace the dotted lines on the letter Q. Then write your own Q next to it! Repeat.



Write the letter **q** in the space below.



Circle all the letter **q**'s in the words below.

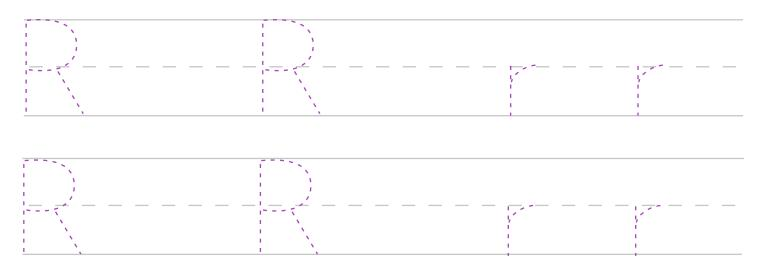
quack quiet

All these objects have the letter **q** in their name. Circle the **q** in the name, then color in the object.





Trace the dotted lines on the letter R. Then write your own R next to it! Repeat.




Write the letter **r** in the space below.



Circle all the letter r's in the words below.

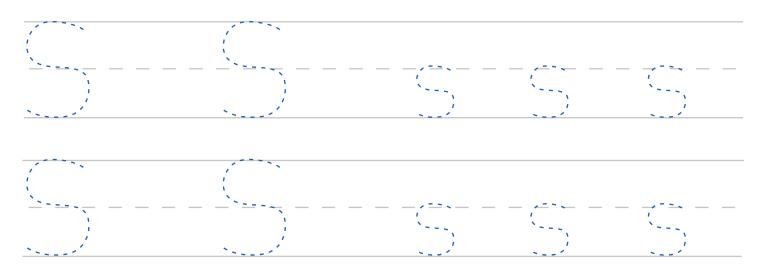
rat rock
for or
right rain

All these objects have the letter **r** in their name. Circle the **r** in the name, then color in the object.






Trace the dotted lines on the letter **S**. Then write your own **S** next to it! Repeat.




Write the letter **s** in the space below.



Circle all the letter s's in the words below.

see she
so saw
say said

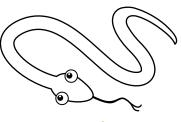
All these objects have the letter **s** in their name. Circle the **s** in the name, then color in the object.












snake



Trace the dotted lines on the letter **T**. Then write your own **T** next to it! Repeat.



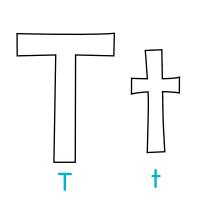
Write the letter † in the space below.




Circle all the letter †'s in the words below.

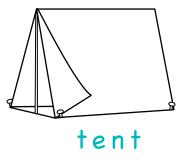


All these objects have the letter † in their name. Circle the † in the name, then color in the object.



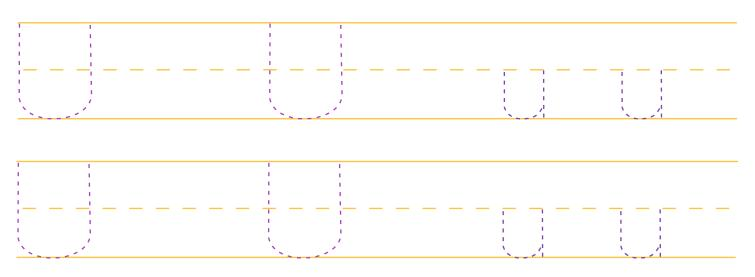









Trace the dotted lines on the letter U. Then write your own U next to it! Repeat.




Write the letter **u** in the space below.



Circle all the letter u's in the words below.



All these objects have the letter **u** in their name. Circle the **u** in the name, then color in the object.









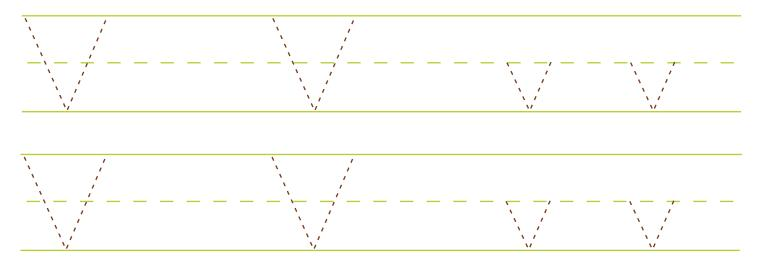


umbrella





Trace the dotted lines on the letter **V**. Then write your own **V** next to it! Repeat.



Write the letter **v** in the space below.



Circle all the letter v's in the words below.

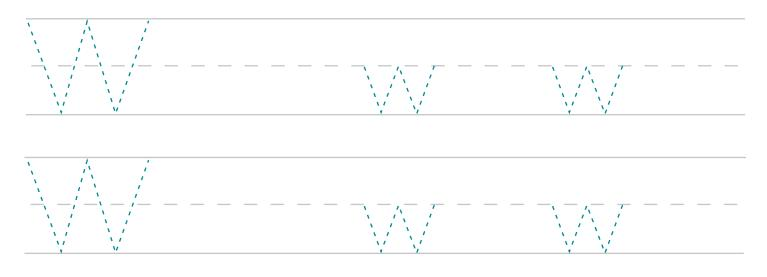
very give
have vest
hive every

All these objects have the letter **v** in their name. Circle the **v** in the name, then color in the object.






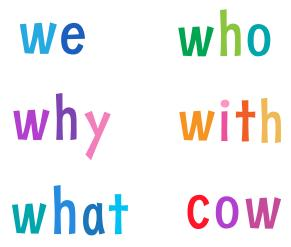
Trace the dotted lines on the letter **W** . Then write your own **W** next to it! Repeat.




Write the letter w in the space below.



Circle all the letter w's in the words below.

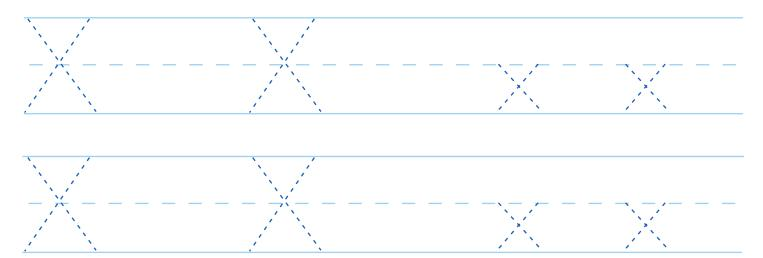


All these objects have the letter **w** in their name. Circle the **w** in the name, then color in the object.






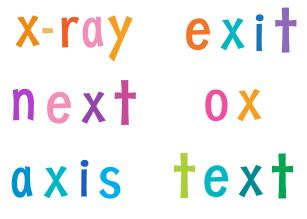
Trace the dotted lines on the letter **X**. Then write your own **X** next to it! Repeat.




Write the letter **x** in the space below.



Circle all the letter x's in the words below.




All these objects have the letter **x** in their name. Circle the **x** in the name, then color in the object.







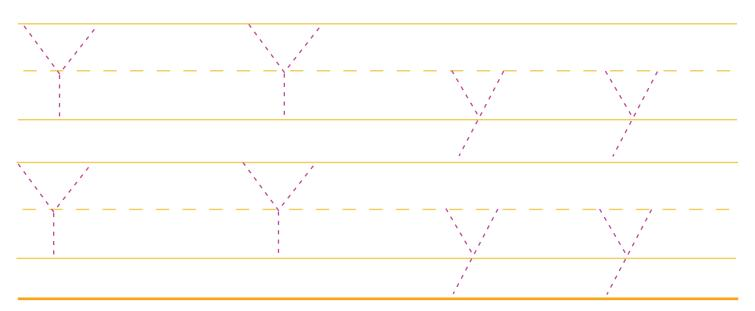




Created by: education.com www.education.com/worksheets



Trace the dotted lines on the letter Y. Then write your own Y next to it! Repeat.

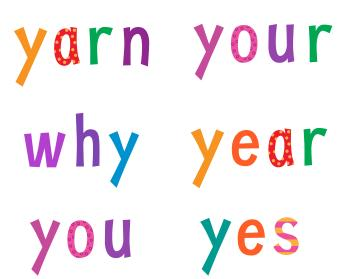


Write the letter **y** in the space below.

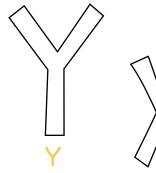


O - O

Circle all the letter y's in the words below.



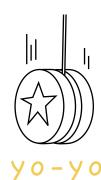
All these objects have the letter **y** in their name. Circle the **y** in the name, then color in the object.





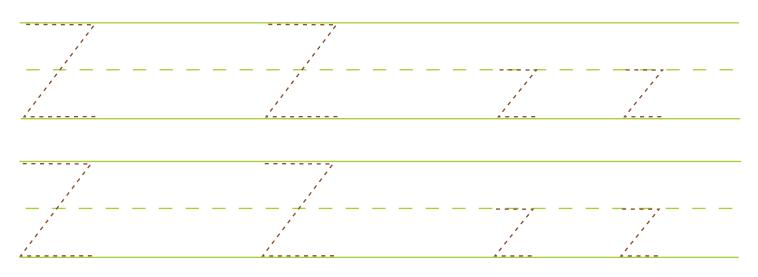








Trace the dotted lines on the letter **Z**. Then write your own **Z** next to it! Repeat.



Write the letter **z** in the space below.



Circle all the letter z's in the words below.

size zoom
zebra maze
zoo zipper

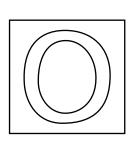
All these objects have the letter **z** in their name. Circle the **z** in the name, then color in the object.



Z



zinnia



zero



Created by: education.com www.education.com/worksheets

