



GRADES 2-3

A Sentence Story

ather has but published to OH because Affait is executed in the little

the poliponi the palloant de

way water toutet

S S

Great Grammar Skill Builders



The subject of a sentence tells who or what did something. Read the services below Look at the present to find only who or what a ONES ON STEEL ON STORY OF THE STREET AND THE WITE B. CO. CO. ST. ST.



- THE AL ING MARIA roses in the water soo
- a pulling the wagers.
- WERE STOTLED SERVICE ROLL THE PATUE. LY
- The bear has brown fun

A renen is a weed that names

IDENTIFFING HOURS

A Houn Puzzle

a person, place, or thing. Can you fail the tablen picture! Use the color cade to color the mes that have orders.

Norm that name things a crime Name that name phone a green

ura that same people or astrace o bas Cuber words a test ties



By Linda Ward Beech

h small arrange fish switte

m the pand

Copyrighted Material

MSCHOLASTIC

Great Grammar Skill Builders

Grades 6-8

By Linda Ward Beech



NEW YORK • TORONTO • LONDON • AUCKLAND • SYDNEY

MEXICO CITY • NEW DELHI • HONG KONG



Scholastic Inc. grants teachers permission to photocopy the designated reproducible pages from this book for classroom use. No other part of this publication may be reproduced in whole or in part, or stored in a retrieval system, or transmitted in any form by any means, electronic, mechanical, photocopying, recording, or otherwise, without written permission of the publisher. For information regarding permission, write to Scholastic Inc., 555 Broadway, New York, NY 10012.

Cover design by Norma Ortiz Interior design by Solutions by Design, Inc. Interior illustrations by Mike Moran

ISBN 0-439-10544-7

Copyright © 2000 by Linda Ward Beech. All rights reserved. Printed in the U.S.A.

To the Teacher	4	Able Adjectives (Adjective Suffixes)	30
Sentences		Catalog Comparisons (Comparative and Superlative Forms)	31
Subjects Meet Predicates (Parts of a Sentence)	5	Parts of Speech Poem (Writing and Reviewing)	32
Sentence Sense (Complete Sentences)	6	Adverbs	
Sentence Variety (Kinds of Sentences)	7		
What Two Do (Compound Subjects)	8	Tom Swiftly (What Is an Adverb?)	33
Double Action (Compound Predicates)	9	When, Where, and How?	2.4
Two-to-One Sentences		(Using Adverbs)	34
(Compound Sentences)	10	Comparing With Adverbs (Comparative and Superlative Forms)	35
Nouns		· · · · · · · · · · · · · · · · · · ·	33
Knowing Nouns (What Is a Noun?)	П	Pronouns	
Nouns That Name (Proper Nouns)	12	Practice With Pronouns	
The Subject of Nouns		(What Is a Pronoun?)	36
(Nouns as Subjects)	13	Pronoun Puzzle	37
Plenty of Plurals (Plural Nouns)	14	(Subject/Object Pronouns)	38
Nouns and -ness (Noun Suffixes)	15	Yours and Mine (Possessive Pronouns)	30
Completing Compounds		Prepositions	
(Compound Nouns)	16	Practice With Prepositions	
Noun Topics (Writing)	17	(What Is a Preposition?)	39
Verbs		Capitalization and	
Verbs at Work (What Is a Verb?)	18	Punctuation	
What's the Use? (Usage)	19	Lengthy Lists (Commas in a Series)	40
All Present (Present Tense Verbs)	20	Cities That Count (Commas Between	
It's in the Past (Past Tense Verbs)	21	Cities and States)	41
Past Tense Puzzle		Colorful Capitals (Writing Book Titles)	42
(Irregular Verb Forms)	22	Quotable Puns (Using Quotation Marks)	43
The Haves Have It (Forms of Have)	23	Contraction Action	
Valuable Links (Verb to Be)	24	(Apostrophes in Contractions)	44
Action Story	2.5	The ABC's of Possessives	
(Writing in the Active Voice)	25	(Apostrophes in Possessives)	45
For the Future (Future Tense Verbs)	26	Review: Words Wanted	46
Crossverbs (Using Verbs)	27	Answers	47
Adjectives			
Adjective Fun Puns			
(What Is an Adjective?)	28		
More About Modifying (Usage)	29		

TO THE TEACHER

any students have difficulty with grammar in both oral and written language. Since grammar is a basic tool of communication, it is essential that students master these concepts. The pages in this book offer practice and reinforcement. More importantly, these pages provide opportunities to use grammar concepts in appealing writing assignments. You can use these reproducibles to:

- * supplement your language arts curriculum
- * expand your writing program
- * assign as homework
- * teach, reteach, or review essential skills
- * provide practice needed for mastery

Using This Book

- * Look over the table of contents to determine which pages meet the needs of your students.
- * Read aloud the instructions and answer students' inquiries.
- * If necessary, model the activity. In some cases, you may want to do the first item with the class.

Page by Page

- Page 5: Point out that the main verb always appears in the predicate of a sentence. Remind students to add articles to their sentence subjects if necessary.
- Page 6: Have students explain why sentences 1,3,5,7, and 8 are incomplete. Stress that people often speak in incomplete sentences, but unless students are creating dialogue, they should use complete sentences in their writing.
- **Page 7:** If necessary, write examples of each kind of sentence on the chalkboard before students begin the page.
- **Page 9:** Have students identify the tense of each verb they use.
- **Page 10:** Remind students to use a lower case letter for the word that follows the conjunction. Be sure they understand that a compound sentence has two subjects.
- Page 13: Have students tell why the unconnected words are not nouns.

- **Page 15:** You may want to discuss other nounforming suffixes at this time.
- **Page 16:** Suggest that students use dictionaries to complete this page.
- **Page 18:** Discuss the difference between action verbs and intransitive verbs such as forms of to be.
- **Page 19:** Explain that the words in parentheses are called *homonyms*.
- **Page 20:** Point out that the verbs with -ing endings are used with helping verbs (in this case a form of to be). Caution students that some sentences have more than one verb.
- **Page 22:** If necessary, review the past participle form for *tear*.
- **Page 23:** Stress that forms of *have* are used as helping verbs in the present perfect and past perfect tenses.
- **Page 25:** Caution students to use passive verbs sparingly in their writing.
- **Page 26:** Encourage students to use a dictionary or thesaurus so they have a variety of verbs.
- Page 27: Have students identify the tense of the verb in each sentence. They may also use a thesaurus or dictionary.
- Page 29: Have students identify the adjectives that follow linking verbs.
- Page 31: You may want to review the comparative form of good before students work on this page.
- Page 32: Have students identify the parts of speech for each word in the sample poem.
- Page 33: Point out that many adverbs end in -ly.
- **Page 34:** Have students identify the verbs and adverbs they use.
- **Page 37:** Review subject and object pronouns with the class.
- Page 39: Point out that some prepositions can also be used as adverbs. Caution students to determine how a word is used in a sentence before they decide what part of speech it is.
- **Page 42:** Have students proofread their sentences for punctuation as well as capitalization. Remind them that people's initials are always capitalized.
- **Page 44:** Review common contractions before students complete the page.

ıme

Subjects Meet Predicates

A sentence is a group of words that expresses a complete thought. The subject tells who or what did something, and the predicate tells what happened.

The <u>spin doctors</u> offered an interesting version of the event.

subject predicate

Figure out what each wordle means, and then use it as a sentence subject. Match it to a predicate below.





CAST CAST CAST CAST CAST CAST











l. _____ means an unsafe surface for skating.

2. _____ was thick, creamy, and delicious.

3. _____ will take place in the stadium tonight.

4. _____ creates all sorts of problems for authors.

5. ______ bloom throughout the spring.

6. _____ warns of heavy winds and rain.

7. ______ offers an opportunity for a quick morning snack.

8. _____ has four stop signs.

Write three complete sentences of your own.

S
ė
ĭ
00
S
9
\simeq
)O
Ξ.
逗
\simeq
9
Ĕ
-c
∄
as
$\overline{}$
2
つ
Š
_:
등
ĕ
ě
щ
Þ
ਕ
≥
ಫ
ĭ
ij
$\overline{}$
0
00
ĭ
9
SS
ĕ
Ľ
75
\sim
Ś
er
Ž
☶
ž
щ
=
ত
S
Н
B


Great Gram

Name Date

Sentence Sense

A complete sentence has a subject and a predicate and makes sense.

Read what each character is thinking. Put a checkmark next to each complete sentence. If a sentence is incomplete, complete it. Write the complete sentences on the lines below.



Underline each subject in red and each predicate in blue.

Name Date

Sentence Variety

- * A <u>declarative sentence</u> tells something. It begins with a capital letter and ends with a period.
- * An interrogative sentence asks something. It begins with a capital letter and ends with a question mark.
- * An exclamatory sentence shows strong emotion. It begins with a capital letter and ends with an exclamation point.
- * An imperative sentence gives a command. It begins with a capital letter and ends with a period or exclamation point.

To answer the questions below, make up some facts about this creature. Then write a paragraph using each kind of sentence at least once.



l.	What is that creature called?
2.	ls it real?
	Where is it from?
	What does it eat?
	What can it do?

Proofread your sentences to make sure they are capitalized and punctuated correctly.

What Two Do

When two or more subjects are joined with the word and and have the same predicate, they form a compound subject.

The acrobats put on their costumes.

The jugglers put on their costumes.

The acrobats and the jugglers put on their costumes.

Write a compound subject for each predicate. Use the picture to help you.



- l. _____ prance around the ring.
- 2. ______ emerge from a tiny car.
- 3. ______ stand on the handsome horses.
- 4. _____jump through a hoop.
- 5. _____ perform their acts well.
- 6. _____ make the audience laugh.
- 7. ______ obey their trainers.
- 8. _____ practice every day.

Write two sentences of your own with compound subjects.

Double Action

When two or more predicates are combined with the word and and have the same subject, they form a compound predicate.

The skater jumps.

The skater spins.

The skater glides.

The skater jumps, spins, and glides.



Write a compound predicate for each subject. Use different verbs in each sentence.

1. The soccer player
2. Most surfers
3. Those cyclists
4. A long-distance runner
5. Many swimmers
6. The exuberant winner
7. This talented gymnast
8. Professional baseball players
9. One goalie
10. Our team

Underline the verbs in the compound predicates you wrote.

S
9
2
=
\equiv
\sim
ď2
~~
\simeq
0.0
9
.=
7
$\overline{}$
\approx
d)
Ĕ
\circ
Ë
25
æ
_
0
모
0
S
-
Ę,
$\overline{}$
$\tilde{\epsilon}$
~
~~
Μ
$\overline{}$
2
ਕ
⋛
>
<u>_</u>
$\overline{}$
\equiv
ij
Ľiň
\Box
O
\Box
O
O
T ⊚ 8-9 s
es 6-8 © L
T ⊚ 8-9 s
ades 6-8 © L
rades 6-8 © L
rades 6-8 © L
rades 6-8 © L
Grades 6-8 © L
rades 6-8 © L
s: Grades 6-8 © L
ders: Grades 6-8 © L
s: Grades 6-8 © L
ders: Grades 6-8 © L
uilders: Grades 6-8 © L
ders: Grades 6-8 © L
uilders: Grades 6-8 © L
uilders: Grades 6-8 © L
cill Builders: Grades 6-8 © L
cill Builders: Grades 6-8 © L
uilders: Grades 6-8 © L
r Skill Builders: Grades 6-8 © L
cill Builders: Grades 6-8 © L
r Skill Builders: Grades 6-8 © L
r Skill Builders: Grades 6-8 © L
r Skill Builders: Grades 6-8 © L
r Skill Builders: Grades 6-8 © L
r Skill Builders: Grades 6-8 © L
ammar Skill Builders: Grades 6-8 © L
rammar Skill Builders: Grades 6-8 © L
t Grammar Skill Builders: Grades 6-8 © L
at Grammar Skill Builders: Grades 6-8 © L
t Grammar Skill Builders: Grades 6-8 © L
at Grammar Skill Builders: Grades 6-8 © L

Two-to-One Sentences

A compound sentence is formed by connecting two simple sentences with a comma and the conjunction and, but, or or.

Combine the two sentences to form a compound sentence. Add a comma and a conjunction.

Two Sentences → l. Viking warriors carried their	One Sentence
own wooden bowls for food. They packed unbreakable wooden cups as well.	
2. During the American Revolution, soldiers had rations of bread, meat, and cheese. They sometimes stole vegetables from farmers' gardens.	
3. Native Americans took war paint, bows, and arrows into battle. They also carried sacred herbs.	
4. Civil War soldiers bought items like sewing kits from provisioners. They often found it hard to obtain food.	
5. Was Armistice Day declared to celebrate the end of World War I? Was it designated at the end of World War II?	
6. British soldiers who fought in the D-Day invasion had French guidebooks. They were given French money.	

Underline the subjects in each compound sentence you wrote.

N	١.			_
1	12	ın	76	-

Date

Great Grammar Skill Builders: Grades 6-8 © Linda Ward Beech, Scholastic Teaching Resources

Knowing Nouns

A noun is a word that names a person, place, or thing.

Complete the word web. Write nouns from the box under the correct heading in the web. Then use some of the nouns in sentences.

crew	captain	freighter	liner	pilot	carrier
cruiser	navigator	pier	dock	marina	wharf
-	People				
Thi	ngs	s	HIPS	Pla	aces
l					
2					
3					
4					
5					
_					
_					
8.					

Draw a line between the subject and predicate of each sentence.

Ħ
0
es
\approx
Ñ
Æ
5
8
Ĕ
tic
ıst
75
ĭ
Sc
-
5
96
ğ
p
ä
\geq
E
Ö
ij
\vdash
0
© %
8-9 s
rades 6-8
ades 6-8
s: Grades 6-8
ers: Grades 6-8
s: Grades 6-8
uilders: Grades 6-8
ders: Grades 6-8
uilders: Grades 6-8
kill Builders: Grades 6-8
uilders: Grades 6-8
kill Builders: Grades 6-8
mar Skill Builders: Grades 6-8
kill Builders: Grades 6-8
rammar Skill Builders: Grades 6-8
mar Skill Builders: Grades 6-8
rammar Skill Builders: Grades 6-8
rammar Skill Builders: Grades 6-8
eat Grammar Skill Builders: Grades 6-8
reat Grammar Skill Builders: Grades 6-8
reat Grammar Skill Builders: Grades 6-8
reat Grammar Skill Builders: Grades 6-8

Name Date

Nouns That Name

A proper noun is the particular name for a person, place, or thing. A proper noun begins with a capital letter.

Proper nouns include the names of days of the week, months, holidays, cities, states, and countries.

Circle the proper noun or nouns in each group and rewrite them correctly.

2. satellite **l.** gulf of mexico 3. bulletin board miss bailey rapids mars hudson bay classroom comet greenwood school stream meteor 4. cable 5. august 6. nation channel 2 weekday capital thanksgiving ratings argentina calendar london commercial 7. airport 8. biographer 9. physician gary paulsen delta airlines dentist control tower katherine paterson doctor hansen nonfiction newark airport orthopedist

Write a sentence using two of the proper nouns you circled.

The Subject of Nouns

The subject of a sentence is usually a noun.

Start at the arrow. Draw a line to connect the words that are nouns. You can go across or down. Use the nouns to complete the sentences.

→ beard	when	him	after	difficult
czar	technology	carpenter	was	generous
sailed	further	disguise	ideas	license
blazing	early	achieved	how	tax
would	monarch	clothes	robes	men

I. At one time in Russia, almost every man had a
2. Then Peter the Great became
3. Peter was curious and wanted to learn about western and customs.
4. He visited Europe and worked as a
5. While there, Peter wore a so no one would recognize him.
6. When he returned to Russia, Peter imposed many new on his people
7. Russian men now had to be clean shaven or get a to wear a beard.
8. They had to pay a to get this license.
9 who protested were shaved in public.
10. Noblemen were also told to stop wearing their old-fashioned
ll. They were instructed to dress in western at court.
12. Peter the Great was an autocratic!

Write a sentence giving your opinion of Peter the Great's reforms. Use at least two nouns.

Plenty of Plurals

A plural noun names more than one person, place, or thing. Here are some rules about how to form plurals.

- * Add -s to most nouns to form the plural.
- * Add -es to nouns that end in sh, ch, x, s, or ss.
- * In nouns that end in a consonant and y, change the y to i and add -es.
- * For most nouns ending in f or fe, change the f or fe to v and add -es.
- * Memorize nouns that have irregular plural forms.

Can you solve the riddle? Write a plural noun for each clue. The answer is formed by the letters in the boxes. The first letter of each plural noun is given.

Riddle: Whom do people congratulate when they're down and out? 1. cloths worn on head or around the neck 2. furry animals that purr 3. what you walk on 4. small red fruit with pits 5. cardboard containers 6. cutting blades 7. plants that grow on the prairie 8. midday meals 9. small rocks 10. feathered creatures that honk

Tell what the rule is for forming each plural noun you wrote.

~
\sim
₫
9
Ğ
2
20
3
÷Ξ
云
ĕ
Ğ.
\vdash
C
ij
S
13
0
등
S
Ę,
$\overline{}$
eec
М
7
Ξ
7
\leq
-
=======================================
Ĕ
$\overline{}$
I O
0
I ⊚ 8-
0
⊚ 8-9
0
⊚ 8-9
ades 6-8 ©
rades 6-8 ©
rades 6-8 ©
s: Grades 6-8 ©
: Grades 6-8 ©
ers: Grades 6-8 ©
s: Grades 6-8 ©
ers: Grades 6-8 ©
uilders: Grades 6-8 ©
ers: Grades 6-8 ©
uilders: Grades 6-8 ©
xill Builders: Grades 6-8 ©
uilders: Grades 6-8 ©
xill Builders: Grades 6-8 ©
xill Builders: Grades 6-8 ©
r Skill Builders: Grades 6-8 ©
r Skill Builders: Grades 6-8 ©
r Skill Builders: Grades 6-8 ©
r Skill Builders: Grades 6-8 ©
r Skill Builders: Grades 6-8 ©
rammar Skill Builders: Grades 6-8 ©
t Grammar Skill Builders: Grades 6-8 ©
rammar Skill Builders: Grades 6-8 ©

Nouns and -ness

When you add the suffixes -ment, -ness, or -ion to some words, you form nouns.

-ment = condition of being	-ness = state of being	-ion = state of being
Choose the correct suffix for each	word.Write the noun.	
l. extinct	6. bald	
2. sad	7. employ	
3. enjoy	8. good	
4. construct	9. wild	
5. inspect	10. treat	
Now use five of the nouns you form	med in sentences.	
11		
12		
13		

Form more nouns by adding each of the suffixes to other words.

14.

15.

Completing Compounds

A compound noun is formed from two nouns joined together to make a new word.

sun + bonnet = sunbonnet

Read each set of words. Write one word you can use to form a compound noun with each word in the set.

- **l.** _____ + case, store, end
- 6. _____ + style, brush, line
- 2. _____ + tan, set, stroke
- 7. _____ + side, block, way
- **3.** _____ + ache, board, stone
- 8. _____ + flake, storm, bank
- 4. _____ + fall, coat, bow
- 9. _____ + cup, pot, spoon
- **5.** _____ + side, shell, shore
- 10. _____ + port, plane, wave

Now use five of the compound nouns you formed in two different kinds of sentences.

- 11. _____
- 12. _____
- 13. _____
- 14. _____
- 15. _____

Proofread the sentences you wrote.

ئة	
- 5	
=	
=	
0	
S	
به	
\approx	
, OX	
Ξ	
7	
ĕ	
63	
\vdash	
C	
·Ħ	
ž	
ĕ	
_	
0	
Ч	
0	
S	
Ę,	
$\overline{}$	
<u>a</u>	
Œ	
М	
$\overline{}$	
\simeq	
ਲ	
\geq	
\geq	
_	
la	
ıda	
inda	
ij	
Linda	
ij	
Lin	
Lin	
© Lin	
© Lin	
6-8 © Line	
-8 © Lin	
s 6-8 © Line	
s 6-8 © Line	
rades 6-8 © Lin	
rades 6-8 © Lin	
rades 6-8 © Lin	
: Grades 6-8 © Lin	
rades 6-8 © Lin	
: Grades 6-8 © Lin	
: Grades 6-8 © Lin	
: Grades 6-8 © Lin	
: Grades 6-8 © Lin	
uilders: Grades 6-8 © Lin	
: Grades 6-8 © Lin	
uilders: Grades 6-8 © Lin	
uilders: Grades 6-8 © Lin	
xill Builders: Grades 6-8 © Lin	
xill Builders: Grades 6-8 © Lin	
cill Builders: Grades 6-8 © Lin	
xill Builders: Grades 6-8 © Lin	
xill Builders: Grades 6-8 © Lin	
xill Builders: Grades 6-8 © Lin	
xill Builders: Grades 6-8 © Lin	
xill Builders: Grades 6-8 © Lin	
xill Builders: Grades 6-8 © Lin	
xill Builders: Grades 6-8 © Lin	
ammar Skill Builders: Grades 6-8 © Lin	

Name	D-4-	
Name	Date	

Noun Topics

Read each group of nouns and decide what topic the nouns tell about. Write the topic in the chart. Then choose a topic and write a story about it. Use the nouns in your story.

Nouns				Торіс
I. rectangle	cube	pyramid	cone	
2. country	rock	classical	rap	
3. sleet	hail	drizzle	humidity	
4. ratings	cable	channel	commercial	
5. sombrero	beret	сар	bowler	
	'	1	1	

Reread your story. Circle all the common nouns. Underline the proper nouns.

g Resources
~~~
<b>Teachir</b>
٠
Scholastic
_
Beech
▭
War
Lind
_
(D)
(i)
© <del>-</del> 9
Grades 6-8 ©
uilders: G
5
uilders: G
uilders: G
uilders: G
kill Builders: G
kill Builders: G
kill Builders: G
kill Builders: G

### Verbs at Work

A verb is a word that shows what someone or something does or is.

Underline the six verbs in this poem.

A red fox pauses.

It listens,

sniffs, and surveys the terrain.

Then a red blur springs toward its unsuspecting quarry.

Dinner is near.

Write your own verb poem on the lines below. Follow the form used in the model.



Underline the verbs you used. Circle the nouns.

### What's the Use?

Some words sound alike but have different spellings and meanings. You can identify a verb by how it is used.

Look at the words in parentheses. Write the verb that completes each sentence.

l. James	_ breakfast very	quickly.	(eight, ate)
----------	------------------	----------	--------------

- 2. He didn't even bother to _____ the fruit for his cereal. (pare, pear)
- 3. He didn't _____ the weather forecast on the radio either. (here, hear)
- 4. James planned to _____ his friend Brandon at the corner at nine. (meat, meet)
- 5. Then they would _____ their options for the day. (weigh, way)
- 6. Would Brandon ______ a new computer today? (buy, by)
- 7. He had _____ some money in a story contest. (one, won)
- 8. James _____ that Brandon really needed a computer. (knew, new)
- **9.** By the time the boys reached the corner, it had begun to ______ very hard. (rain, rein)
- 10. Powerful winds _____ people's umbrellas inside out. (blue, blew)
- 11. James and Brandon _____ their jackets over their heads. (through, threw)
- 12. "Maybe we'll have to _____ our plans," said Brandon as they ran home. (alter, altar)



Underline the subject(s) in each sentence.

Name Date

### All Present

### Present tense verbs tell about action taking place now.

Sandra <u>irons</u> the costumes Sandra is ironing the costumes. I <u>am watching</u> her. They <u>are waiting</u>.

Underline the verb or verbs in each sentence. Rewrite the sentence using the same verb or verbs in another present tense form.



- 1. The performers dash around backstage.
- 2. The director is consulting with musicians.
- 3. I am applying my makeup.
- 4. Nina rehearses her lines over and over.
- 5. She is making me nervous.
- 6. The stagehands move the heavy sets into place.
- 7. In the front of the theater, people take their seats.
- 8. The lights are dimming as the orchestra is striking up the overture.
- 9. Slowly, the curtain rises, and the actress speaks.
- 10. The play begins, and I hurry to make my entrance.

Write two sentences of your own in the present tense.

# It's in the Past

### Past tense verbs show action that happened in the past.

Use the spelling code to write the past tense of each verb

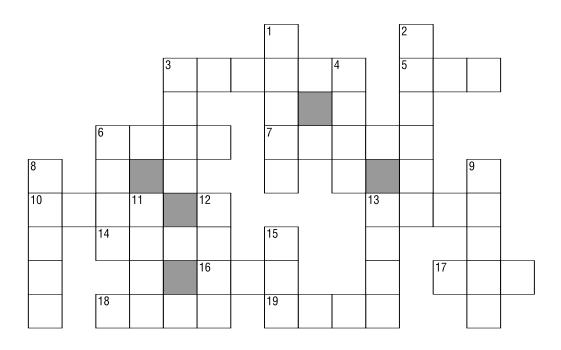
Drop the e and add -ed.  raise raised  Change the y to i and add -ed. hurry hurried	
Add -ed. help helped	
6. force	
7. hug	
<b>8.</b> perch	
9. flog	
<b>l0.</b> peel	
ıle.	

Proofread the sentences you wrote.

# Past Tense Puzzle

### Some verbs have irregular past tense forms.

Complete the puzzle. Write the past tense of each verb for the Across clues. Write the present tense of each verb for the Down clues.



Across	Down
$oldsymbol{3.}$ shrink	<b>l.</b> caught
$oldsymbol{5}$ . run	$oldsymbol{2}$ . froze
<b>6.</b> say	3. swam
7. choose	<b>4.</b> knew
10. lend	$\pmb{6}$ . sang
<b>13.</b> send	8. slept
<b>14.</b> give	$oldsymbol{9}$ . stole
<b>16.</b> eat	<b>ll.</b> took
<b>17.</b> see	<b>12.</b> led
<b>18.</b> hold	13. spun
19. tear (past participle)	<b>15.</b> got

Write sentences using three of the past tense verb forms.


### The Haves Have It

Have, has, and had can be used alone or as helping verbs.

Present Tense	Past Tense	Present Perfect Tense	Past Perfect Tense
I <u>have</u> a sandwich.	I <u>had</u> a sandwich.	I <u>have gobbled</u> a sandwich.	I <u>had gobbled</u> a sandwich.
She <u>has</u> a sandwich.	He <u>had</u> a sandwich.	She <u>has gobbled</u> a sandwich.	He <u>had gobbled</u> a sandwich.

Copy the game board on a sheet of paper. Leave enough room in each square to write a sentence. Match each sentence below with the description on the game board. Write the sentence in the correct box.

- **l.** I have very little time for lunch.
- 2. You have the same schedule.
- 3. We have rushed through lunch too many times.
- 4. She had a better lunch hour in her old school.
- 5. I had visited Beth there years ago.
- 6. Now she has lunch between gym and chemistry.
- 7. This schedule has allowed little time for lunch.
- 8. Students have protested several times.
- 9. They had hoped for a change before now.



	Game Board	
<b>A.</b> Present tense verb used with <i>you</i>	<b>B.</b> Present tense verb used with she	C. Present tense helping verb used with protest
<b>D.</b> Past tense verb used with she	<b>E.</b> Present perfect helping verb used with <i>allow</i>	<b>F.</b> Past perfect tense verb used with <i>hope</i>
<b>G.</b> Present perfect helping verb used with <i>rush</i>	H. Past perfect tense verb used with visit	I. Present tense verb used with I

Use have, has, and had in sentences of your own.

Valuable Links

Some verbs do not show action. Instead, they link or connect the subject of a sentence to an adjective or noun in the predicate.

Used alone, the verb to be is a linking, or intransitive, verb. Forms of to be include am, is, are, was, and were.

Play the linking game by joining the subjects below with linking verbs and predicate words.



Subject	Linking Verb	Predicate Words
I. This meteorologist	am	on the air every morning.
2.	is	a real skill.
3. Accurate predictions	are	a problem for farmers.
4. Sudden storms	was	a big fan of hers.
<b>5.</b> Sunny skies	were	unhappy at the lack of
<b>6.</b> Last summer's drought		water.
7. Then many gardeners		dangerous to people.
8. Interpreting the data		always welcome.
		a challenge for forecasters.

l			
3			
·· 8			

The verb to be can also be used as a helping verb: am thinking, is going, were waiting. Write three sentences using a form of be as a helping verb.

Verbs can be active or passive.  Active: Robin painted the old table. [The subject Robin performs the action Passive: The old table was painted by Robin. [The subject table receives the action.] Circle the verbs in the story below. Then rewrite the story using active verbs.  A New Room  Robin was shocked at the condition of the room in the old house. The walls were covered with dingy wallpaper, and the ceiling was marked by big cracks. The floors were scarred with paint stains, and the corners were laced with cobwebs. The windows were caked with dirt. When the closet was opened by Robin, the room was filled with a musty odor.  A clean-up campaign was planned by the family. Mops, brooms, detergent, and water were collected by Robin. Paints and brushes were purchased by her father. Curtains were made by Mrs. Hurst.		Action Story
Robin was shocked at the condition of the room in the old house. The walls were covered with dingy wallpaper, and the ceiling was marked by big cracks. The floors were scarred with paint stains, and the corners were laced with cobwebs. The windows were caked with dirt. When the closet was opened by Robin, the room was filled with a musty odor.  A clean-up campaign was planned by the family. Mops, brooms, detergent, and water were collected by Robin. Paints and brushes were purchased by her	I	Active: Robin painted the old table. [The subject Robin performs the action Passive: The old table was painted by Robin. [The subject table receives the action.]
were covered with dingy wallpaper, and the ceiling was marked by big cracks. The floors were scarred with paint stains, and the corners were laced with cobwebs. The windows were caked with dirt. When the closet was opened by Robin, the room was filled with a musty odor.  A clean-up campaign was planned by the family. Mops, brooms, detergent, and water were collected by Robin. Paints and brushes were purchased by her		A New Room
		were covered with dingy wallpaper, and the ceiling was marked by big cracks. The floors were scarred with paint stains, and the corners were laced with cobwebs. The windows were caked with dirt. When the closet was opened by Robin, the room was filled with a musty odor.  A clean-up campaign was planned by the family. Mops, brooms, detergent, and water were collected by Robin. Paints and brushes were purchased by her
	-	
	-	
	_	
	-	

Underline the subject in each sentence you rewrote.

Name

Great Grammar Skill Builders: Grades 6-8 © Linda Ward Beech, Scholastic Teaching Resources

Name______ Date _____

### For the Future

Future tense verbs tell about action that has not happened yet. Use will with a verb to show the future tense.


Complete this variety show poster. Add verbs in the future tense to show what everyone will do. Use a different verb for each performer.

Will do. Use	a different verb for each performer.
	Dazzling Variety Show!
$\circ$	The Coolettes top songs and Dr. Fountain from them on his guitar.
,	Gene Simpson incredible magic tricks.
(°)	Penny and Lola Roth poetry.
2	Chiyo Say traditional dances and their origins.
٥	The Drama Club with the best of Broadway.
(	Kareem Jones hilarious jokes.
	C. M. Rees an original composition on the piano.
0	Miss Flack as mistress of ceremonies.
0	
0	The same of the sa
	POEM SOLET STATE OF THE PROPERTY OF THE PROPER
0	

Add two more acts to the poster.

### Crossverbs

Underline the verb in each sentence. Then think of a synonym for the verb that fits in the across part of the puzzle. Write an antonym for the same verb in the down part of the puzzle.



Use each antonym in a sentence.

	v.
	PS.
	7
	تِ
	-
	Ξ
	C
	cé.
	Kesonre
	ب
6	$\sim$
	_
	eaching
	O.
	_
٠	_
	=
-	
	-
	$\alpha$
	a:
	.~
E	_
	_
-	=
	- 0
	0
	$\alpha$
-	_
	Scholastic
	=
,	$\subseteq$
	0
	=
ζ	◜
•	-
	C.
-	,
	_
	Seec
	4
	Ψ
6	Υ
	_
-	c
	ੜ
	٠,
4 4 4	>
- 5	>
,	
	_
	"
-	$\overline{}$
	⊏
	Ξ
	Ę
	inda
	9
(	9
	9
(	9
(	9
(	() () ()
0	() () ()
(	() () ()
0	() () ()
0 0 0	() () ()
0 0 0	() () ()
0	Suilders: (Frades 6-8 ©
0000	Suilders: (Frades 6-8 ©
0000	Suilders: (Frades 6-8 ©
0 0 0	Suilders: (Frades 6-8 ©
000	Suilders: (Frades 6-8 ©
0000	Suilders: (Frades 6-8 ©
0000	Suilders: (Frades 6-8 ©
0000	Skill Smilders: (,rades 6-8 ©
0000	Skill Smilders: (,rades 6-8 ©
0000	Skill Smilders: (,rades 6-8 ©
0000	Skill Smilders: (,rades 6-8 ©
0000	Skill Smilders: (,rades 6-8 ©
0000	Skill Smilders: (,rades 6-8 ©
0000	Skill Smilders: (,rades 6-8 ©
0000	Skill Smilders: (,rades 6-8 ©
0000	Skill Smilders: (,rades 6-8 ©
0000	Skill Smilders: (,rades 6-8 ©
0000	Skill Smilders: (,rades 6-8 ©
	Skill Smilders: (,rades 6-8 ©
0000	Skill Smilders: (,rades 6-8 ©
	Skill Smilders: ( rades 6-8 ©
	Suilders: (Frades 6-8 ©

Name

### Adjective Fun Puns

An adjective is a word that modifies a noun or pronoun. Adjectives tell what kind, which one, or how many.

Play this game. Read each clue. Think of a one-syllable adjective that rhymes with the noun. The adjective and noun phrase must have nearly the same meaning as the clue. The first one is done for you.

Clues	Adjectives	Nouns	
l. praised rescue	rave	save	
2. reddish chain		link	
3. half dozen twigs		sticks	
4. unopened paste		glue î	
5. summer song		tune $\hat{\alpha}$	١
6. large excavation		dig	
7. sad pal		chum	
8. tidy road		street 7:0:0	
9. noisy audience		crowd	
10. amusing rabbit		bunny	
ll. wet winner		champ	
12. equal portion		share	
Use five of the phrases in s			
1.0			
16			_

Think of your own adjective-noun rhymes.

Name_____ Date____

# More About Modifying

An adjective is a word that modifies a noun or pronoun.

Write the noun or pronoun that each underlined adjective modifies.

On a <u>blistering</u> day in <u>late</u> August, Gabby decided to teach her <u>youngest</u> nephew how to ride his <u>new</u> bicycle. It was <u>blue</u> and <u>silver</u>, and Brian was very <u>proud</u> of it. Unfortunately, he had broken his <u>right</u> arm in the <u>early</u> part of the summer and so had been restricted to <u>more moderate</u> activities. Now the <u>cumbersome</u> cast was off, however, and Gabby was <u>eager</u> to help Brian. Imagine her surprise, then, when



Brian climbed onto the handsome bike and made several loops around the yard.

"What do you think?" he asked his astonished aunt. "I'm good, aren't !?"

"When did you learn to ride?" asked a puzzled Gabby.

"In June," came the <u>unexpected</u> answer. "On Bobby's <u>old</u> bike. That's how I broke my <u>silly</u> arm. Don't tell Mom and Dad though. They think I fell out of a tree!"

l	_ 11
2	
3	
4	
5	
6	
7	
8	_ 18
9	
10.	

Write three adjectives to describe the tone of the story on this page.

4. faith

Name _____ Date _____

### Able Adjectives

When you add the suffixes -able, -ful, -less, or -ous to words, they form adjectives.

-able = that can be; giving; inclined to; deserving to be; liable to be

-ful = full of; showing; having a tendency to

-less = without; that has no; that does not; that cannot be

-ous = full of; having to do with; having much; many

Add a suffix to each word to form an adjective. Write the new word. You may use a dictionary. For some words, you can use more than one suffix.

I. enjoy	 6. sense	
. ,	_	
n	7 .	

9. thunder

Use five of the adjectives you formed in declarative sentences.

II.	
10	
12.	

Use five of the adjectives you formed in interrogative sentences.

16.			

20. _____

In the sentences you wrote, underline the noun or pronoun that each adjective modifies.

Name Date


# Catalog Comparisons

Adjectives have positive, comparative, and superlative forms.


To compare two things, use the comparative form. Add -er or more.

To compare three or more things, use the superlative form. Add -est or most.

Read the catalog page. Underline the comparative adjectives once and the superlative adjectives twice. Add your own comparative or superlative adjectives to the last three items.



Choicest chinos
Color: stone \$36.00



**Shoes for young hikers** Color: brown \$48.00



Warmest winter jacket Color: green \$149.00




Women's better shirts Color: white \$34.00



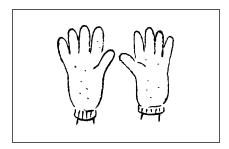
Softest wool jackets Color: navy \$99.00



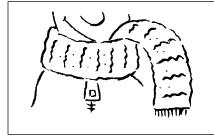
Running pants for the coldest days
Color: black \$45.00



sweater



gloves



scarf

Color: ivory \$42.00

Color: red \$16.00

Color: yellow \$20.00


Circle all the positive adjectives on the catalog page.

Name

Date

# Parts of Speech Poem

Read the directions for writing a poem called a cinquain. Then write your own poem.



- The first line is one noun that names the subject.
- The second line has two adjectives that describe the subject.
- The third line has three verbs that tell what the subject does.
- The fourth line has four words—adjectives and nouns—that describe feelings about the subject.
- The fifth line is a noun that means the same as the subject.

- → Crow.
- → Black, shiny.
- → Squawks, devours, preens.
- → Large, uneasy, raucous presence.
- → Scavenger.

Share your poem with the class.

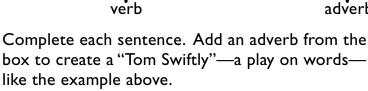
**32** 

# Tom Swiftly

An adverb is a word that modifies a verb by telling where, when, or how an action happens.

"Let's <u>race</u> to the corner," said Tom <u>swiftly</u>.

†
verb
adverb





Adverbs					
pointlessly	sheepishly	absently	sourly		
expressly	sternly	callously	patiently		
fruitlessly	blankly	endlessly	warmly		

- 1. "My feet hurt," said Tom ______.
- 2. "I stayed home from school," said Tom
- 3. "I'm waiting for the doctor," said Tom ______.
- 4. "Please fill in the spaces on the form," said Tom
- 5. "I'll never finish this book," said Tom ______.
- 6. "They only grow vegetables here," said Tom ______.
- 7. "This lamb followed me to school," said Tom ______.
- 8. "I'll ride on the fast train," said Tom ______.
- 9. "Move to the back of the boat," said Tom ______.
- 10. "Add sugar to this lemonade," said Tom ______.
- II. "The temperature rose today," said Tom ______.
- 12. "I broke my pencil tip," said Tom ______.

Make up your own Tom Swiftly sentences.

# When, Where, and How?

Complete the sentence steps. Add a verb and an adverb to build each sentence. Add other words if you wish.

### **Example:**

The zebra (where)

The zebra

The zebra galloped.

The zebra galloped here.



Some Adverbs That Tell Where and When					
here today	there later	now often	then outside	tomorrow around	
1. Twins (when)		<b>5.</b> Unc	les (where)		
2.My cousin (how	)	6.Som	e families (when)		
3. Most pets (whe	re)	<b>7.</b> Her	aunt (how)		
		0			
4. The visitor (wh	en)	8. You	r brothers (where	2)	

Add adjectives to describe your sentence subjects.

Name	Date	

# Comparing With Adverbs

Adverbs have three forms to show comparison.

Add -er or more to a positive adverb to form the comparative form.

Add -est or most to form the superlative form.

Complete the chart.

Positive	Comparative	Superlative
I. fast		
2. seriously		
3.		most carefully
4.	sooner	
5.	more reasonably	
6. late		
7.		lowest
8.	more deeply	
9. gracefully		
10.		most quickly

Proofread and rewrite these sentences using the correct adverb forms.

- II. Olivia leaves the house early than I do.
- 12. Of all the campers Yoshi washes her hair more frequently.
- 13. Nick listens to this program most often than that one.
- 14. Axel more confidently challenged him to a race.

Write two sentences. In one sentence use the comparative form of an adverb. In the other sentence use the superlative form.

Name ______ Date _____

## Practice With Pronouns

A pronoun is a word that takes the place of a noun.

Choose the correct pronoun to complete each sentence. Then use the circled letters to answer the riddle.

	Riddle: Why don't rabbits use combs?
(them, they)	1. Fran sent an invitation.
(she, her)	2 mailed it yesterday.
(me, I)	3. Fran asked to the party last week.
(you, me)	4. Where will be that night?
(we, us)	5. Abby can't be with either.
(she, her)	6 is going away that weekend.
(they, them)	7. Abby has friends in Englewood and visits often.
(he, him)	8. Rick is coming and bringing Sally with
(she, her)	9. Rick met at the soccer game.
(him, he)	10 is also bringing Sally's friend Claire.
(her, she)	11. Rick wants to introduce to Seth.
(me, you)	12. Have met Claire?
(she, her)	13 is captain of a great soccer team.
(they, them)	14 are unbeaten this year.
(I, me)	15. Rick told all about the last game.
(we, us)	16. Sally and Claire will tell more at the party.
Answer:	2 3 4 5 6 7 8 9 10 b 11 12 13 14 15 16

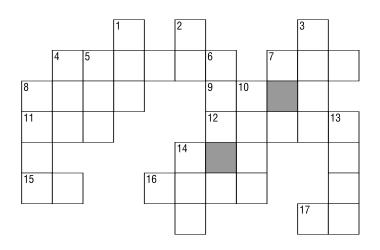
Write three sentences of your own. Use a different pronoun in each sentence.

## Pronoun Puzzle

A subject pronoun is used as a subject of a sentence and must agree with the verb. An object pronoun is used after a verb or preposition.

Use the clues below to help you complete the puzzle.

Si	ıbject Proı	nouns
l	you	he, she, it
we	you	they
0	bject Pror	ouns
me	you	him, her, it
us	you	them



#### Across

- **4.** present tense form of share that agrees with he
- 7. object pronoun that replaces boy
- 8. subject pronoun that replaces <u>Fred and Tonya</u>
- object or subject pronoun that replaces the car
- II. object pronoun that replaces Betty
- 12. past tense form of tote that agrees with I
- 15. object pronoun that replaces !
- 16. present tense form of <u>look</u> that agrees with <u>we</u>
- 17. object pronoun that replaces you and I

#### Down

- 1. present tense form of say that agrees with you
- 2. subject pronoun that replaces you and I
- **3.** present tense form of <u>like</u> that agrees with you
- 4. subject pronoun that replaces Delia
- 5. same as II across
- 6. present tense form of sit that agrees with they
- 8. object pronoun for they
- 10. past tense form of <u>take</u> that agrees with <u>I</u>
- 13. present tense form of <u>do</u> that agrees with <u>he</u>, she, and it
- **14.** subject and object pronoun that names yourself

Write a sentence using a subject pronoun and another sentence using an object pronoun.

Name Date

## Yours and Mine

A possessive pronoun takes the place of a possessive noun.

Janet's backpack → her backpack

	Possessive Pronouns	
my, our	your	his, her, its, their

Study the model. Change one letter in each column to form a new word. The last word is a possessive pronoun. Use the possessive pronoun in a sentence.

Example:

t	†	Ъ	h
a	i	i	i
р	р	р	s

1.

y		h
u		е
m		r

3.	f		o
	a		u
	t		r

2.	b		m	
	у		у	

4

ł.	s		у
	р		0
	a		u
	r		r

Use each of these possessive pronouns—his, their, its—in a sentence.

Date

# Practice With Prepositions

A preposition is a word used with a noun or pronoun to form a prepositional phrase.

A prepositional phrase is a group of words that begins with a preposition and ends with a noun or pronoun. A prepositional phrase often tells where something is, when something happens, or what something is like.

The student with the red hair sat at the last table during the meeting.

Add two prepositional phrases to each sentence to tell where, when, or what something is like.

		Some Pre	positions		
about	before	except	near	through	with
above	behind	for	from	to	up
across	below	in	of	under	at
after	beside	out	off	over	around

1. The dog awok	e.
-----------------	----

2	The	sleepy	animal	stretched
	1110	31CCP)	aiiiiiai	3010001100

- 3. The cat waited.
- 4. Sam watched them.
- **5.** The moon shone.
- 6. Something rattled.
- 7. Both pets jumped.
- 8. Sara entered.

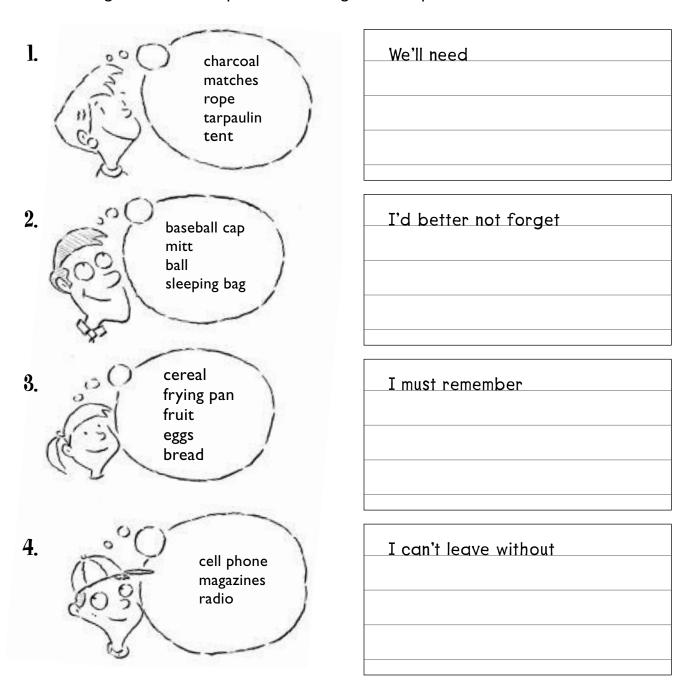
Draw one line under the prepositional phrases that tell when, two lines under those that tell where, and circle those that tell what something is like.

Name Date

# Lengthy Lists

A comma is a punctuation mark that shows a reader where to pause. A comma helps separate words and ideas. When you write a list of three or more items, use a comma before the word and.

The Jacksons are going camping. Each member of the family has a different idea about what to bring. Tell what each person will bring. Use complete sentences.



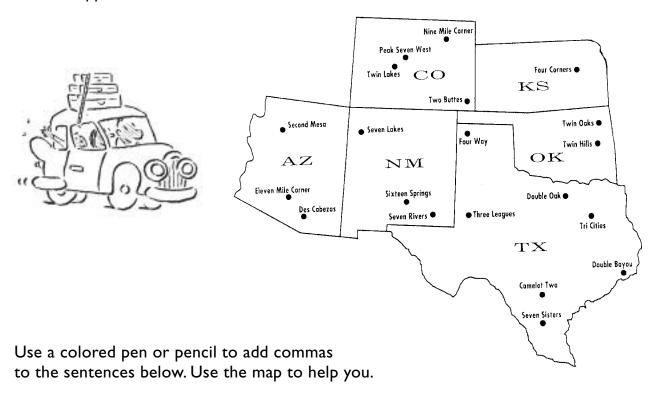
On another sheet of paper, write a story about the Jacksons' camping trip.

Name ______ Date _____

### Cities That Count

Use a comma to separate the names of a city and a state. If a city and a state appear in the middle of a sentence, use a comma after the state.

We drove all the way from Seven Springs, Mississippi. We drove from Seven Springs, Mississippi, to Three Oaks, Louisiana.



- 1. How far is it from Eleven Mile Corner Arizona to Seven Rivers New Mexico?
- 2. Twin Oaks Oklahoma is near Twin Hills in the same state.
- 3. Four Corners Kansas is not in a corner of the state!
- 4. We wanted to visit Double Bayou Texas but we had a flat tire in Double Oak.
- 5. Is Peak Seven West Colorado a good destination?

Write three sentences of your own. Include at least one city and state in each sentence.

6.	
7.	
8	

Write a sentence about the city and state in which you live.

Name

# Colorful Capitals

#### Capitalize the first, last, and other important words in a book title.

Underline titles you write by hand; use italics on a computer.

Circle of Gold

Circle of Gold



Write the titles below correctly.		
${f l.}$ the children of green knowe		
$oldsymbol{2}_{oldsymbol{\cdot}}$ island of the blue dolphins		
$oldsymbol{3}_{oldsymbol{\cdot}}$ where the red fern grows		
$oldsymbol{4.}$ when hitler stole pink rabbit		
$oldsymbol{5}$ . james and the giant peach		
Rewrite these sentences correctly. Be sure to correct all the errors.		
6. I. m. montgomery is the author of anne of green gables		

- 7. did you know anna sewall wrote black beauty
- 8. white fang by jack london is a popular book
- 9. when did scott o'dell write the black pearl
- 10. i read a book called blue willow by doris gates

Write a list of your favorite book titles and authors.

Name	Date	
1 Marrie	Date	

## Quotable Puns

Use quotation marks to show the exact words of a speaker.

Use a comma to separate the speaker's words from the rest of the sentence.

Use a capital letter to begin the first word of a quotation.

The onion said sadly, "I always make people cry." "It's time to get up," said the sun brightly.

Rewrite each sentence correctly. Use capital letters, commas, and quotation marks.

- l. the watchman asked have you seen a clock lately.
- ____

3. the knife said sharply please cut it out.

2. i can barely hear you said the bald eagle.

- 4. we need tomatoes said the lettuce crisply
- ${f 5.}$  it's chilly in here called the ice cube coldly
- 6. this tastes sour mentioned the sugar sweetly.
- 7. the caped man said bitingly my name is count dracula
- 8. you can wind me up said the top mechanically
- 9. the student said simply this test is too simple
- 10. the salesman stated archly your feet are rather flat

Proofread your sentences.

Name

Date

## **Contraction Action**

A contraction is formed when two words are put together. Use an apostrophe to show where letters are left out in a contraction.

Rewrite each penny fortune so the underlined words are a contraction.



l.	Here is your fortune.
2.	<u>It is</u> very good news.
3.	This month <u>you will</u> meet many new friends.
4.	They will bring you much pleasure.
<b>5</b> .	You <u>do not</u> have to worry about money either.
6.	There are not any obstacles in the way to your happiness.
7.	This <u>does not</u> mean that you <u>should not</u> be careful.
8.	You <u>cannot</u> take unnecessary chances.
9.	Lady Luck <u>will not</u> look kindly on foolish behavior.
10.	She will desert you if she is annoyed.

Write two fortunes of your own. Use a contraction in each fortune.

Name ______ Date _____

## The ABC's of Possessives

To make a singular noun possessive, add an apostrophe and s. To make a plural noun possessive, add an apostrophe.

Singular	Plural
The waiter's tray is heavy.	The waiters' trays are heavy.

Write a possessive noun on each line for each letter of the alphabet. Include singular and plural nouns. The first one is done for you.

l. Alice's	art	14	nose
2	ball	15	otter
3	candy	16	pear
4	dive	17	quilt
5	eggs	18	rocket
6	face	19	shoes
7	garage	20	tree
8	hat	21	umbrella
9	ice cream	22	vest
10	jacket	23	watch
11	kite	24	xylophone
12	lemon	25	yarn
13	mother	26	zoo
Vrite three sentences using	possessive nou		
27.	r		

**28**. _____

29. _____

Circle each plural possessive noun you wrote.

Name _.	Date	

## Words Wanted

Complete the story. Add the kind of word specified in parentheses under each blank.

Yesterday, my	a	nd I went to the	in
(plu	ral noun)		(singular noun)
	We had a		day. The first thing we
(proper noun)		(adjective)	,
did was visit	sho	op	was very glad to
(possess	sive noun)	(subject prono	un)
see us and greeted			From there, we
_	(object pronoun)	(adverb)	
went to			CDs. We got some
(noun)		(past tense verb)	
	_ sounds! I got o	ne called	•
(adjective)	_	(prop	per noun)
	_ the Lunch Wago	on, we	sandwiches and
(preposition)		(past tense	e verb)
	cocoa. After th	hat, I felt	<u>!</u>
(past tense verb)			jective)
In the	. we went	to see a movie called	1
(singular noun			(proper noun)
lt	about a		leopard and
(present tense verb)		(adjective)	
	life as a net lt e	nded verv	and I
(possessive pronoun)		•	adverb)
	like that Tomor	row we'll go to see	
(contraction with not)	_ ince that. Tomor	10W We II go to see	
a	movie.		
(comparative adjective)			

Write a title for the story.

#### ANSWERS

- page 5: 1.Thin ice 2.The milkshake 3.The all star game 4.Writer's block 5.Tulips 6.The forecast 7.A coffee break 8.A crossroads
- page 6: Sentences 1, 3, 5, 7, 8 are incomplete.
- page 7: Students' sentences will vary but should include a variety of kinds of sentences.
- page 8: Possible answers: I.The black horse and the white horse 2.A tall clown and a short clown
  3.A man and a woman 4.A tiger and a lion
  5.The animals and people 6.The clowns and elephant 7.The horses and cats 8.The trainers and animals
- page 9: Students' compound predicates will vary.
- page 10: Possible answers: I. Viking warriors carried their own wooden bowls for food, and they packed unbreakable wooden cups as well. 2. During the American Revolution, soldiers had rations of bread, meat, and cheese, but they sometimes stole vegetables from farmers' gardens. 3. Native Americans took war paint, bows, and arrows into battle, and they also carried along sacred herbs. 4. Civil war soldiers bought items like sewing kits from provisioners, but they often found it hard to obtain food. 5. Was Armistice Day declared to celebrate the end of World War I, or was it designated at the end of World War II? 6. British soldiers who fought in the D-Day invasion had French guidebooks, and they were given French money.
- page 11: People—crew, captain, navigator, pilot; Things—cruiser, freighter, liner, carrier; Places—pier, dock, marina, wharf; students' sentences will vary.
- page 12: 1. Gulf of Mexico, Hudson Bay 2. Mars
  3. Miss Bailey, Greenwood School 4. Channel 2
  5. August, Thanksgiving 6. Argentina, London
  7. Delta Airlines, Newark Airport 8. Gary Paulsen, Katherine Paterson 9. Doctor Hansen
- page 13: 1. beard 2. czar 3. technology 4. carpenter5. disguise 6. ideas 7. license 8. tax 9. Men 10. robes11. clothes 12. monarch
- page 14: 1. scarves 2. cats 3. feet 4. cherries 5. boxes6. knives 7. grasses 8. lunches 9. stones 10. geese.Riddle answer: astronauts
- page 15: 1. extinction 2. sadness 3. enjoyment
  4. construction 5. inspection 6. baldness
  7. employment 8. goodness 9. wildness
  10. treatment; students' sentences will vary.

- page 16: 1. book 2. sun 3. head 4. rain 5. sea 6. hair 7. road 8. snow 9. tea 10. air
- page 17: 1. shapes 2. music 3. weather conditions4. television 5. head gear
- page 18: pauses, listens, sniffs, surveys, springs, is
- page 19: 1. ate 2. pare 3. hear 4. meet 5. weigh 6. buy 7. won 8. knew 9. rain 10. blew 11. threw 12. alter
- page 20: 1. dash, are dashing 2. is consulting, consults
  3. am applying, apply 4. rehearses, is rehearsing 5. is making, makes 6. move, are moving 7. take, are taking 8. are dimming, dim; is striking, strikes
  9. rises, is rising; speaks, is speaking 10. begins, is beginning; hurry, am hurrying
- page 21: 1. copied 2. demanded 3. tripped 4. worried5. celebrated 6. forced 7. hugged 8. perched9. flogged 10. peeled
- page 22: Across: 3. shrank 5. ran 6. said 7. chose
  10. lent 13. sent 14. gave 16. ate 17. saw 18. held
  19. torn; Down: 1. catch 2. freeze 3. swim 4. know
  6. sing 8. sleep 9. steal 11. take 12. lead 13. spin
  15. get
- page 23: I. I 2. A 3. G 4. D 5. H 6. B 7. E 8. C 9. F
- page 24: Possible answers: I. This meteorologist is on the air every morning. 2. I am a big fan of hers.
  3. Accurate predictions are a challenge for forecasters. 4. Sudden storms are dangerous to people 5. Sunny skies are always welcome. 6. Last summer's drought was a problem for farmers.
  7. Then many gardeners were unhappy at the lack of water. 8. Interpreting the data is a real skill.
- page 25: The condition of the room in the old house shocked Robin. Dingy wallpaper covered the walls, and big cracks marked the ceiling. Paint stains scarred the floors, and cobwebs laced the corners. Dirt caked the windows. When Robin opened the closet, a musty odor filled the room. The family planned a clean-up campaign. Robin collected mops, broom, detergent, and water. Her father purchased paints and brushes. Mrs. Hurst made curtains.
- page 26: Students' verbs will vary.
- page 27: I. makes/creates; destroys 2. shouted/yelled; whispered 3. worked/labored; played
  4. discovered/found; lost 5. remembered/recalled; forgot 6. inquired/asked; answered 7. gave/donated; received 8. signed/wrote; erased 9. laughed/giggled; cried 10. shows/exhibits; hides

#### ANSWERS

- page 28: 2. pink 3. six 4. new 5. June 6. big 7. glum8. neat 9. loud 10. funny 11. damp 12. fair
- page 29: I. day 2. August 3. nephew 4. bicycle 5. lt (bicycle) 6. lt (bicycle) 7. Brian 8. arm 9. part 10. activities 11. cast 12. Gabby 13. bike 14. loops 15. aunt 16. l('m) (Brian) 17. Gabby 18. answer 19. bike 20. arm
- page 30: 1. enjoyable 2. ceaseless 3. skillful
  4. faithless, faithful 5. humorous, humorless
  6. senseless 7. zealous 8. breakable 9. thunderous
  10. faultless; students' sentences will vary.
- page 31: comparative: younger, better; superlative: choicest, Warmest, Softest, coldest; students' responses will vary.
- page 32: Students' poems will vary.
- page 33: I. callously 2. absently 3. patiently 4. blankly5. endlessly 6. fruitlessly 7. sheepishly 8. expressly9. sternly 10. sourly 11. warmly 12. pointlessly
- page 34: Students' sentences will vary.
- page 35: I. faster, fastest 2. more seriously, most seriously 3. carefully, more carefully 4. soon, soonest 5. reasonably, most reasonably 6. later, latest 7. low, lower 8. deeply, most deeply 9. more gracefully, most gracefully 10. quickly, more quickly 11. Olivia leaves the house earlier than 1 do. 12. Of all the campers Yoshi washes her hair most frequently. 13. Nick listens to this program more often than that one. 14. Axel confidently challenged him to a race.
- page 36: I. them 2. She 3. me 4. you 5. us 6. She7. them 8. him 9. her 10. He 11. her 12. you 13. She14. They 15. me 16. us; riddle answer: They use hare brushes.
- page 37: Across: 4. shares 7. him 8. they 9. it 11. her12. toted 15. me 16. look 17. us Down: 1. say 2. we3. like 4. she 5. her 6. sit 8. them 10. took 13. does14. you
- page 38: Answers may vary. Possible answers are given. I. hum, hem 2. be, me 3. far, oar 4. spur, sour
- page 39: Sentences will vary.
- page 40: 1. We'll need charcoal, matches, rope, tarpaulin, and a tent. 2. I'd better not forget a baseball cap, mitt, ball, and sleeping bag. 3. I must remember cereal, a frying pan, fruit, eggs, and bread. 4. I can't leave without my cell phone, magazines, and radio.

- page 41: 1. How far is it from Eleven Mile Corner, Arizona, to Seven Rivers, New Mexico? 2. Twin Oaks, Oklahoma, is near Twin Hills in the same state. 3. Four Corners, Kansas, is not in a corner of the state! 4. We wanted to visit Double Bayou, Texas, but we had a flat tire in Double Oak. 5. Is Peak Seven West, Colorado, a good destination? Students' sentences will vary.
- page 42: 1. The Children of Green Knowe 2. Island of the Blue Dolphins 3. Where the Red Fern Grows 4. When Hitler Stole Pink Rabbit 5. James and the Giant Peach 6. L.M. Montgomery is the author of Anne of Green Gables. 7. Did you know Anna Sewall wrote Black Beauty? 8. White Fang by Jack London is a popular book. 9. When did Scott O'Dell write The Black Pearl? 10. I read a book called Blue Willow by Doris Gates.
- page 43: 1. The watchman asked, "Have you seen a clock lately?" 2. "I can barely hear you," said the bald eagle. 3. The knife said sharply, "Please cut it out." 4. "We need tomatoes," said the lettuce crisply. 5. "It's chilly in here," called the ice cube coldly. 6. "This tastes sour," mentioned the sugar sweetly. 7. The caped man said bitingly, "My name is Count Dracula." 8. "You can wind me up," said the top mechanically. 9. The student said simply, "This test is too difficult." 10. The salesman stated archly, "Your feet are rather flat."
- page 44: 1. Here's 2. It's 3. you'll 4. They'll 5. don't6. aren't 7. doesn't, shouldn't 8. can't 9. won't10. She'll, she's
- page 45: Students' possessive nouns and sentences will vary.
- page 46: Check to see that students use the kind of word specified.